

# GOVERNOR'S EXECUTIVE BUDGET

FISCAL YEAR 2011-2012



# State of Louisiana

Bobby Jindal Governor

Paul W. Rainwater Commissioner of Administration

# TABLE OF CONTENTS

Governor's Message	vii
Foreword	ix
Acknowledgments	xi
Comparative Statement	1
Economic Outlook	3
LOUISIANA ECONOMIC FORECAST SUMMARY BY FISCAL YEAR END JUNE 30 Louisiana Employment and Wages U.S. Real Gross Domestic Product Revenue Summary - Fiscal Year 2009-2010 Revenue Summary - Fiscal Year 2010-2011 Revenue Summary - Fiscal Year 2011-2012	5 7 8 9
Revenue Loss Summary	11
Statewide Discretionary and Non-Discretionary Expenditures	15
Discretionary and Non-Discretionary Funding by Department	18
FY11 Recommendation by Agency and Means of Financing	19
Comparison of Existing Operating Budget to Recommended - Summary by MOF	25
Comparison of Existing Operating Budget to Recommended	27
Position Analysis	31
Comparison of Existing Operating Budget to Recommended by Functional Area	33
Explanation of Functional Area FY 2010-2011 EOB State General Fund Expenditures by Functional Area	
FY 2011-2012 Recommended State General Fund Expenditures by Functional Area	
FY 2010-2011 EOB State Funded Expenditures by Functional Area	
FY 2011-2012 Recommended State Funded Expenditures by Functional Area	
FY 2010-2011 EOB Federal Funded Expenditures by Functional Area	
FY 2011-2012 Recommended Federal Funded Expenditures by Functional Area	36
FY 2010-2011 EOB Total Expenditures by Functional Area	
FY 2011-2012 Recommended Total Expenditures by Functional Area	37
Historical Trends	39
Schedule 01 - Executive Department	43
01_100 — Executive Office	
01_101 — Office of Indian Affairs	44
01_102 — Office of Inspector General	
01_103 — Mental Health Advocacy Service	
01_106 — Louisiana Tax Commission	
01_107 — Division of Administration	
01_109 — Office of Coastal Protection and Restoration	50

01_111 — Office of Homeland Security & Emergency Prep	
01_112 — Department of Military Affairs 01_114 — Office on Women's Policy	
01_116 — Louisiana Public Defender Board	
01_124 — Louisiana Stadium and Exposition District	54
01_126 — Board of Tax Appeals	
01_129 — Louisiana Commission on Law Enforcement 01_133 — Office of Elderly Affairs	
01_155 — Once of Elderly Analis	
01_255 — Office of Financial Institutions	
Schedule 03 - Department of Veterans Affairs	61
03_130 — Department of Veterans Affairs	64
03_131 — Louisiana War Veterans Home	
03_132 — Northeast Louisiana War Veterans Home 03_134 — Southwest Louisiana War Veterans Home	
03_135 — Northwest Louisiana War Veterans Home	
03_136 — Southeast Louisiana War Veterans Home	
Schedule 04A - Secretary of State	67
04_139 — Secretary of State	68
Schedule 04B - Office of the Attorney General	69
04_141 — Office of the Attorney General	70
Schedule 04C - Lieutenant Governor	71
04_146 — Lieutenant Governor	72
Schedule 04D - State Treasurer	73
04_147 — State Treasurer	74
Schedule 04E - Public Service Commission	75
04_158 — Public Service Commission	76
Schedule 04F - Agriculture and Forestry	77
04_160 — Agriculture and Forestry	79
Schedule 04G - Commissioner of Insurance	81
04_165 — Commissioner of Insurance	82
Schedule 05 - Department of Economic Development	83
05_251 — Office of the Secretary 05_252 — Office of Business Development	
Schedule 06 - Department of Culture Recreation and Tourism	
-	
06_261 — Office of the Secretary	
06_262 — Office of the State Library of Louisiana 06_263 — Office of State Museum	
06_264 — Office of State Parks	

	Office of Cultural Development	
06_267 — O	Office of Tourism	92
Schedule 07 -	Department of Transportation and Development	93
07_273 — A	dministration	95
07_275 — Pi	ublic Works and Intermodal Transportation	95
	ngineering and Operations	
Schedule 08A	- Corrections Services	97
	Corrections - Administration	
	2. Paul Phelps Correctional Center	
	ouisiana State Penitentiary	
	voyelles Correctional Center	
	ouisiana Correctional Institute for Women	
	Vinn Correctional Center	
	Ilen Correctional Center	
	Dixon Correctional Institute	
	Levy Dabadie Correctional Center	
	layn Hunt Correctional Center	
	David Wade Correctional Center	
	.B. Sixty Rayburn Correctional Center	
08_415 — A	dult Probation and Parole	103
	- Public Safety Services 1	
	Office of Management and Finance	
	Office of State Police	
	Office of Motor Vehicles	
	Office of Legal Affairs	
	Office of State Fire Marshal	
	ouisiana Gaming Control Board	
	iquefied Petroleum Gas Commissionouisiana Highway Safety Commission	
	2 - Youth Services 1	
	Pffice of Juvenile Justice	
	Department of Health and Hospitals 1	
09 300 — Ie	efferson Parish Human Services Authority	126
	lorida Parishes Human Services Authority	
	apital Area Human Services District	
	Developmental Disabilities Council	
	Ietropolitan Human Services District	
	Iedical Vendor Administration	
	Iedical Vendor Payments	
	Office of the Secretary	
	outh Central Louisiana Human Services Authority	
	Office of Aging and Adult Services	
	ouisiana Emergency Response Network Board	
	Office of Public Health	
	Office of Behavioral Health	
09_340 — O	Office for Citizens w/Developmental Disabilities	130
Schedule 10 -	Department of Children and Family Services 1	31

10_360 — Office of Children and Family Services	133
Schedule 11 - Department of Natural Resources	135
<ul> <li>11_431 — Office of the Secretary</li> <li>11_432 — Office of Conservation</li> <li>11_434 — Office of Mineral Resources</li> <li>11_435 — Office of Coastal Management</li> </ul>	138 138
Schedule 12 - Department of Revenue	139
12_440 — Office of Revenue	140
Schedule 13 - Department of Environmental Quality	141
<ul> <li>13_850 — Office of the Secretary</li> <li>13_851 — Office of Environmental Compliance</li> <li>13_852 — Office of Environmental Services</li> <li>13_855 — Office of Management and Finance</li> </ul>	144 144
Schedule 14 - Louisiana Workforce Commission	145
14_474 — Workforce Support and Training	147
Schedule 16 - Department of Wildlife and Fisheries	149
<ul> <li>16_511 — Wildlife and Fisheries Management and Finance</li> <li>16_512 — Office of the Secretary</li> <li>16_513 — Office of Wildlife</li> <li>16_514 — Office of Fisheries</li> </ul>	152 152
Schedule 17 - Department of Civil Service	153
<ul> <li>17_560 — State Civil Service</li></ul>	155 156 157
Schedule 18 - Retirement Systems	159
18_586 — Teachers' Retirement System - Contributions	159
Schedule 19A - Higher Education	161
<ul> <li>19A_671 — Board of Regents</li> <li>19A_674 — LA Universities Marine Consortium</li> <li>19A_661 — Office of Student Financial Assistance</li> <li>19A_600 — LSU System</li> <li>19A_615 — Southern University System</li> <li>19A_620 — University of Louisiana System</li> <li>19A_649 — LA Community &amp; Technical Colleges System</li> </ul>	165 165 166 167 168
Schedule 19B - Special Schools and Commissions	169
19B_653 — LA Schools for the Deaf and Visually Impaired 19B_655 — Louisiana Special Education Center 19B_657 — Louisiana School for Math, Science and the Arts	171

19B_662 — Louisiana Educational TV Authority	
19B_666 — Board of Elementary & Secondary Education	
19B_673 — New Orleans Center for the Creative Arts	175
Schodula 10D Department of Education	177
Schedule 19D - Department of Education	1//
19D_678 — State Activities	177
19D_681 — Subgrantee Assistance	
19D_682 — Recovery School District	
19D_695 — Minimum Foundation Program	
19D_697 — Non-Public Educational Assistance	
19D_699 — Special School Districts	
Schedule 19E - LSU Health Care Services Division	185
19E_610 — LA Health Care Services Division	187
Schedule 20 - Other Requirements	189
20_451 — Local Housing of State Adult Offenders	190
20_452 — Local Housing of State Juvenile Offenders	
20_901 — Sales Tax Dedications	
20_903 — Parish Transportation	
20_905 — Interim Emergency Board	
20_906 — District Attorneys & Assistant District Attorney	194
20_923 — Corrections Debt Service	194
20_924 — Video Draw Poker - Local Government Aid	195
20_930 — Higher Education - Debt Service and Maintenance	
20_931 — LED Debt Service/State Commitments	
20_932 — Two Percent Fire Insurance Fund	
20_933 — Governors Conferences and Interstate Compacts	
20_939 — Prepaid Wireless Tele 911 Svc	
20_940 — Emergency Medical Services-Parishes & Municip	
20_941 — Agriculture and Forestry - Pass Through Funds	
20_945 — State Aid to Local Government Entities	
20_950 — Judgments	
20_966 — Supplemental Pay to Law Enforcement Personnel	
20_977 — DOA - Debt Service and Maintenance	
20_XXX — Funds	202
Schedule 21 - Ancillary Appropriations	203
21_790 — Donald J. Thibodaux Training Academy	204
21_796 — Central Regional Laundry	
21_800 — Office of Group Benefits	
21_804 — Office of Risk Management	
21_805 — Administrative Services	208
21_806 — Louisiana Property Assistance	
21_807 — Federal Property Assistance	210
21_808 — Office of Telecommunications Management	
21_810 — Public Safety Services Cafeteria	
21_811 — Prison Enterprises	
21_829 — Office of Aircraft Services	
21_860 — Clean Water State Revolving Fund	
21_861 — Safe Drinking Water Revolving Loan Fund	216
Schedule 22 - Non-Appropriated Requirements	217

22_917 — Severance Tax Dedication	
22_918 — Parish Royalty Fund Payments	
22_919 — Highway Fund Number Two Motor Vehicle Tax	
22_920 — Interim Emergency Fund	
22_921 — Revenue Sharing - State	
22_922 — General Obligation Debt Service	
Schedule 23 - Judicial Expense	221
23_949 — Louisiana Judiciary	221
Schedule 24 - Legislative Expense	223
24_951 — House of Representatives	
24_952 — Senate	
24_954 — Legislative Auditor	
24_955 — Legislative Fiscal Office	
24_960 — Legislative Budgetary Control Council	
24_962 — Louisiana State Law Institute	
Schedule 25 - Special Acts Expense	227
Schedule 26 - Capital Outlay	229
26_115 — Facility Planning and Control	
26_279 — DOTD-Capital Outlay/Non-State	

# **GOVERNOR'S MESSAGE**

Mr. President, Mr. Speaker, and Honorable Members of the Legislature:

I am pleased to present my budget recommendation for the fiscal year beginning July 1, 2011.

Building on past reforms, this Executive Budget proposal lays out a plan that not only reduces the size and cost of state government, but continues to transform government - promoting private sector job creation and economic growth, protecting critical services, restructuring government departments, and reforming operations to do more with less.



Across the country, state governments have had to confront the reality

that the national recession deflated revenues and rendered previous spending levels unsustainable. Some states have sought to maintain their status quo spending levels by raising taxes, while others have slashed critical services. In Louisiana, we laid the foundation for a different path, using solutions that many economists are now calling fiscal austerity, but families and businesses across our state have long considered simple common sense. These ideas include tightening our belt, prioritizing expenditures, making tough choices, and implementing strategic changes that wisely use precious taxpayer dollars to get better value from state services.

While Louisiana has not been immune to the national economic downturn, or unaffected by four hurricanes in three years and a catastrophic oil spill, our economy has demonstrated remarkable resiliency, outpacing the South and the nation as a whole in key economic indicators. Louisiana's strong economic performance has been fostered by a comprehensive pro-growth approach through policies aimed at creating a New Louisiana of limitless opportunities for our people. These policy initiatives have included sweeping governmental ethics reform, cutting taxes, revamping workforce training programs, strengthening education, and aggressively positioning our economy to compete for business investment all over the world.

These are real benchmarks in Louisiana's progress that this FY 11-12 Executive Budget seeks not just to preserve but to expand on, while we also fight against those who want to return to the failed policies of the past by simply raising taxes on our people and our businesses just to keep government spending the same.

Revenue estimates for the upcoming fiscal year reflect a modest increase in General Fund revenue, the first such positive projection in two years and a potential sign that the worst is behind us. Even so, a combination of factors, primarily the state's increased share of Medicaid costs and the loss of federal stimulus dollars, has left us facing a \$1.6 billion shortfall in our "continuation" budget - meaning we have significantly more costs and less overall revenue, and must produce savings and create efficiencies in state government to continue to live within our means.

In short, state government cannot continue conducting business as usual. The moment the legislative

session ended last June, we started work immediately to prepare for the upcoming fiscal year, conducting countless policy and planning sessions with department heads and higher education officials, pushing for further reforms. Based on months of work and many meetings with stakeholders, the FY 12 Executive Budget includes initiatives, large and small, to transform government in ways that save money while improving service to citizens. Through a host of strategies - reorganization, consolidation, collaboration, privatization, modernization, and policy innovation - this budget continues to strategically downsize government while preserving critical services. As a result, this budget proposal calls for reducing more than 4,000 fulltime executive branch positions, a number that, if approved, would bring the total to more than 10,000 fulltime positions reduced - a decrease of more than 12 percent - since the beginning of our administration.

At the same time, the Executive Budget utilizes strategies to maximize fund balances and leverage assets in order to protect critical, and often vulnerable, investments in education and health care. But even in these areas, we are leading reforms to optimize the state's health care services so that access to care is preserved, without rate cuts to private Medicaid providers, reductions in eligibility, or elimination of services. We are partnering with higher education campuses on bold reforms for setting higher standards, improving outcomes, and providing greater autonomy of operations. The loss of ARRA funding for higher education has caused concerns, but in this budget we have replaced it with increases in General Fund and self-generated revenue, producing an overall increase in higher education's total budget. And this does not include additional revenues that schools will be able to generate through initiatives included in our higher education legislative package for the upcoming session. In K-12 education, this budget protects funding for the Minimum Foundation Program, with total funding of more than \$3.3 billion, while continuing to move forward with policies to further improve student achievement.

Our fiscal challenges require sacrifices and smart choices, but they also provide us real opportunities to transform government so we are well positioned to run programs more efficiently and effectively, even when state revenues rise again. We are Building a Better Louisiana that is the best place in the world to raise a family, get a great education, and pursue a rewarding career, and this budget is the next critical step toward that goal.

The Executive Budget recommendation has been prepared in accordance with the Constitution and applicable statutes, and provides financial and program information to assist you in making informed decisions as you consider appropriations for the coming year. In accordance with Article VII, Section 11 of the Constitution, I will also prepare the original appropriation bill in accordance with this document.

Thank you for your help and unwavering commitment to moving Louisiana forward.

Sincerely,

Bobby Jindal

### Foreword

As authorized by Act 247 of the Regular Legislative Session of 2005 this publication presents the Governor's Executive Budget in a concise manner. This streamlined format features a statewide summary of revenues, expenditures, and authorized positions, followed by Executive Budget recommendations, by budget schedule and budget unit, with a comparison to Existing Operating Budget, performance indicators, and a discussion of significant budget items.

Users who are seeking more detailed information about budget recommendations and program performance are urged to consult the FY 2011-2012 Executive Budget Supporting Document on the Office of Planning and Budget website http://www.doa.louisiana.gov/opb/pub/ebsd.htm. The Supporting Document contains detailed financial and performance information at department, agency, and program levels.

To compare the Governor's budget recommendations to the Existing Operating Budget (EOB), it is necessary to identify a particular date in the current fiscal year as the comparison point. For the development of the FY 2011-2012 Executive Budget, FY 2010-2011 EOB was "frozen" on December 01, 2010.

For information about state government expenditures, the Division of Administration created and has continually improved and expanded LaTrac, Louisiana's Transparency and Accountability portal and online state spending database, including adding a new state contracts database, to provide citizens a tool for tracking government spending and an opportunity to demand accountability and better results from their tax dollars. Citizens are encouraged to utilize LaTrac, which may be accessed through the Division's website at http://www.doa.louisiana.gov/.

In this Executive Budget, significant financial items are discussed at either the department or budget unit level, depending upon which is more appropriate to the organizational structure of a particular budget schedule. In a time of declining state revenues, this budget reflects the need to streamline and strategically reduce the size and cost of government through improved performance and greater efficiency, while protecting core services and maintaining strategic investments that contribute to the quality of life of all Louisiana citizens.



### **ACKNOWLEDGMENTS**

#### Bobby Jindal Governor

#### **Paul Rainwater**

Commissioner of Administration

#### **Ray Stockstill**

Assistant Commissioner of Administration

### Mark Brady

Deputy Commissioner of Administration

The Executive Budget was prepared by the staff of the Office of Planning and Budget, under the direction of **Barry Dussé**, Director; and **Ternisa Hutchinson**, Deputy Director.

Managers & Analysts

Monique Appeaning Brian Gremillion

Bill Guerra Jamie Mclendon Kerri Traxler

#### Ternisa Hutchinson

Devin Jones Leslye Milano Millicent Primas

#### L.J. Schmitt

Shanna Estay Little Jeffery Mumphrey Cassandra Woods Rachel Broussard John Burch Michael McKnight Mark Normand Ashari Robinson

Sharon Lee Corey Collor Jeremy McDaniel Aimee Riggs Gearry Williams

Special Projects Team Mike Barbier Paul Fernandez Lauri Hatlelid

> *Economist* Manfred Dix

Diana Fabre John Baxter Keith Hall Kelvin Jenkins Al St. Pierre Mei Su

#### **Skip Rhorer**

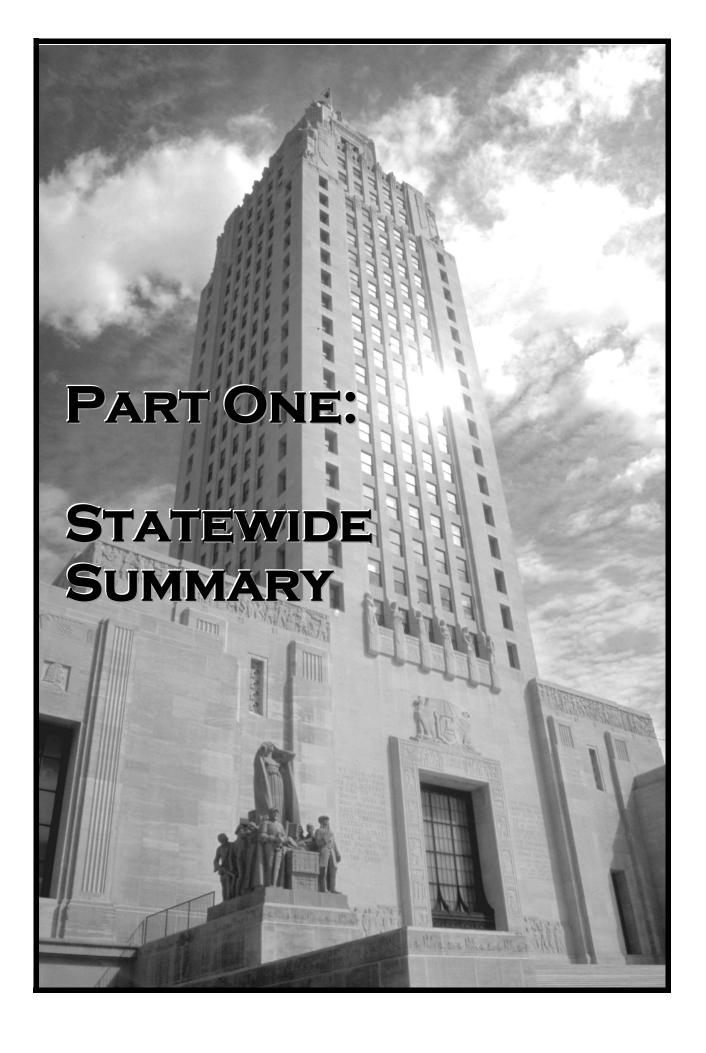
Sam Roubique Keokah Sanders LaShunda Sullivan Theresa Thomas

Administrative Staff

Libby Riley Tanitta Chambers-Lacey Cierra Carter Danyelle Fluence Adam Schafer Morning Ward

Cover photo courtesy of the Louisiana Office of Tourism.







### **COMPARATIVE STATEMENT**

#### COMPARATIVE STATEMENT FISCAL YEARS 2009/2010 THROUGH 2011/2012

(Exclusive of Double Counts and Inclusive of Contingencies)

REVENUE	ACTUAL 2009/2010 (1)	EXISTING AS OF 12/01/2010 <u>2010/2011 (2)</u>	EXECUTIVE BUDGET <u>2011/2012 (3)</u>
AVAILABLE GENERAL FUND REVENUE	\$7,173,685,621	\$7,718,900,000	\$8,264,208,524
TRANSFER OF FUNDS (4)	176,392,710	3,950,000	0
GENERAL FUND CARRY-FOR WARD	34,334,172	12,739,104	0
GENERAL FUND CARRY-FOR WARD - IEB	1,762,843	0	0
USE OF BUDGET STABILIZATION FUND (5)	284,573,101	0	0
CAPITAL OUTLAY FROM PRIOR YEAR SURPLUS (6)	782,290,000	0	0
CAPITAL OUTLAY RE-APPR OPRIATION (7)	6,733,417	0	0
CAPITAL OUTLAY (8)	115,000,000	0	0
SELF-GENERATED REVENUE	1,428,207,083	1,722,088,782	1,963,283,287
STATUTORY DEDICATIONS	3,432,125,524	4,676,077,306	3,742,016,346
FEDERAL	11,771,791,862	11,921,364,175	10,983,139,414
TOTAL FUNDS AVAILABLE	\$25,206,896,333	\$26,055,119,367	\$24,952,647,571
EXPENDITURES			
GENERAL APPROPRIATIONS BILL	\$22,413,212,566	\$24,286,095,297	\$23,239,118,574
ANCILLAR Y APPROPRIATIONS	74,889,200	130,087,600	119,500,000
NON-APPROPRIATED REQUIREMENTS	482,683,640	523,891,041	518,025,631
JUDICIAL EXPENSE	139,455,244	143,698,338	143,698,338
LEGISLATIVE EXPENSE	77,807,677	80,487,165	81,152,085
SPECIAL ACTS	0	0	0
CAPITAL OUTLAY	2,126,825,374	890,759,926	875,778,256
TOTAL EXPENDITURES	\$25,314,873,701	\$26,055,019,367	\$24,977,272,884
FUNDS LESS EXPENDITURES	(\$107 077 268)	\$100,000	(\$24 625 212)
STATE GENERAL FUND (SGF) DEFICIT (9)	(\$107,977,368)	. ,	(\$24,625,313)
	\$0 \$0	(\$107,977,368)	\$0 \$0
EXECUTIVE OR DERS BJ 2010-12 and BJ 2010-20	\$0 \$0	\$107,877,368	\$0 \$24,625,212
EMPLOYEE PENSION PLAN CONTRIBUTION INCREASE (10)	\$0	\$0	\$24,625,313
FUNDS LESS EXPENDITURES AFTER ADJUSTMENTS	(\$107,977,368)	\$0	\$0
BUDGET STABILIZATION FUND ENDING BALANCE	\$643,857,587	\$643,857,587	\$643,857,587

(1) The Actual FY 2009-2010 amounts reflect the Legislative Auditor reviewed revenues and expenditures made per the fiscal status summary presented to the Joint Legislative Committee on the Budget (JLCB) January 21, 2011, as required by R.S. 39:75 A.(3)(a).

(2) The Existing Operating Budget (EOB) column for FY 2010-2011 reflects the Official Revenue Forecast from the June 21, 2010, meeting of the Revenue Estimating Conference (REC) for State General Fund.

(3) The recommended Executive Budget column for FY 2011-2012 reflects the Official Revenue Forecast from the June 21, 2010, meeting of the Revenue Estimating Conference for State General Fund.

(4) For Fiscal Year 2009-2010, transfers authorized by the 2009 Regular Legislative Session (RLS) include: \$3.9 million from the Incentive Fund by Act 226; \$83,405,388 by Act 633; \$13.5 by Act 226 from the Rapid Response Fund; and \$75,587,322 by Act 226 from the Insure Louisiana Incentive Program Fund. For the FY 2010-2011, transfers authorized by Act 633 of the 2010 RLS include \$3.95 million from the Incentive Fund. For Fiscal Year 2011-2012, anticipated transfers of \$3.95 million from the Incentive Fund.

(5) Act 122 of the 2009 RLS authorized the utilization of \$86,177,032 from the Budget Stabilization Fund as recognized by the REC on August 17, 2009. Act 51 of the 2010 RLS authorized the use of \$198,396,069 from the Budget Stabilization Fund as recognized by the REC on June 21, 2010.

(6) Of the Fiscal Year 2007-2008 surplus, \$782,290,000 was appropriated in Fiscal Year 2009-2010 by Act 20 of the 2009 RLS.

(7) Act 20 of the 2009 RLS State General Fund previously appropriated in various prior Capital Outlay Acts were re-appropriated for new capital outlay projects

(8) Act 51 of the 2009 RLS authorized the use of "Amnesty Funds" for Capital Outlay

(9) Actual State General Fund collections were less than official projections adopted by REC on June 21, 2010. Per R.S. 39:75, the Fiscal Year 2009-2010 projected deficit was presented to JLCB on October 22, 2010. Also in accordance with R.S. 39:75, the certified deficit for Fiscal Year 2009-1010 was recognized by JLCB on January 21, 2011, as being \$107,977,368. Pursuant to R.S. 39:75, the Governor issued an Executive Order calling for an adjustment to appropriated SGF expenditures in Fiscal Year 2010-2011.

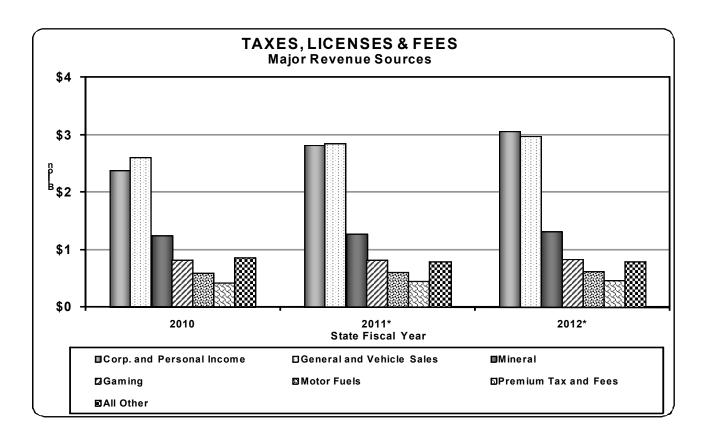
(10) Anticipated increase in employee's contribution to the pension plan by 3%.

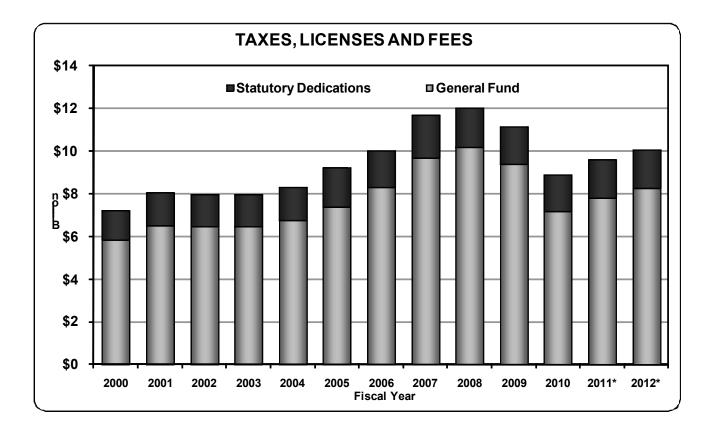


# ECONOMIC OUTLOOK

### LOUISIANA ECONOMIC FORECAST SUMMARY BY FISCAL YEAR END JUNE 30

	<u>FY 2008</u>	<u>FY 2009</u>	<u>FY 2010</u>	<u>FY 2011</u>	FY 2012
Macroeconomic Assumptions					
Population (Thousand)	4,423.5	4,469.7	4,511.9	4,528.9	4,544.6
% Change	2.3%	1.0%	0.9%	0.4%	0.3%
Louisiana Non-Agricultural Employment (Thousand)	1,930.6	1,926.6	1,890.0	1,917.1	1,965.5
% Change	2.2%	-0.2%	-1.9%	1,917.1	2.5%
National Non-Agricultural Employment (Million)	137.7	133.9	130.0	131.1	134.2
% Change	0.6%	-2.8%	-3.0%	0.9%	2.4%
/ Chunge	0.070	2.070	5.070	0.970	2.770
Louisiana Wages and Salaries (\$ Billion)	81.5	83.7	82.4	85.9	92.1
% Change	7.8%	2.7%	-1.6%	4.2%	7.3%
National Wages and Salaries (\$ Billion)	6,530.5	6,403.2	6,307.2	6,548.2	6,972.8
% Change	4.4%	-1.9%	-1.5%	3.8%	6.5%
Inflation (Personal Consumption Deflator - Year $2005 = 100$ )	107.5	109.1	110.4	111.7	113.6
% Change	3.3%	109.1	1.3%	111.7	113.0
78 Chunge	3.370	1.570	1.570	1.270	1.//0
Annual Change in U.S. Real Gross Domestic Product	-1.3%	-4.2%	-0.6%	2.1%	2.5%
Mineral-Related Assumptions					
Severance Crude Oil Price (\$/barrel)	83.84	78.58	68.36	84.65	84.68
% Change	36.3%	-6.3%	-13.0%	23.8%	0.0%
Oil Production (Million Barrels)	77.1	68.9	67.8	67.5	66.4
% Change	0.4%	-10.7%	-1.7%	-0.4%	-1.6%
70 Chunge	0.470	-10.770	-1.//0	-0.470	-1.070
Henry Hub Natural Gas Price (\$/mmbtu)	8.28	5.93	4.25	4.22	4.68
% Change	20.7%	-28.4%	-28.4%	-0.7%	10.9%
Natural Gas Severance Rate (¢/MCF)	26.9	28.8	33.1	16.4	16.3
Natural Gas Production (Million MCF)	1,373.6	1,380.3	1,782.5	2,251.7	2,625.7
% Change	1,575.0	0.5%	29.1%	2,251.7	16.6%





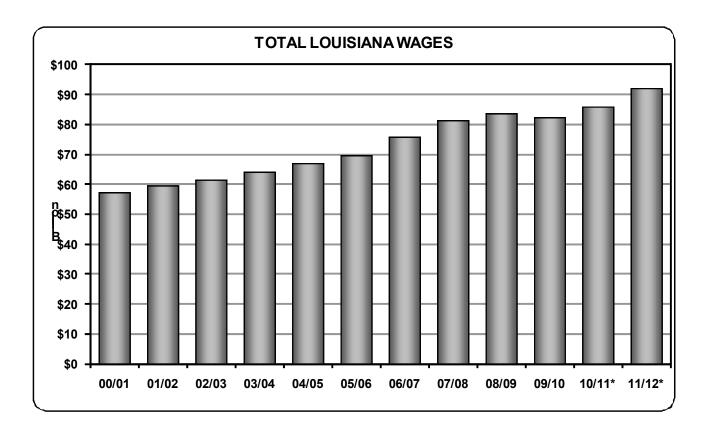
### Louisiana Employment and Wages

Over the fiscal years in the aftermath of Katrina, Louisiana non-farm employment had been steadily rising, in tune with national economic activity. However, the financial crisis from late 2008 and its subsequent recession put a stop to such increases. For fiscal year FY2009/10 non-farm employment fell by about 1.9%, with recoveries forecasted for fiscal years FY2010/11 and FY2011/12 (increases of 1.4% and 2.5%, respectively).

Louisiana nominal wages grew annually by 2.7% in FY 2008/09, but fell by 1.6% in FY2009/10. For fiscal years FY2010/11 and FY2011/12 the growth in nominal wages is anticipated to be 4.2% and 7.3%, respectively.

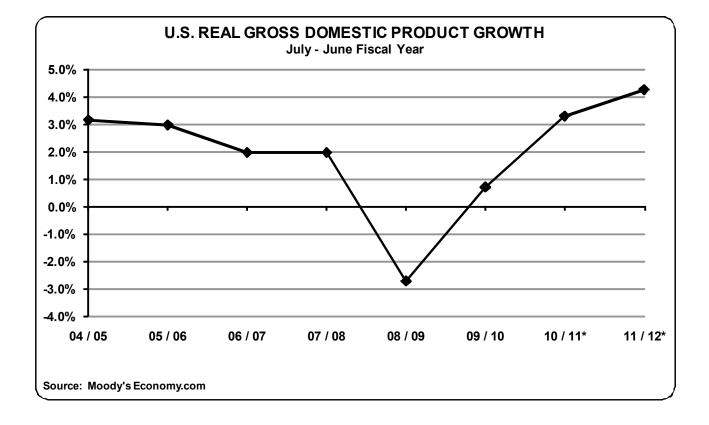
Louisiana Employment (Thousands, SA)	FY 2007/08	FY 2008/09	FY 2009/10	FY 2010/11 forecast	FY 2011/12 forecast
Statewide Nonfarm Employment	1,931	1,927	1,890	1,917	1,966
Goods Producing	342	337	313	319	326
Natural Resources & Mining	53	54	49	52	55
Construction	133	134	126	127	126
Total Manufacturing	156	148	138	139	144
Service Providing	1,588	1,590	1,577	1,598	1,650
Trade, Transportation & Utilities	385	378	366	372	380
Information	28	26	24	25	26
Financial Activities	95	93	89	88	90
Professional & Business Services	204	201	192	198	208
Education & Health Services	252	262	271	282	295
Leisure & Hospitality	195	195	196	199	208
Other Services (except Public Administration)	68	67	69	69	71
Total Government	360	368	369	366	373

Source: Moody's Economy.com.



### **U.S. Real Gross Domestic Product**

The following is based upon the Moody's Economy.com data and forecast. The year 2009 is one of the worst years for the U.S. economy after World War II. The recession, which began late 2007, continued throughout 2008 and 2009. The National Bureau of Economic Research (NBER) Business Cycle Dating Committee has declared that the recession ended in the summer of 2009. U.S. real GDP fell by 2.8% during FY2008/09, and close to 7 million jobs were lost since the economic downturn started. The national unemployment rate is now at about 9.0% and is widely expected remain at that level for a protracted period of time before it recedes. During FY2009/10 U.S. real GDP remained fairly flat, growing at a pace of 0.7%. Projections by Moody's forecasting service Economy.com show that for fiscal years FY2010/11 and FY2011/12 the U.S. economy may grow by 3.3% and 4.2% respectively.



### Revenue Summary - Fiscal Year 2009-2010

As the U.S. economy entered into a recession late 2007, economic activity slowed down in Louisiana as well, and with it tax revenue collection. During FY2009/10 Taxes, Licenses and Fees collections fell by 20% and State General Fund revenue shrank by about 23.6%.

	FY 2009/10 Actual (Million \$)	Annual Change (Million \$)	Annual Change (%)
Taxes, Licenses and Fees	8,919.9	-2,235.6	-20.0
Statutory Dedications	1,745.1	-24.6	-1.4
State General Fund	7,174.8	-2,211.0	-23.6

The following table displays the revenue sources that showed an increase of at least \$10 million over the prior fiscal year:

#### **Annual Revenue Increases Greater than \$10 Million**

	Annual Change	Annual Change
Revenue Source	(Million \$)	(%)
Excise License	35.8	11.2
Various Agency Receipts	13.5	29.5

Unfortunately, there were not too many sources that showed an increase of revenue of \$10 million or more. The Excise License tax (tax on insurance premia) was on such revenue stream. The other item that showed an increase was Various Agency Receipts, but that was due to a bond issue, which was credited to one of the components of VAR.

The next table ranks the revenue sources with the largest annual percentage declines and a \$50 million or more decrease during FY2009/10:

	Annual	Annual
	Change	Change
Revenue Source	(Million \$)	(%)
Individual Income Tax	-753.7	-25.4
Corporate Franchise & Income Tax	-650.5	-78.8
Sales Tax	-400.0	-14.5
Bonuses	-107.0	-79.8
Royalties	-98.1	-19.1
Severance	-92.9	-10.7
Vehicle Sales Tax	-61.22	-19.9

Annual Revenue Decreases Greater than \$50 Million

The recession that followed the financial crisis took a toll on some of the most important revenue streams of the state, the Individual Income tax (whose collection fell by a quarter, compared to the previous fiscal year), corporate collections (a decrease close to 80%), General Sales Tax (a fall of 14%), and the Vehicle Sales Tax (a decrease of 20%). Severance Tax was not exempted from the fall in collections, with a decrease higher than 10%.

### Revenue Summary - Fiscal Year 2010-2011

The March 7, 2011 REC adopted a forecast for fiscal year FY2010/11 that projected an amount for Taxes, Licenses and Fees of \$9,613.5 million. Compared to the actual TLF collection for FY2009/10, the forecasted amount represents an increase of about \$693 million, or 7.8%.

	FY 2010/11		
	(Estimated)	Annual Change	Annual Change
	(Million \$)	(Million \$)	(%)
Taxes, Licenses and Fees	9,613.5	693.6	7.8
Statutory Dedications	1,767.1	23.0	1.3
State General Fund	7,831.1	656.4	9.1

The following table ranks the revenue sources with the largest percentage growth and a \$10 million or higher increase over the prior fiscal year:

	Annual Change	Annual Change
Revenue Source	(Million \$)	(%)
Individual Income Tax	408.2	18.5
Sales Tax	220.7	9.3
Royalties	46.9	11.2
Excise License Tax	41.2	11.6
Corporate Franchise & Income Tax	25.2	14.4

Annual Revenue Increases Greater than \$25 Million

As the economy slowly recovers, it is projected that tax revenue will see a recovery as well. The strength of such recovery is yet to be seen. The biggest increases (in dollar terms) are projected to be in the two most important taxes of the state, the Individual Income Tax and the General Sales Tax. Both are expected to increase in collections, because of the expected recovery in economic activity.

The following table ranks the revenue sources with the largest projected annual percentage declines and a \$50 million or more estimated decrease during Fiscal Year 2009/10:

#### Annual Revenue Decreases Greater than \$10 Million

	Annual Change	Annual Change
Revenue Source	(Million \$)	(%)
Interest Earnings (SGF)	-44.3	-28.2
Severance Tax	-18.7	-2.4
Various Agency Receipts	-14.45	-24.4

Inerest earnings on the State General Fund are expected to decline, given the low interest environment the national economy is experiencing now for some time, since the start of the recession. Severance tax collections have been falling, because production volumes of oil and natural gas in the taxed areas have been falling over the last few years.

### Revenue Summary - Fiscal Year 2011-2012

The March 7, 2011 Revenue Estimating Conference (REC) projects a modest increase in the state general fund for FY2011/12, compared to the projection for the previous fiscal year. The modest increase can be explained by a slow, but steady increase in economic activity over the coming year.

	FY 2011/12 Forecast	Annual Change	
	(Million \$)	(Million \$)	(%)
Taxes, Licenses and Fees	10,054.5	441.0	4.6
Statutory Dedications	1,790.3	23.2	1.3
State General Fund	8,264.2	433.1	5.5

The following table shows revenue sources that are projected to increase by \$25 million or more during Fiscal Year 2010/11:

#### Annual Revenue Increases Higher than \$25 Million

	Annual Change Annual Cha	
Revenue Source	(Million \$)	(%)
Individual Income Tax	194.7	7.4
Royalties	76.8	15.2
Corporate Franchise & Income Tax	55.0	27.5

The increase projected in these revenues is linked to the expectation of a slow, but continual increase in economic activity, and in the case of royalties, the increase in the oil price.

The following table ranks the revenue sources with the largest projected annual percentage declines and a \$10 million or more estimated decrease during Fiscal Year 2010/11:

#### Annual Revenue Decreases Greater or Equal to \$10 Million

	AnnualChange	Annual Change
Revenue Source	(Million \$)	(%)
Interest Earnings (SGF)	-11.3	-10.0

Interest earnings on state general fund investments are estimated to be lower, as interest rates continue to be at historic lows.

## **REVENUE LOSS SUMMARY**

#### Five-Year Revenue Loss (Statutorily imposed exemptions only) Summary of all Taxes

Tax type in order of magnitude by FYE 6-10)	(Listed	FYE 6-08	FYE 6-09	FYE 6-10	FYE 6-11 (projected)	FYE 6-12 (projected)
Sales tax (Note 2)		\$4,274,379,536	\$4,371,214,930	\$3,894,690,159	\$3,972,795,294	\$4,053,721,200
Income tax - corporation (Note 2)		\$1,215,239,790	\$1,314,329,738	\$1,332,871,880	\$1,358,170,091	\$1,384,973,494
Income tax - individual (Note 2)		\$792,079,947	\$989,923,868	\$1,074,086,944	\$1,087,833,000	\$1,109,571,000
Tax incentives and exemption contracts (N	lote 2)	\$255,234,665	\$289,797,404	\$420,065,178	No data	No data
Natural Resources - severance		\$164,482,000	\$202,554,000	\$354,205,000	\$233,570,000	\$243,070,000
Petroleum products tax		\$11,397,800	\$11,039,600	\$10,889,800	\$11,425,000	\$11,425,000
Tobacco tax		\$8,361,150	\$8,640,000	\$7,639,400	\$7,700,000	\$7,700,000
Public utilities and carriers taxes (Note 1)		\$1,828,000	\$2,337,000	\$2,212,600	\$2,250,000	\$2,250,000
Corporation franchise tax		\$1,114,103	\$881,614	\$1,595,642	\$1,627,000	\$1,660,000
Liquors - alcoholic beverage taxes (Note 3	)	\$1,560,100	\$1,489,800	\$1,493,600	\$1,525,000	\$1,525,000
Inheritancetax		\$589,000	\$324,000	\$154,000	\$52,500	\$18,000
Gift tax		\$793,000	\$449,000	\$45,000	\$0	\$0
Telecommunications tax (Note 1)		\$26,800	\$22,100	\$22,500	\$23,000	\$23,000
Hazardous waste disposal tax (Note 1 & 3)	)	\$21,200	\$17,500	\$15,500	\$20,000	\$20,000
Total tax revenue loss	_	\$6,727,107,091	\$7,193,020,555	\$7,099,987,203	\$6,676,990,885	\$6,815,956,694

Notes:

1 Included on the miscellaneous tax table.

2 The FYE 6-08 and 6-09 revenue losses has been revised in order to reflect the revenue losses obtained from more reliable sources. 3 The FYE 6-09 revenue loss has been revised in order to reflect the revenue losses obtained from more reliable sources. (To See the complete "Five-Year Revenue Loss" document, please visit: HTTP://revenue.louisiana.gov/)



#### STATEWIDE STATE GENERAL FUND REVENUES AND EXPENDITURES

#### **REVENUES**:

Total State General Fund Official Revenue Estimate - (REC of 03/07/2011)	\$8,264,208,524
TOTAL STATE GENERAL FUND REVENUES ESTIMATED	\$8,264,208,524
EXPENDITURES:	
General Operating Appropriations	\$7,672,462,649
Non-Appropriated Requirements	\$414,625,631
Judicial Operating Appropriations	\$134,362,434
Legislative Operating Appropriations	\$67,383,123
TOTAL STATE GENERAL FUND EXPENDITURES	\$8,288,833,837
Excess (Deficiency) Revenues to Expenditures	(\$24,625,313)
Anticipated Expenditure Adjustments:	
Increase in employee contributions to the pension plan by 3%	\$24,625,313
Excess (Deficiency) Revenues to Expenditures	\$0

#### SUPPLEMENTARY RECOMMENDATION

A supplementary recommendation of \$85,738,555 from the Overcollections Fund, is included in the Total Recommended amount. This item is Contingent upon the legislative approval of the sale of correctional facilities. Should the amount of the proceeds be less than this amount, the appropriation to the Department of Health and Hospitals shall be reduced by a like amount.

A supplementary recommendation of \$341,524,780, from the Overcollections Fund, is included in the Total Recommended amount, contingent upon the legislative approval of transfer of fund balances, not including the sale of correctional facilities, delineated in the funds bill to the Overcollections Fund. To the extent that the additional revenues incorporated for appropriation from these sources are not sufficient to fully fund all of the supplementary budget recommendations designated from these sources, such supplementary budget recommendations has been been been been been budget.

A supplementary recommendation to authorize the Commissioner of Administration to change the appropriations from all means of financing contained in this Act and in the Ancillary Appropriations Act to effectuate savings of at least \$24,600,000 State General Fund upon legislative approval of a 3% increase in employee pension contributions.

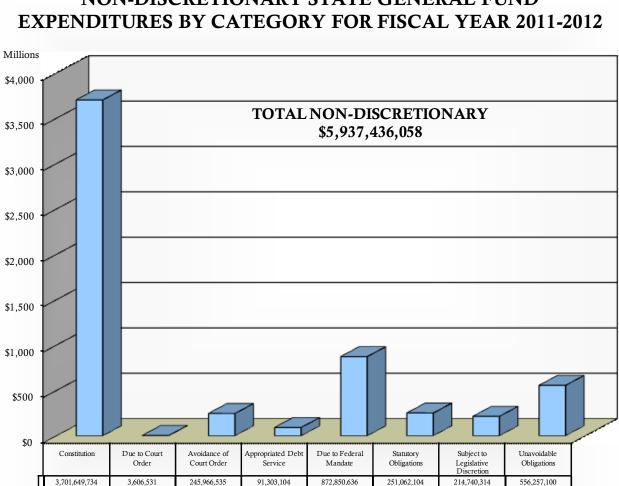
The following pages, except page 25, do not include the savings from the anticipated increase in employees contribution to the pension plan by 3%.



# **STATEWIDE DISCRETIONARY AND NON-DISCRETIONARY EXPENDITURES**

The majority of Louisiana's general fund budget is considered non-discretionary. This is, certain expenditures must be funded because of constitutional or other mandates.

A breakout of non-discretionary expenditures is provided below.



# NON-DISCRETIONARY STATE GENERAL FUND

#### NON-DISCRETIONARY EXPENDITURES (List of Examples)

#### Required by the Constitution

- Salary of Statewide Elected Officials
- Cost of elections and ballot printing
- Non-public School Textbooks and Minimum Foundation Program
- Parish Transportation and TIMED Project funding
- Interim Emergency Board
- Revenue Sharing
- Debt Service Net State Tax-Supported Debt
- Severance tax dedication to parishes
- Parish Royalty Fund dedication to parishes
- Highway Fund # 2 dedications to Mississippi River Bridge Authority and Causeway Commission
- Supplemental Pay

#### Due to Court Order

- Representatation for mental health patients
- Medical care of some state prisoners

#### Avoidance of Court Order

- Various litigations involving community-based waiver options
- Elderly and disabled adult waiver litigation
- Instruction Special School Districts #1 and #2 Juvenile Justice Settlement

#### Needed to Pay Debt Service

- Debt Management Program (Treasury)
- Debt Service of state-owned buildings paid by Office of Facilities Corporation
- Rent in state-owned buildings paid by state agencies to Office of Facilities Corporation
- Corrections Debt Service Louisiana Correctional Facilities Corporation
- Higher Edcation Debt Service and Maintenance

#### Due to Federal Mandate

- Mandatory Medicaid Services
- Federal Safe Drinking Water Act for inspections

#### Needed for Statutory Obligations

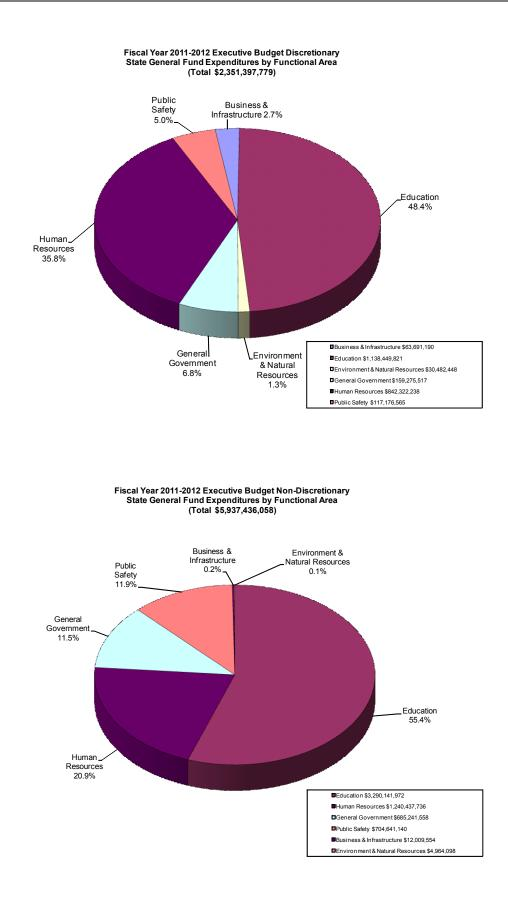
- District Attorney and Assistant District Attorneys' salaries
- Local Housing of State Adult Offenders
- Pece Officer Standards & Training reimbursement to local Law Enforcement agencies
- Parole Board
- Midical care of prisoners

#### Subject to Legislative Discretion

- Legislative Expenses
- Judicial Expenses

#### Needed for Unavoidable Obligations

- Group Benefits for Retirees
- Maintenance of State Buildings from state agencies to Division of Administration
- Adult Probation and Parole Field Services Program
- Family Preservation and Children Services offered by DCFS
- DHH-Eastern LA Mental Health System Forensic Facility
- Corrections Services Incarceration of adult inmates
- Legislative Auditor Fees



DEPT. NAME	Discretionary	Non-Discretionary	Total
Executive	\$3,782,443,273	\$21,572,048	\$3,804,015,321
Veterans	\$53,140,802	\$738,586	\$53,879,388
State	\$45,567,556	\$35,499,140	\$81,066,696
Justice	\$49,771,293	\$4,530,366	\$54,301,659
Lt. Governor	\$8,561,921	\$226,172	\$8,788,093
Treasury	\$12,327,198	\$391,074	\$12,718,272
Public Service	\$8,466,868	\$1,214,707	\$9,681,575
Agriculture & Forestry	\$60,811,745	\$17,178,122	\$77,989,867
Insurance	\$31,545,694	\$1,931,279	\$33,476,973
E conomic Development	\$52,573,741	\$641,982	\$53,215,723
Culture, Rec. & Tourism	\$82,747,980	\$3,313,885	\$86,061,865
Trans. & Development	\$508,423,276	\$27,906,277	\$536,329,553
Corrections	\$82,628,504	\$412,599,309	\$495,227,813
Public Safety	\$363,955,346	\$17,213,983	\$381,169,329
Youth Services	\$135,341,518	\$3,347,771	\$138,689,289
Health & Hospitals	\$3,672,015,296	\$4,462,298,016	\$8,134,313,312
Children & Family Services	\$747,225,207	\$171,062,992	\$918,288,199
Na tur al Resources	\$197,211,305	\$5,549,422	\$202,760,727
Revenue	\$87,940,695	\$8,899,401	\$96,840,096
Environmental Quality	\$118,625,352	\$13,616,198	\$132,241,550
Workforce Commission	\$273,555,300	\$9,657,149	\$283,212,449
Wildlife & Fisheries	\$195,662,352	\$4,647,784	\$200,310,136
Civil Service	\$22,467,664	\$1,915,092	\$24,382,756
Retirement Systems	\$0	\$0	\$0
Higher Education	\$3,015,205,076	\$103,953,503	\$3,119,158,579
Other Education	\$91,394,519	\$2,435,320	\$93,829,839
Dept. of Education	\$2,150,105,169	\$3,409,889,998	\$5,559,995,167
Health Care Services Div.	\$770,379,711	\$38,760,877	\$809,140,588
Other Requirements	\$243,584,265	\$454,917,802	\$698,502,067
Ancillary	\$1,664,619,182	\$30,114,293	\$1,694,733,475
Non-Appropriated	\$0	\$518,025,631	\$518,025,631
Judicial App. Bill	\$0	\$154,368,338	\$154,368,338
Leg. App. Bill	\$0	\$95,597,916	\$95,597,916
Special Acts	\$0	\$0	\$0
Capital Outlay	\$929,955,711	\$0	\$929,955,711
• •	+		
Total State	\$19,458,253,519	\$10,034,014,433	\$29,492,267,952

# Discretionary and Non-Discretionary Funding by Department

# FY11 RECOMMENDATION BY AGENCY AND MEANS OF FINANCING

Agency	Agency Name	General Fund (Direct)	Total Interagency Transfers	Fees and Self- generated Revenues	Statutory Dedications	Interim Emergency Board	Federal Funds	Total Funds
01_100	Executive Office	\$6,863,718	\$9,891,934	\$2,599,053	\$355,609	\$0	\$1,761,954	\$21,472,268
01_101	Office of Indian Affairs	0	0	7,200	1,281,329	0	0	1,288,529
01_102	Office of Inspector General	1,792,598	0	0	24,181	0	5,330	1,822,109
01_103	Mental Health Advocacy Service	2,481,141	174,555	0	403,746	0	0	3,059,442
01_106	Louisiana Tax Commission	3,038,840	0	0	825,176	0	0	3,864,016
01_107	Division of Administration	62,071,478	334,739,453	32,515,606	2,005,646	0	1,703,511,618	2,134,843,801
01_109	Office of Coastal Protection and Restoration	0	89,427,367	20,000	116,712,342	0	0	206,159,709
01_111	Office of Homeland Security & Emergency Prep	5,842,835	9,439,336	230,095	9,453,742	0	1,095,057,673	1,120,023,681
01_112	Department of Military Affairs	35,604,001	2,329,258	3,867,834	8,490,145	0	32,728,974	83,020,212
01_114	Office on Women's Policy	0	0	0	0	0	0	0
01_116	Louisiana Public Defender Board	0	0	25,967	32,780,261	0	0	32,806,228
01_124	Louisiana Stadium and Exposition District	0	11,974,692	63,529,235	12,400,000	0	0	87,903,927
01_126	Board of Tax Appeals	544,752	0	20,500	5,390	0	0	570,642
01_129	Louisiana Commission on Law Enforcement	1,543,095	187,261	150,000	6,725,876	0	29,234,165	37,840,397
01_133	Office of Elderly Affairs	22,725,827	37,500	39,420	92,374	0	22,439,527	45,334,648
01_254	Louisiana State Racing Commission	0	0	2,900,931	7,870,487	0	0	10,771,418
01_255	Office of Financial Institutions	0	0	13,234,294	0	0	0	13,234,294
Executiv	e Department	\$142,508,285	\$458,201,356	\$119,140,135	\$199,426,304	\$0	\$2,884,739,241	\$3,804,015,321
03_130	Department of Veterans Affairs	\$5,471,734	\$0	\$914,749	\$398,823	\$0	\$554,183	\$7,339,489
03_131	Louisiana War Veterans Home	0	0	2,804,640	0	0	6,499,079	9,303,719
03_132	Northeast Louisiana War Veterans Home	0	40,508	2,700,000	0	0	6,076,054	8,816,562
03_134	Southwest Louisiana War Veterans Home	0	0	2,868,931	0	0	6,315,819	9,184,750
03_135	Northwest Louisiana War Veterans Home	0	0	2,670,245	0	0	6,624,980	9,295,225
03_136	Southeast Louisiana War Veterans Home	0	764,787	3,257,199	0	0	5,917,657	9,939,643
Departn	nent of Veterans Affairs	\$5,471,734	\$805,295	\$15,215,764	\$398,823	\$0	\$31,987,772	\$53,879,388
04_139	Secretary of State	\$49,870,463	\$530,336	\$18,861,310	\$11,804,587	\$0	\$0	\$81,066,696
Secretar	y of State	\$49,870,463	\$530,336	\$18,861,310	\$11,804,587	\$0	\$0	\$81,066,696
04_141	Office of the Attorney General	\$12,443,295	\$20,632,076	\$3,158,616	\$12,625,957	\$0	\$5,441,715	\$54,301,659
Office of	f the Attorney General	\$12,443,295	\$20,632,076	\$3,158,616	\$12,625,957	\$0	\$5,441,715	\$54,301,659
04_146	Lieutenant Governor	\$1,530,638	\$465,356	\$150,000	\$16,097	\$0	\$6,626,002	\$8,788,093
Lieutena	ant Governor	\$1,530,638	\$465,356	\$150,000	\$16,097	\$0	\$6,626,002	\$8,788,093
04_147	State Treasurer	\$0	\$1,438,854	\$9,008,001	\$2,271,417	\$0	\$0	\$12,718,272
State Tr		\$0	\$1,438,854	\$9,008,001	\$2,271,417	\$0	\$0	\$12,718,272
04_158	Public Service Commission	\$0	\$0	\$0	\$9,681,575	\$0	\$0	\$9,681,575
Public S	ervice Commission	\$0	\$0	\$0	\$9,681,575	\$0	\$0	\$9,681,575

Agency	Agency Name	General Fund (Direct)	Total Interagency Transfers	Fees and Self- generated Revenues	Statutory Dedications	Interim Emergency Board	Federal Funds	Total Funds
04_160	Agriculture and Forestry	\$28,321,197	\$944,136	\$6,311,992	\$33,257,621	\$0	\$9,154,921	\$77,989,867
Agricult	ture and Forestry	\$28,321,197	\$944,136	\$6,311,992	\$33,257,621	\$0	\$9,154,921	\$77,989,867
04_165	Commissioner of Insurance	\$0	\$435,681	\$29,669,563	\$1,345,748	\$0	\$2,025,981	\$33,476,973
Commis	ssioner of Insurance	\$0	\$435,681	\$29,669,563	\$1,345,748	\$0	\$2,025,981	\$33,476,973
05_251	Office of the Secretary	\$4,310,881	\$0	\$606,452	\$8,502,189	\$0	\$1,650,000	\$15,069,522
05_252	Office of Business Development	8,977,403	1,065,948	2,485,806	25,617,044	0	0	38,146,201
Departn Develop	nent of Economic oment	\$13,288,284	\$1,065,948	\$3,092,258	\$34,119,233	\$0	\$1,650,000	\$53,215,723
06_261	Office of the Secretary	\$3,511,089	\$479,650	\$0	\$115,825	\$0	\$0	\$4,106,564
06_262	Office of the State Library of Louisiana	5,167,372	250,250	40,905	113,434	0	5,102,684	10,674,645
06_263	Office of State Museum	6,202,110	0	354,454	143,844	0	0	6,700,408
06_264	Office of State Parks	20,776,539	152,225	1,290,229	9,164,698	0	1,371,487	32,755,178
06_265	Office of Cultural Development	2,112,615	2,930,500	124,000	115,029	0	2,059,575	7,341,719
06_267	Office of Tourism	0	43,216	24,244,975	47,500	0	147,660	24,483,351
-	nent of Culture ion and Tourism	\$37,769,725	\$3,855,841	\$26,054,563	\$9,700,330	\$0	\$8,681,406	\$86,061,865
07_273	Administration	\$0	\$0	\$70,904	\$49,649,591	\$0	\$0	\$49,720,495
07_275	Public Works and Intermodal Transportation	0	0	0	0	0	0	0
07_276	Engineering and Operations	0	5,441,502	44,052,154	422,863,540	0	14,251,862	486,609,058
	nent of Transportation relopment	\$0	\$5,441,502	\$44,123,058	\$472,513,131	\$0	\$14,251,862	\$536,329,553
08_400	Corrections - Administration	\$35,079,010	\$1,926,617	\$565,136	\$473,142	\$0	\$1,480,697	\$39,524,602
08_401	C. Paul Phelps Correctional Center	18,691,764	51,001	1,348,178	583,152	0	0	20,674,095
08_402	Louisiana State Penitentiary	113,813,983	172,500	6,760,469	3,204,193	0	0	123,951,145
08_405	Avoyelles Correctional Center	21,335,992	51,001	614,461	3,420,333	0	0	25,421,787
08_406	Louisiana Correctional Institute for Women	19,766,554	51,001	1,442,983	578,675	0	0	21,839,213
08_407	Winn Correctional Center	17,239,600	51,001	124,782	46,036	0	0	17,461,419
08_408	Allen Correctional Center	17,240,140	51,001	112,583	46,036	0	0	17,449,760
08_409	Dixon Correctional Institute	35,503,506	357,800	2,171,922	996,635	0	0	39,029,863
08_412	J. Levy Dabadie Correctional Center	4,543,586	191,707	326,878	1,114,680	0	0	6,176,851
08_413	Elayn Hunt Correctional Center	50,564,155	216,184	2,548,722	1,410,744	0	0	54,739,805
08_414	David Wade Correctional Center	35,084,346	153,003	2,175,956	988,509	0	0	38,401,814
08_416	B.B. Sixty Rayburn Correctional Center	23,101,992	102,002	1,495,981	649,491	0	0	25,349,466
08_415	Adult Probation and Parole	42,761,033	0	21,037,594	1,409,366	0	0	65,207,993
Correcti	ions Services	\$434,725,661	\$3,374,818	\$40,725,645	\$14,920,992	\$0	\$1,480,697	\$495,227,813
08_418	Office of Management and Finance	\$0	\$6,404,600	\$22,199,680	\$4,375,549	\$0	\$0	\$32,979,829
08_419	Office of State Police	4,893,150	34,317,394	68,581,883	122,709,559	0	11,098,773	241,600,759
08_420	Office of Motor Vehicles	0	650,000	42,961,558	6,565,721	0	972,100	51,149,379
08_421	Office of Legal Affairs	0	0	4,552,882	0	0	0	4,552,882
08_422	Office of State Fire Marshal	0	270,000	3,414,653	16,572,257	0	152,604	20,409,514
08_423	Louisiana Gaming Control Board	0	0	0	933,060	0	0	933,060

Agency	Agency Name	General Fund (Direct)	Total Interagency Transfers	Fees and Self- generated Revenues	Statutory Dedications	Interim Emergency Board	Federal Funds	Total Funds
08_424	Liquefied Petroleum Gas Commission	0	0	0	900,854	0	0	900,854
08_425	Louisiana Highway Safety Commission	0	228,350	128,167	0	0	28,286,535	28,643,052
Public Sa	afety Services	\$4,893,150	\$41,870,344	\$141,838,823	\$152,057,000	\$0	\$40,510,012	\$381,169,329
08_403	Office of Juvenile Justice	\$117,173,389	\$16,070,644	\$2,185,507	\$2,367,953	\$0	\$891,796	\$138,689,289
Youth Se	ervices	\$117,173,389	\$16,070,644	\$2,185,507	\$2,367,953	\$0	\$891,796	\$138,689,289
09_300	Jefferson Parish Human Services Authority	\$17,395,864	\$5,979,271	\$0	\$496,674	\$0	\$0	\$23,871,809
09_301	Florida Parishes Human Services Authority	11,083,444	7,394,176	95,188	477,884	0	23,100	19,073,792
09_302	Capital Area Human Services District	17,475,116	11,171,573	48,000	652,256	0	72,000	29,418,945
09_303	Developmental Disabilities Council	372,933	0	0	0	0	1,498,180	1,871,113
09_304	Metropolitan Human Services District	19,882,191	8,499,767	548,381	397,904	0	1,355,052	30,683,295
09_305	Medical Vendor Administration	82,450,260	6,951,982	2,515,641	8,995,169	0	207,088,067	308,001,119
09_306	Medical Vendor Payments	1,260,434,399	77,156,127	78,433,184	627,682,066	0	4,594,593,760	6,638,299,536
09_307	Office of the Secretary	47,363,684	48,058,178	249,114	4,864,456	0	7,779,097	108,314,529
09_309	South Central Louisiana Human Services Authority	16,539,417	3,505,678	161,994	372,681	0	2,602,030	23,181,800
09_320	Office of Aging and Adult Services	9,687,994	32,781,331	1,102,398	3,393,799	0	661,196	47,626,718
09_324	Louisiana Emergency Response Network Board	2,880,382	0	0	29,906	0	0	2,910,288
09_326	Office of Public Health	28,333,104	21,959,113	24,247,198	9,510,046	0	238,045,957	322,095,418
09_330	Office of Behavioral Health	177,858,440	87,776,933	7,030,456	21,455,458	0	44,688,974	338,810,261
09_340	Office for Citizens w/ Developmental Disabilities	39,015,487	180,968,401	8,296,586	2,116,327	0	9,757,888	240,154,689
Departn Hospital	nent of Health and	\$1,730,772,715	\$492,202,530	\$122,728,140	\$680,444,626	\$0	\$5,108,165,301	\$8,134,313,312
10_360	Office of Children and Family Services	\$133,360,446	\$2,533,919	\$16,945,798	\$6,980,343	\$0	\$758,467,693	\$918,288,199
Departm Family S	nent of Children and Services	\$133,360,446	\$2,533,919	\$16,945,798	\$6,980,343	\$0	\$758,467,693	\$918,288,199
11_431	Office of the Secretary	\$2,704,934	\$9,038,004	\$285,875	\$5,883,213	\$0	\$61,591,200	\$79,503,226
11_432	Office of Conservation	2,423,107	1,389,288	20,000	13,730,691	0	1,752,796	19,315,882
11_434	Office of Mineral Resources	0	90,000	20,000	12,989,790	0	131,034	13,230,824
11_435	Office of Coastal Management	0	3,247,327	20,000	1,136,488	0	86,306,980	90,710,795
Departm Resource	ent of Natural	\$5,128,041	\$13,764,619	\$345,875	\$33,740,182	\$0	\$149,782,010	\$202,760,727
12_440	Office of Revenue	\$8,464,735	\$361,899	\$86,738,992	\$880,470	\$0	\$394,000	\$96,840,096
Departm	ient of Revenue	\$8,464,735	\$361,899	\$86,738,992	\$880,470	\$0	\$394,000	\$96,840,096
13_850	Office of the Secretary	\$250,000	\$0	\$80,000	\$8,922,957	\$0	\$4,583,845	\$13,836,802
13_851	Office of Environmental Compliance	0	500,000	0	31,504,169	0	14,047,632	46,051,801
13_852	Office of Environmental Services	0	0	0	11,942,009	0	6,026,853	17,968,862
13_855	Office of Management and Finance	0	0	60,000	53,712,750	0	611,335	54,384,085
Departm Quality	nent of Environmental	\$250,000	\$500,000	\$140,000	\$106,081,885	\$0	\$25,269,665	\$132,241,550
14_474	Workforce Support and Training	\$8,239,768	\$4,830,990	\$69,202	\$98,052,802	\$0	\$172,019,687	\$283,212,449
Louisiar Commis	na Workforce ssion	\$8,239,768	\$4,830,990	\$69,202	\$98,052,802	\$0	\$172,019,687	\$283,212,449

Agency	Agency Name	General Fund (Direct)	Total Interagency Transfers	Fees and Self- generated Revenues	Statutory Dedications	Interim Emergency Board	Federal Funds	Total Funds
16_511	Wildlife and Fisheries Management and Finance	\$0	\$0	\$0	\$10,129,903	\$0	\$355,715	\$10,485,618
16_512	Office of the Secretary	0	75,000	27,000	27,879,542	0	3,823,024	31,804,566
16_513	Office of Wildlife	0	4,750,149	72,900	28,099,268	0	12,770,634	45,692,951
	Office of Fisheries	0	1,476,722	9,773,690	30,908,236	0	70,168,353	112,327,001
Departm Fisheries	nent of Wildlife and	\$0	\$6,301,871	\$9,873,590	\$97,016,949	\$0	\$87,117,726	\$200,310,136
17_560	State Civil Service	\$0	\$10,297,261	\$610,286	\$0	\$0	\$0	\$10,907,547
17_561	Municipal Fire and Police Civil Service	0	0	0	1,911,078	0	0	1,911,078
17_562	Ethics Administration	3,742,469	0	118,057	94,977	0	0	3,955,503
17_563	State Police Commission	562,263	0	0	10,004	0	0	572,267
17_564	Division of Administrative Law	340,845	6,658,419	26,593	10,504	0	0	7,036,361
Departm	ent of Civil Service	\$4,645,577	\$16,955,680	\$754,936	\$2,026,563	\$0	\$0	\$24,382,756
18_586	Teachers' Retirement System - Contributions	\$0	\$0	\$0	\$0	\$0	\$0	\$0
Retireme	ent Systems	\$0	\$0	\$0	\$0	\$0	\$0	\$0
19A_671	Board of Regents	\$1,083,454,692	\$11,390,108	\$1,426,044	\$127,490,112	\$0	\$15,563,873	\$1,239,324,829
19A_674	LA Universities Marine Consortium	0	375,000	1,100,000	38,735	0	4,034,667	5,548,402
19A_661	Office of Student Financial Assistance	0	403,956	120,864	108,270,143	0	52,221,573	161,016,536
19A_600	LSU System	0	415,426,370	506,033,690	51,313,487	0	83,583,141	1,056,356,688
19A_615	Southern University System	0	1,726,702	75,606,702	4,631,490	0	3,379,752	85,344,646
19A_620	University of Louisiana System	0	110,923	396,266,551	13,850,873	0	0	410,228,347
19A_649	LA Community & Technical Colleges System	0	0	144,400,440	16,938,691	0	0	161,339,131
Higher <b>E</b>	Education	\$1,083,454,692	\$429,433,059	\$1,124,954,291	\$322,533,531	\$0	\$158,783,006	\$3,119,158,579
19B_653	LA Schools for the Deaf and Visually Impaired	\$24,744,620	\$2,890,886	\$122,245	\$609,911	\$0	\$0	\$28,367,662
19B_655	Louisiana Special Education Center	0	15,980,955	15,000	75,849	0	20,000	16,091,804
19B_657	Louisiana School for Math, Science and the Arts	5,272,308	4,646,740	375,459	231,879	0	85,086	10,611,472
19B_662	Louisiana Educational TV Authority	7,280,712	40,000	2,036,451	147,986	0	0	9,505,149
19B_666	Board of Elementary & Secondary Education	1,192,399	0	1,000	22,526,461	0	0	23,719,860
19B_673	New Orleans Center for the Creative Arts	5,065,721	302,640	0	165,531	0	0	5,533,892
Special S Commis	Schools and sions	\$43,555,760	\$23,861,221	\$2,550,155	\$23,757,617	\$0	\$105,086	\$93,829,839
19D_678	State Activities	\$54,788,092	\$14,967,742	\$7,365,200	\$1,066,570	\$0	\$53,968,073	\$132,155,677
19D_681	Subgrantee Assistance	24,850,927	85,663,519	9,951,903	19,799,617	0	1,311,079,851	1,451,345,817
19D_682	Recovery School District	14,393,700	507,850,802	15,233,703	10,000,000	0	4,301,818	551,780,023
19D_695	Minimum Foundation Program	3,136,731,279	0	0	246,471,018	0	0	3,383,202,297
19D_697	Non-Public Educational Assistance	25,544,467	0	0	0	0	0	25,544,467
19D_699	Special School Districts	12,749,811	2,876,768	0	340,307	0	0	15,966,886
Departm	ent of Education	\$3,269,058,276	\$611,358,831	\$32,550,806	\$277,677,512	\$0	\$1,369,349,742	\$5,559,995,167
19E_610	LA Health Care Services Division	\$64,261,831	\$599,643,014	\$65,788,131	\$0	\$0	\$79,447,612	\$809,140,588
LSU Hea Division	alth Care Services	\$64,261,831	\$599,643,014	\$65,788,131	\$0	\$0	\$79,447,612	\$809,140,588

Agency	Agency Name	General Fund (Direct)	Total Interagency Transfers	Fees and Self- generated Revenues	Statutory Dedications	Interim Emergency Board	Federal Funds	Total Funds
20_451	Local Housing of State Adult Offenders	\$167,581,365	\$0	\$0	\$517,545	\$0	\$0	\$168,098,910
20_452	Local Housing of State Juvenile Offenders	6,512,891	0	0	0	0	0	6,512,891
20_901	Sales Tax Dedications	0	0	0	38,191,341	0	0	38,191,341
20_903	Parish Transportation	0	0	0	46,400,000	0	0	46,400,000
20_905	Interim Emergency Board	0	0	0	40,339	0	0	40,339
20_906	District Attorneys & Assistant District Attorney	27,738,246	0	0	5,450,000	0	0	33,188,246
20_909	Louisiana Health Insurance Association	0	0	0	0	0	0	0
20_923	Corrections Debt Service	2,499,875	0	0	0	0	0	2,499,875
20_924	Video Draw Poker - Local Government Aid	0	0	0	43,454,125	0	0	43,454,125
20_930	Higher Education - Debt Service and Maintenance	32,523,065	0	0	450,000	0	0	32,973,065
20_931	LED Debt Service/State Commitments	13,364,127	0	0	2,254,006	0	0	15,618,133
20_932	Two Percent Fire Insurance Fund	0	0	0	16,766,798	0	0	16,766,798
20_933	Governors Conferences and Interstate Compacts	514,357	0	0	0	0	0	514,357
20_939	Prepaid Wireless Tele 911 Svc	0	0	4,000,000	0	0	0	4,000,000
20_940	Emergency Medical Services-Parishes & Municip	0	0	150,000	0	0	0	150,000
20_941	Agriculture and Forestry - Pass Through Funds	1,747,308	202,090	0	1,936,976	0	3,901,260	7,787,634
20_945	State Aid to Local Government Entities	0	0	1,773,367	7,749,275	0	0	9,522,642
20_950	Judgments	0	0	0	0	0	0	0
20_966	Supplemental Pay to Law Enforcement Personnel	128,383,919	0	0	0	0	0	128,383,919
20_977	DOA - Debt Service and Maintenance	27,625,948	51,851,924	138,034	0	0	0	79,615,906
20_XXX	Funds	64,783,886	0	0	0	0	0	64,783,886
Other Re	equirements	\$473,274,987	\$52,054,014	\$6,061,401	\$163,210,405	\$0	\$3,901,260	\$698,502,067
21_790	Donald J. Thibodaux Training Academy	\$0	\$3,027,255	\$4,414,381	\$0	\$0	\$0	\$7,441,636
21_796	Central Regional Laundry	0	853,920	0	0	0	0	853,920
21_800	Office of Group Benefits	0	412,903	1,239,972,573	0	0	31,500,000	1,271,885,476
21_804	Office of Risk Management	0	198,714,850	16,194,312	2,000,000	0	0	216,909,162
21_805	Administrative Services	0	8,141,421	19,010	0	0	0	8,160,431
21_806	Louisiana Property Assistance	0	927,370	4,700,516	0	0	0	5,627,886
21_807	Federal Property Assistance	0	1,299,072	3,389,696	0	0	0	4,688,768
21_808	Office of Telecommunications Management	0	53,030,489	2,269,010	0	0	0	55,299,499
21_810	Public Safety Services Cafeteria	0	0	0	0	0	0	0
21_811	Prison Enterprises	0	24,591,656	11,257,059	0	0	0	35,848,715
21_829	Office of Aircraft Services	0	1,958,214	59,768	0	0	0	2,017,982
21_860	Clean Water State Revolving Fund	0	0	0	46,000,000	0	0	46,000,000
21_861	Safe Drinking Water Revolving Loan Fund	0	0	0	40,000,000	0	0	40,000,000
	y Appropriations	\$0	\$292,957,150	\$1,282,276,325	\$88,000,000	\$0	\$31,500,000	\$1,694,733,475
22_917	Severance Tax Dedication	\$0	\$0	\$0	\$44,400,000	\$0	\$0	\$44,400,000
22_918	Parish Royalty Fund Payments	0	0	0	47,400,000	0	0	47,400,000
22_919	Highway Fund Number Two Motor Vehicle Tax	0	0	0	11,600,000	0	0	11,600,000

Agency	Agency Name	General Fund (Direct)	Total Interagency Transfers	Fees and Self- generated Revenues	Statutory Dedications	Interim Emergency Board	Federal Funds	Total Funds
22_920	Interim Emergency Fund	4,651,624	0	0	0	0	0	4,651,624
22_921	Revenue Sharing - State	90,000,000	0	0	0	0	0	90,000,000
22_922	General Obligation Debt Service	319,974,007	0	0	0	0	0	319,974,007
Non-Ap Requirer	propriated ments	\$414,625,631	\$0	\$0	\$103,400,000	\$0	\$0	\$518,025,631
23_949	Louisiana Judiciary	\$134,362,434	\$10,670,000	\$10,000	\$9,325,904	\$0	\$0	\$154,368,338
Judicial	Expense	\$134,362,434	\$10,670,000	\$10,000	\$9,325,904	\$0	\$0	\$154,368,338
24_951	House of Representatives	\$27,607,568	\$0	\$0	\$0	\$0	\$0	\$27,607,568
24_952	Senate	18,841,703	0	0	0	0	0	18,841,703
24_954	Legislative Auditor	9,314,823	0	21,419,566	0	0	0	30,734,389
24_955	Legislative Fiscal Office	2,435,877	0	0	0	0	0	2,435,877
24_960	Legislative Budgetary Control Council	8,149,643	0	0	6,795,227	0	0	14,944,870
24_962	Louisiana State Law Institute	1,033,509	0	0	0	0	0	1,033,509
Legislati	ive Expense	\$67,383,123	\$0	\$21,419,566	\$6,795,227	\$0	\$0	\$95,597,916
25_950	Special Acts / Judgments	\$0	\$0	\$0	\$0	\$0	\$0	\$0
Special A	Acts Expense	\$0	\$0	\$0	\$0	\$0	\$0	\$0
26_115	Facility Planning and Control	\$0	\$0	\$6,663,000	\$7,374,060	\$0	\$26,145,221	\$40,182,281
26_279	DOTD-Capital Outlay/ Non-State	0	54,177,455	20,600,000	809,745,975	0	5,250,000	889,773,430
Capital	Outlay	\$0	\$54,177,455	\$27,263,000	\$817,120,035	\$0	\$31,395,221	\$929,955,711
Grand T	otal	\$8,288,833,837	\$3,166,738,439	\$3,260,005,443	\$3,793,550,819	\$0	\$10,983,139,414	\$29,492,267,952

# COMPARISON OF EXISTING OPERATING BUDGET TO RECOMMENDED - SUMMARY BY MOF

#### COMPARISON: Fiscal Year 2010 - 2011 Budgeted To Fiscal Year 2011 - 2012 Executive Budget (Totals Including Additional Funding Related to Hurricane Disaster Recovery) (Inclusive of Contingencies) (Exclusive of Double Counts)

	As of 12/01/2010 Budgeted <u>2010 - 2011</u>	Executive Budget <u>2011 - 2012</u>	Executive Budget Over/(Under) <u>Budgeted</u>	Percent Of <u>Change</u>
GENERAL FUND, DIRECT	\$7,735.5	\$8,264.2	\$528.7	6.84%
GENERAL FUND BY:				
FEES AND SELF-GENERATED REVENUES	\$1,722.1	\$1,959.2	\$237.1	13.77%
STATUTORY DEDICATIONS	\$4,675.0	\$3,731.9	(\$943.1)	-20.17%
INTERIM EMERGENCY BOARD	\$1.1	\$.0	(\$1.1)	-100.00%
TOTAL STATE FUNDS	\$14,133.7	\$13,955.3	(\$178.3)	-1.26%
FEDERAL FUNDS	\$11,921.4	\$10,975.0	(\$946.3)	-7.94%
GRAND TOTAL	\$26,055.0	\$24,930.4	(\$1,124.6)	-4.32%
TOTAL POSITIONS	82,208	72,109	(10,099)	-12.28%

NOTE: POSITIONS ARE AUTHORIZED, NOT FILLED POSITIONS. FOR HIGHER EDUCATION, 6,004 T.O. WHICH ARE FUNDED FROM 100% RESTRICTED FUNDS ARE NOW REFLECTED AS OFF-BUDGET POSITIONS FOR FY12. DOLLAR AMOUNTS ARE REPRESENTED IN MILLIONS

Total Double Counts				
Ancillary Self-Generated	\$1,203,883,167	\$1,282,276,325	\$78,393,158	6.51%
Legislative Ancillary Enterprise Fund	\$350,000	\$350,000	\$0	0.00%
Legislative Auditor Fees	\$14,760,751	\$14,095,831	(\$664,920)	-4.50%
Louisiana Public Defender Fund	\$31,950,129	\$31,678,460	(\$271,669)	-0.85%
Indigent Parent Representation Fund	\$979,680	\$856,982	(\$122,698)	- 12.52%
Indigent Parent Representation Fund	\$359,906	\$359,906	\$0	0.00%
LA Interoperability Communications Fund	\$9,414,489	\$9,128,553	(\$285,936)	-3.04%
DNA Testing Post-Conviction Relief for Indigents Fund	\$28,500	\$0	(\$28,500)	-100.00%
Academic Improvement Fund	\$5,033,251	\$9,470,233	\$4,436,982	88.15%
Rapid Response Fund	\$5,000,000	\$0	(\$5,000,000)	-100.00%
Interim Emergency Board - 20-905	\$40,548	\$40,339	(\$209)	-0.52%
Interim Emergency Board Appropriations	\$40,000	\$0	(\$40,000)	-100.00%
Interagency Transfers	\$3,838,793,023	\$3,166,738,439	(\$672,054,584)	- 17.51%
Total Double Counts	\$5,110,633,444	\$4,514,995,068	(\$595,638,376)	-11.65%



This page has been intentionally left blank.

# COMPARISON OF EXISTING OPERATING BUDGET TO RECOMMENDED

Department Name	Existing Operating Budget as of 12/1/10	Recommended FY 2011-2012	Over/Under EOB	Percent of Change
Executive Department	\$144,893,938	\$142,508,285	(\$2,385,653)	-1.65
Department of Veterans Affairs	7,780,946	5,471,734	(2,309,212)	-29.68
Secretary of State	28,852,798	49,870,463	21,017,665	72.84
Office of the Attorney General	8,002,466	12,443,295	4,440,829	55.49
Lieutenant Governor	433,922	1,530,638	1,096,716	252.74
State Treasurer	0	0	0	—
Public Service Commission	0	0	0	_
Agriculture and Forestry	16,707,363	28,321,197	11,613,834	69.51
Commissioner of Insurance	0	0	0	—
Department of Economic Development	21,531,396	13,288,284	(8,243,112)	-38.28
Department of Culture Recreation and Tourism	27,053,560	37,769,725	10,716,165	39.61
Department of Transportation and Development	139,811	0	(139,811)	-100.00
Corrections Services	455,396,966	434,725,661	(20,671,305)	-4.54
Public Safety Services	17,762,333	4,893,150	(12,869,183)	-72.45
Youth Services	132,503,192	117,173,389	(15,329,803)	-11.57
Department of Health and Hospitals	1,102,263,115	1,730,772,715	628,509,600	57.02
Department of Children and Family Services	191,490,935	133,360,446	(58,130,489)	-30.36
Department of Natural Resources	0	5,128,041	5,128,041	—
Department of Revenue	0	8,464,735	8,464,735	—
Department of Environmental Quality	0	250,000	250,000	_
Louisiana Workforce Commission	8,558,722	8,239,768	(318,954)	-3.73
Department of Wildlife and Fisheries	0	0	0	_
Department of Civil Service	4,676,298	4,645,577	(30,721)	-0.66
Retirement Systems	1,761,453	0	(1,761,453)	-100.00
Higher Education	1,074,268,076	1,083,454,692	9,186,616	0.86
Special Schools and Commissions	43,930,717	43,555,760	(374,957)	-0.85
Department of Education	3,245,240,601	3,269,058,276	23,817,675	0.73
LSU Health Care Services Division	77,600,361	64,261,831	(13,338,530)	-17.19
Other Requirements	495,149,037	473,274,987	(21,874,050)	-4.42
Total General Operating Appropriation	\$7,105,998,006	\$7,672,462,649	\$566,464,643	7.97

## State General Fund - General Operating Appropriations

Department Name	Existing Operating Budget as of 12/1/10	Recommended FY 2011-2012	Over/Under EOB	Percent of Change
Ancillary Appropriations	\$754,500	\$0	(\$754,500)	-100.00
Non-Appropriated Requirements	426,991,041	414,625,631	(12,365,410)	-2.90
Judicial Expense	134,362,434	134,362,434	0	0.00
Legislative Expense	67,383,123	67,383,123	0	0.00
Special Acts Expense	0	0	0	—
Capital Outlay	0	0	0	—
Total State Appropriation	\$7,735,489,104	\$8,288,833,837	\$553,344,733	7.15

### State General Fund - Other Appropriations

Department Name	Existing Operating Budget as of 12/1/10	Recommended FY 2011-2012	Over/Under EOB	Percent of Change
Executive Department	\$4,585,332,211	\$3,804,015,321	(\$781,316,890)	-17.04
Department of Veterans Affairs	49,760,550	53,879,388	4,118,838	8.28
Secretary of State	81,032,129	81,066,696	34,567	0.04
Office of the Attorney General	82,663,413	54,301,659	(28,361,754)	-34.31
Lieutenant Governor	8,934,887	8,788,093	(146,794)	-1.64
State Treasurer	12,598,613	12,718,272	119,659	0.95
Public Service Commission	10,068,080	9,681,575	(386,505)	-3.84
Agriculture and Forestry	76,164,860	77,989,867	1,825,007	2.40
Commissioner of Insurance	31,959,673	33,476,973	1,517,300	4.75
Department of Economic Development	97,941,757	53,215,723	(44,726,034)	-45.67
Department of Culture Recreation and Tourism	104,381,117	86,061,865	(18,319,252)	-17.55
Department of Transportation and Development	559,232,223	536,329,553	(22,902,670)	-4.10
Corrections Services	506,780,512	495,227,813	(11,552,699)	-2.28
Public Safety Services	670,898,323	381,169,329	(289,728,994)	-43.19
Youth Services	152,144,636	138,689,289	(13,455,347)	-8.84
Department of Health and Hospitals	8,277,167,563	8,134,313,312	(142,854,251)	-1.73
Department of Children and Family Services	1,003,830,728	918,288,199	(85,542,529)	-8.52
Department of Natural Resources	265,026,309	202,760,727	(62,265,582)	-23.49
Department of Revenue	96,871,685	96,840,096	(31,589)	-0.03
Department of Environmental Quality	152,971,291	132,241,550	(20,729,741)	-13.55
Louisiana Workforce Commission	320,314,772	283,212,449	(37,102,323)	-11.58
Department of Wildlife and Fisheries	214,323,060	200,310,136	(14,012,924)	-6.54
Department of Civil Service	21,267,152	24,382,756	3,115,604	14.65
Retirement Systems	1,761,453	0	(1,761,453)	-100.00
Higher Education	2,959,156,543	3,119,158,579	160,002,036	5.41
Special Schools and Commissions	108,881,483	93,829,839	(15,051,644)	-13.82
Department of Education	5,715,418,433	5,559,995,167	(155,423,266)	-2.72
LSU Health Care Services Division	918,641,008	809,140,588	(109,500,420)	-11.92
Other Requirements	732,793,182	698,502,067	(34,291,115)	-4.68
Total General Operating Appropriation	\$27,818,317,646	\$26,099,586,881	(\$1,718,730,765)	-6.18

## Total Means of Financing - General Operating Appropriations

Department Name	Existing Operating Budget as of 12/1/10	Recommended FY 2011-2012	Over/Under EOB	Percent of Change
Ancillary Appropriations	\$1,628,455,489	\$1,694,733,475	\$66,277,986	4.07
Non-Appropriated Requirements	523,891,041	518,025,631	(5,865,410)	-1.12
Judicial Expense	154,368,338	154,368,338	0	0.00
Legislative Expense	95,597,916	95,597,916	0	0.00
Special Acts Expense	0	0	0	—
Capital Outlay	945,022,381	929,955,711	(15,066,670)	-1.59
Total State Appropriation	\$31,165,652,811	\$29,492,267,952	(\$1,673,384,859)	-5.37

### Total Means of Financing - Other Appropriations

A Summary of EOB Authorized T.O. Compared to Recommended T.O. for the Executive Budget							ve Budget
	Positions EOB	Total	Total	Positions Moved From		Net	Recommended
DEPARTMENT NAME	as of	Positions	Positions	Other	Positions	Positions	Over/(Under) Exist. Op.
	12/01/2010		Transferred	Charges	Added	Recomm.	Budget
	T			1			
Executive	2,312	(53)	(6)	0	4	2,257	(55)
Veterans Affairs	825	0	0	0	5	830	5
State	335	(18)	0	0	0	317	(18)
Justice	503	(23)	0	0	0	480	(23)
Lt. Governor	11	(4)	0	0	0	7	(4)
Treasury	61	(2)	0	0	0	59	(2)
Public Service	97	0	0	0	0	97	0
Agriculture & Forestry	685	(41)	0	0	0	644	(41)
Insurance	267	(2)	0	0	0	265	(2)
Economic Development	128	(4)	0	0	0	124	(4)
Culture, Rec. & Tourism	694	(73)	0	0	8	629	(65)
D. O. T. D.	4,524	(30)	0	0	0	4,494	(30)
Corrections	5,761	(894)	(24)	0	0	4,843	(918)
Public Safety	2,862	(210)	26	0	0	2,678	(184)
Youth Development Svcs.	1,111	(38)	(20)	0	0	1,053	(58)
Health & Hospitals	9,398	(934)	(16)	0	5	8,453	(945)
Children and Family Svcs.	4,395	(307)	(6)	0	0	4,082	(313)
Natural Resources	380	0	0	0	0	380	0
Revenue	820	(18)	0	0	0	802	(18)
Environmental Quality	847	(42)	0	0	0	805	(42)
Labor	1,219	(28)	0	0	0	1,191	(28)
Wildlife & Fisheries	775	0	0	0	0	775	0
Civil Service	189	0	22	0	1	212	23
Retirement Systems	0	0	0	0	0	0	0
Higher Education *	34,569	(862)	(6,004)	0	0	27,703	(6,866)
Other Education	774	(29)	0	0	5	750	(24)
Dept. of Education	682	(28)	0	0	0	654	(28)
Health Care Services Div.	7,215	(286)	0	0	0	6,929	(286)
Other Requirements	0	0	0	0	0	0	0
GENERAL APP. BILL	81,439	(3,926)	(6,028)	0	28	71,513	(9,926)
Ancillary	769	(197)	24	0	0	596	(173)
Non-Appropriated	0	0	0	0	0	0	0
Judical App. Bill	0	0	0	0	0	0	0
Legislative App. BIII	0	0	0	0	0	0	0
Special Acts	0	0	0	0	0	0	0
Capital Outlay	0	0	0	0	0	0	0
T OT AL STATE	82,208	(4,123)			28	72,109	(10,099)
* For Higher Education, 6,00	4 T.O. which	are fund ed fr	om 100% rest	tricted funds a	re now reflec	ted as off-b	udget

# **Position Analysis**

\* For Higher Education, 6,004 T.O. which are funded from 100% restricted funds are now reflected as off-budget positions for FY12.



This page has been intentionally left blank.

# COMPARISON OF EXISTING OPERATING BUDGET TO RECOMMENDED BY FUNCTIONAL AREA

## **Explanation of Functional Area**

(List of Examples)

**Business and Infrastructure** includes: Economic Development; Culture, Recreation and Tourism; Louisiana Tax Commission; Louisiana Stadium and Exposition District; Louisiana State Racing Commission; Office of Financial Institutions; Public Service Commission; Louisiana Workforce Commission; Commissioner of Insurance; Transportation and Development; Capital Outlay; Sales Tax Dedications; Parish Transportation; and Clean Water State Revolving Fund.

**Education** includes: Department of Education; Higher Education; Special Schools and Commissions; and Higher Education Debt Service.

**Environment and Natural Resources** includes: Office of Coastal Protection and Restoration; Environmental Quality; Natural Resources; Wildlife and Fisheries; Agriculture and Forestry; and Agriculture and Forestry - Pass Through Funds.

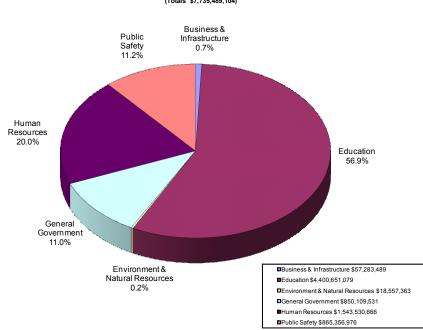
**General Government** includes: Executive Office; Office of Indian Affairs; Office of the Inspector General; Division of Administration (and related Ancillary agencies and DOA Debt Service and Maintenance); Ethics Administration; Division of Administrative Law; Public Defender Board; Board of Tax Appeals; Secretary of State; Lieutenant Governor; State Treasurer; Department of Revenue; Civil Service (except agencies listed in Public Safety); Retirement Systems; Interim Emergency Board; Video Draw Poker - Local Government Aid; Office of Group Benefits; Office of Risk Management; Administrative (Ancillary) Services; Louisiana Property Assistance; Federal Property Assistance; Office of Aircraft Services; Governor's Conferences and Interstate Compacts; Office of Telecommunications Management; Prepaid Wireless Tele 911 Service; State Aid to Local Government Entities; Non-Appropriated Requirements; Judicial Expense; Legislative Expense; Judgments; and Special Acts.

**Human Resources** includes: Health and Hospitals (and related Ancillary agencies); Children and Family Services; Louisiana State University Medical Center Health Care Services Division; Central Regional Laundry; Mental Health Advocacy Service; Office of Women's Policy; Office of Elderly Affairs; Veterans' Affairs; and Safe Drinking Water Revolving Loan Fund.

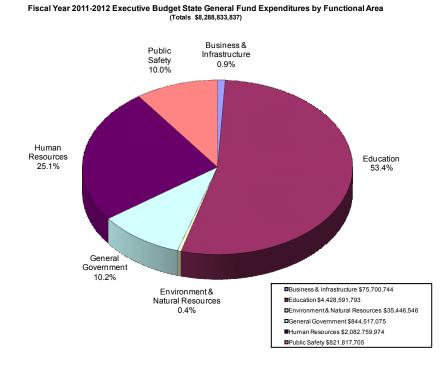
**Public Safety** includes: Corrections Services; Local Housing of State Adult Offenders; Youth Services; Local Housing of State Juvenile Offenders; Corrections Debt Service; Prison Enterprises; Public Safety Services (and related Ancillary agencies); Donald J. Thibodaux Training Academy; Public Safety Services Cafeteria; Governor's Office of Homeland Security and Emergency Preparedness; Military Affairs; Office of the Attorney General; District Attorneys & Assistant District Attorneys; Supplemental Pay to Law Enforcement Personnel; Louisiana Commission on Law Enforcement; Municipal Fire and Police Civil Service; State Police Commission; Two Percent Fire Insurance Fund; and Emergency Medical Services - Parishes & Municipalities.

Note: Some departments and agencies encompass programs and activities that could be assigned to more than one functional area. Therefore, some of the assignments above do not follow strict budget schedule groupings but instead reflect primary mission or purpose of a department or agency.

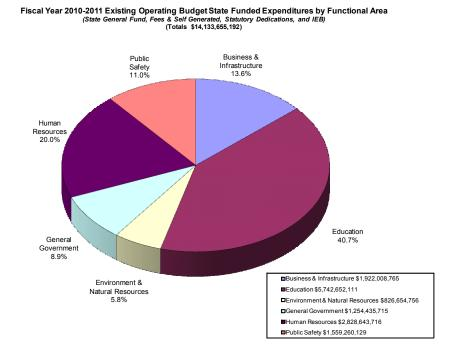
## FY 2010-2011 EOB State General Fund Expenditures by Functional Area



FY 2011-2012 Recommended State General Fund Expenditures by Functional Area

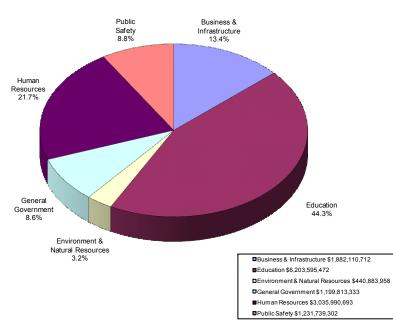


Fiscal Year 2010-2011 Existing Operating Budget State General Fund Expenditures by Functional Area (Totals \$7,735,489,104)

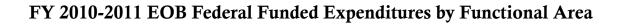


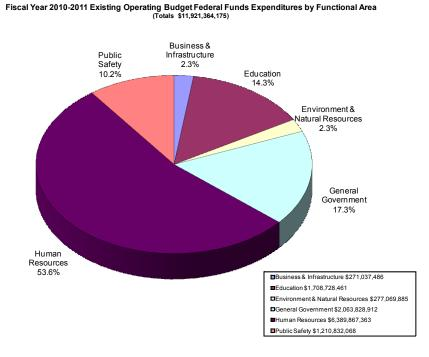
FY 2010-2011 EOB State Funded Expenditures by Functional Area

## FY 2011-2012 Recommended State Funded Expenditures by Functional Area

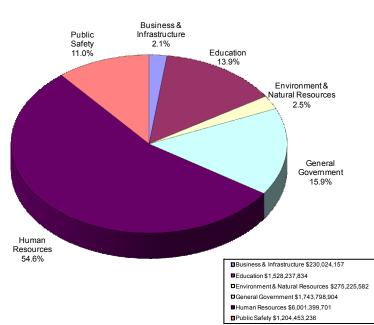


Fiscal Year 2011-2012 Executive Budget State Funded Expenditures by Functional Area (State General Fund, Fees & Self Generated, Statutory Dedications, and IEB) (Totals \$13,994,133,470)

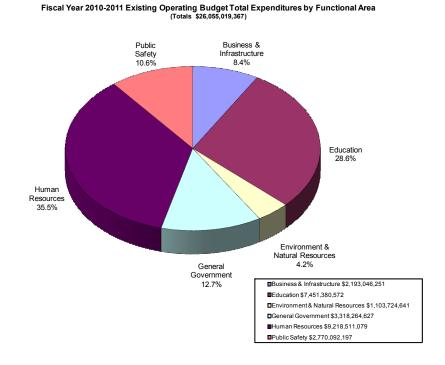




FY 2011-2012 Recommended Federal Funded Expenditures by Functional Area

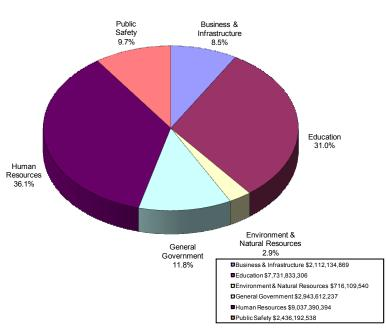


Fiscal Year 2011-2012 Executive Budget Federal Funds Expenditures by Functional Area (Totals \$10,983,139,414)



## FY 2010-2011 EOB Total Expenditures by Functional Area

## FY 2011-2012 Recommended Total Expenditures by Functional Area

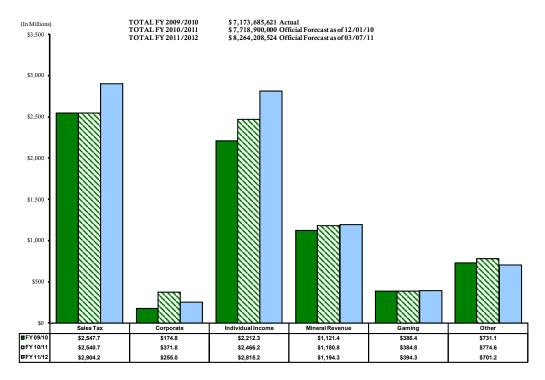


Fiscal Year 2011-2012 Executive Budget Total Expenditures by Functional Area (Totals \$24,977,272,884) This page has been intentionally left blank.

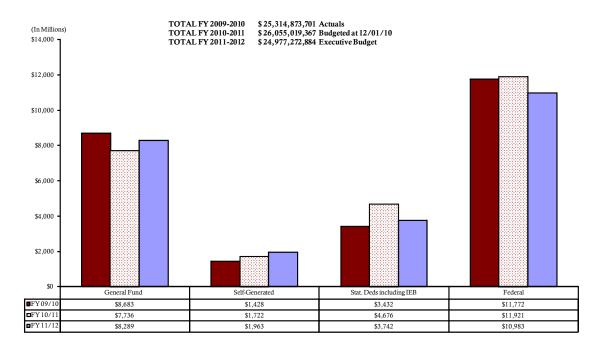


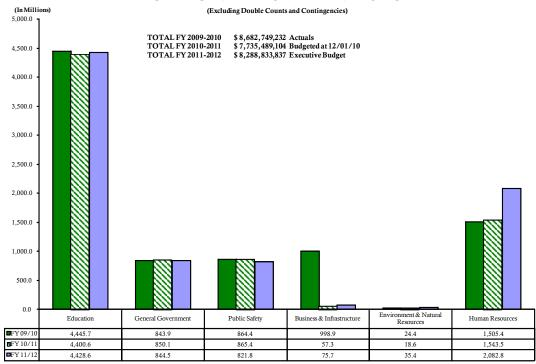
# **HISTORICAL TRENDS**

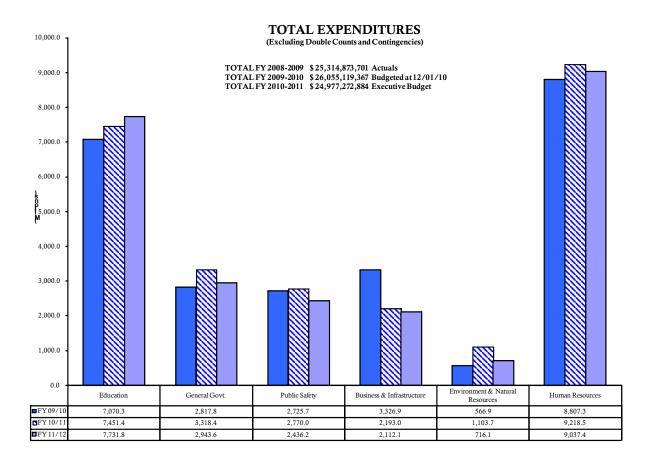
#### STATE GENERAL FUND REVENUE



#### TOTAL MEANS OF FINANCING (Excluding Double Counts and Contingencies)







#### STATE GENERAL FUND EXPENDITURES

# PART TWO:

# EXECUTIVE BUDGET RECOMMENDATION BY SCHEDULE

This page has been intentionally left blank.



Schedule 01 - Executive Department includes 17 budget units: Executive Office,Office of Indian Affairs,Office of Inspector General,Mental Health Advocacy Service,Louisiana Tax Commission,Division of Administration,Office of Coastal Protection and Restoration,Office of Homeland Security & Emergency Prep,Department of Military Affairs,Office on Women's Policy,Louisiana Public Defender Board,Louisiana Stadium and Exposition District,Board of Tax Appeals,Louisiana Commission on Law Enforcement,Office of Elderly Affairs,Louisiana State Racing Commission, and Office of Financial Institutions.

Means of Financing & Table of Organization	Existing Operating Budget as of 12/1/10	Recommended FY 2011-2012	Over/Under EOB
General Fund (Direct)	\$144,893,938	\$142,508,285	(\$2,385,653)
Total Interagency Transfers	491,859,922	458,201,356	(33,658,566)
Fees and Self-generated Revenues	112,488,260	119,140,135	6,651,875
Statutory Dedications	589,102,157	199,426,304	(389,675,853)
Interim Emergency Board	799,468	0	(799,468)
Federal Funds	3,246,188,466	2,884,739,241	(361,449,225)
Total	\$4,585,332,211	\$3,804,015,321	(\$781,316,890)
T. O.	2,312	2,257	(55)

#### **Executive Department**

Comparison of Budgeted to Total Recommended

## 01\_100 — Executive Office

Comparison of Budgeted to Total Recommended

Means of Financing & Table of Organization	Existing Operating Budget as of 12/1/10	Recommended FY 2011-2012	Over/Under EOB
General Fund (Direct)	\$7,220,581	\$6,863,718	(\$356,863)
Total Interagency Transfers	9,804,529	9,891,934	87,405
Fees and Self-generated Revenues	2,595,088	2,599,053	3,965
Statutory Dedications	334,000	355,609	21,609
Interim Emergency Board	0	0	0
Federal Funds	1,755,746	1,761,954	6,208
Total	\$21,709,944	\$21,472,268	(\$237,676)
Т. О.	83	83	0

#### BUDGET HIGHLIGHTS:

- The FY 2011-2012 Executive Budget level of funding is \$21.47 million, a 1.09% decrease from the FY 2010-2011 Existing Operating Budget (EOB).
  - FY 2011-2012 State General Fund (Direct) level of funding is \$6.86 million, a 4.94% decrease from FY 2010-2011 EOB.
  - Authorized (Appropriated) Table of Organization Full Time Equivalents (T.O. FTEs) is 83.
- A supplementary recommendation of \$148,030, from the Overcollections Fund, is included in the Total Recommended amounts for this agency, contingent upon the legislative approval of transfer of fund balances, not including the sale of correctional facilities, delineated in the funds bill to the Overcollections Fund in the amount of \$341,524,780. To the extent that the additional revenues incorporated for appropriation from these sources are not sufficient to fully fund all of the supplementary budget recommendations designated from these sources, such supplementary budget recommendations, including this appropriation, shall be funded on a pro rata basis. See Preamble Section 18 C(2).

#### PERFORMANCE INDICATORS:

#### 01\_100 – Executive Office

Performance Indicator	EOB Standard as of 12/01/2010	Recommended FY 2011-2012	Over/Under EOB
Percentage of constituent calls to the Governor's Office of Disability Affairs returned within three business days	100%	100%	0%
Percentage of cases brought before the Louisiana Commission on Human Rights resolved within 365 days	50%	50%	0%

## 01\_101 — Office of Indian Affairs

Comparison of Budgeted to Total Recommended

Means of Financing & Table of Organization	Existing Operating Budget as of 12/1/10	Recommended FY 2011-2012	Over/Under EOB
General Fund (Direct)	\$76,473	\$0	(\$76,473)
Total Interagency Transfers	0	0	0
Fees and Self-generated Revenues	7,200	7,200	0
Statutory Dedications	1,281,329	1,281,329	0
Interim Emergency Board	0	0	0
Federal Funds	0	0	0
Total	\$1,365,002	\$1,288,529	(\$76,473)
Т. О.	1	1	0

#### BUDGET HIGHLIGHTS:

• The FY 2011-2012 Executive Budget level of funding of \$1.29 million represents a 5.60% reduction under the FY 2010-2011 Existing Operating Budget.

#### PERFORMANCE INDICATORS:

#### 01\_101 – Office of Indian Affairs

Performance Indicator	EOB Standard as of 12/01/2010	Recommended FY 2011-2012	Over/Under EOB
Percentage of tribes with active, updated Emergency Preparedness Plans	50%	50%	0%
Percentage of tribes who indicate a high level of satisfaction with trainings/ workshops	70%	70%	0%
Percentage of Indian youth who help promote and implement a tribal anti- drug and alcohol campaign as a result of participation in the Youth Leadership Camp	50%	50%	0%

## 01\_102 — Office of Inspector General

Means of Financing & Table of Organization	Existing Operating Budget as of 12/1/10	Recommended FY 2011-2012	Over/Under EOB
General Fund (Direct)	\$1,736,051	\$1,792,598	\$56,547
Total Interagency Transfers	48,000	0	(48,000)
Fees and Self-generated Revenues	0	0	0
Statutory Dedications	0	24,181	24,181
Interim Emergency Board	0	0	0
Federal Funds	5,330	5,330	0
Total	\$1,789,381	\$1,822,109	\$32,728
Т. О.	16	15	(1)

Comparison of Budgeted to Total Recommended

- The FY 2011-2012 Executive Budget level of funding of \$1.82 million represents a 1.83% increase in total means of financing over the FY 2010-2011 Existing Operating Budget, and eliminates one Authorized (Appropriated) Table of Organization Full Time Equivalent (T.O. FTE) per the annualization of Executive Order BJ 2010-20.
- A supplementary recommendation of \$24,181, from the Overcollections Fund, is included in the Total Recommended amounts for this agency, contingent upon the legislative approval of transfer of fund balances, not including the sale of correctional facilities, delineated in the funds bill to the Overcollections Fund in the amount of \$341,524,780. To the extent that the additional revenues incorporated for appropriation from these

#### PERFORMANCE INDICATORS:

Performance Indicator	EOB Standard as of 12/01/2010	Recommended FY 2011-2012	Over/Under EOB
Percentage of dollars identified as fraud and waste as compared to the OIG budget	100%	100%	0%
Percentage of cases with fieldwork completed within 12 months from the date opened	80%	80%	0%
Percentage of complaints with a final disposition determined within 30 days of receipt	90%	90%	0%

#### 01\_102 – Office of Inspector General

## 01\_103 — Mental Health Advocacy Service

Means of Financing & Table of Organization	Existing Operating Budget as of 12/1/10	Recommended FY 2011-2012	Over/Under EOB
General Fund (Direct)	\$2,223,593	\$2,481,141	\$257,548
Total Interagency Transfers	174,555	174,555	0
Fees and Self-generated Revenues	0	0	0
Statutory Dedications	359,906	403,746	43,840
Interim Emergency Board	0	0	0
Federal Funds	0	0	0
Total	\$2,758,054	\$3,059,442	\$301,388
Т. О.	34	34	0

Comparison of Budgeted to Total Recommended

- The FY 2011-2012 Executive Budget level of funding of \$3.06 million represents a 10.93% increase over the FY 2010-2011 Existing Operating Budget.
- A supplementary recommendation of \$43,840, from the Overcollections Fund, is included in the Total Recommended amounts for this agency, contingent upon the legislative approval of transfer of fund balances, not including the sale of correctional facilities, delineated in the funds bill to the Overcollections Fund in the amount of \$341,524,780. To the extent that the additional revenues incorporated for appropriation from these

#### PERFORMANCE INDICATORS:

#### 01\_103 - Mental Health Advocacy Service

Performance Indicator	EOB Standard as of 12/01/2010	Recommended FY 2011-2012	Over/Under EOB
Percentage of commitment cases where patient is discharged, diverted to less restrictive setting, or committed short-term	54%	54%	0%
Percentage of commitment cases settled before trial	46%	46%	0%
Percentage of Child Advocacy Program clients who receive legal representation by specialized attorneys trained in locating safe, community- based resources	100%	100%	0%

## 01\_106 — Louisiana Tax Commission

Means of Financing & Table of Organization	Existing Operating Budget as of 12/1/10	Recommended FY 2011-2012	Over/Under EOB
General Fund (Direct)	\$0	\$3,038,840	\$3,038,840
Total Interagency Transfers	3,042,984	0	(3,042,984)
Fees and Self-generated Revenues	0	0	0
Statutory Dedications	490,976	825,176	334,200
Interim Emergency Board	0	0	0
Federal Funds	0	0	0
Total	\$3,533,960	\$3,864,016	\$330,056
Т. О.	36	36	0

Comparison of Budgeted to Total Recommended

- The FY 2011-2012 Executive Budget level of funding of \$3.86 million represents a 9.34% increase over the FY 2010-2011 Existing Operating Budget.
  - Act 573 of the 2010 Regular Session of the Legislature moved the Louisiana Tax Commission from the Department of Revenue to the Executive Department.
  - FY 2011-2012 funding includes a means of financing substitution which replaces Interagency Transfers in the amount of \$3.04 million from the Department of Revenue.
- A supplementary recommendation of \$79,909, from the Overcollections Fund, is included in the Total Recommended amounts for this agency, contingent upon the legislative approval of transfer of fund balances, not including the sale of correctional facilities, delineated in the funds bill to the Overcollections Fund in the amount of \$341,524,780. To the extent that the additional revenues incorporated for appropriation from these

#### PERFORMANCE INDICATORS:

Performance Indicator	EOB Standard as of 12/01/2010	Recommended FY 2011-2012	Over/Under EOB
Percentage of protest hearings completed within the tax year in which the protest was filed	100%	100%	0%
Percentage of tax rolls certified before November 15 <sup>th</sup> of each year	100%	100%	0%
Percentage of public utility companies appraised and assessed	100%	100%	0%

#### 01\_106 – Louisiana Tax Commission

## 01\_107 — Division of Administration

Means of Financing & Table of Organization	Existing Operating Budget as of 12/1/10	Recommended FY 2011-2012	Over/Under EOB
General Fund (Direct)	\$62,809,495	\$62,071,478	(\$738,017)
Total Interagency Transfers	336,730,890	334,739,453	(1,991,437)
Fees and Self-generated Revenues	39,072,885	32,515,606	(6,557,279)
Statutory Dedications	24,637,959	2,005,646	(22,632,313)
Interim Emergency Board	0	0	0
Federal Funds	2,055,468,141	1,703,511,618	(351,956,523)
Total	\$2,518,719,370	\$2,134,843,801	(\$383,875,569)
Т. О.	739	724	(15)

Comparison of Budgeted to Total Recommended

#### BUDGET HIGHLIGHTS:

- The FY 2011-2012 level of funding of \$2.13 billion represents a 15.24% decrease under the FY 2010-2011 Existing Operating Budget. These changes include:
  - 91.86% decrease in Statutory Dedications due to non-recurring carryforwards that includes the Overcollections Fund in the amount of \$17.17 million and the Community Water Enrichment Fund in the amount of \$6.47 million.
  - 17.12% decrease in Federal Funds in the amount of \$354.05 million due to non-recurring funding associated with the State Fiscal Stabilization Fund as funded by the American Recovery and Reinvestment Act (ARRA) of 2009.
  - 16.78% decrease in Fees and Self-generated Revenues resulting from a means of financing substitution for the Office of State Buildings (OSB) due to retired debt of Series 1999 Bonds for buildings included in the Office of Facilities Corporation's (OFC) rent schedule. These buildings are now included in OSB's maintenance schedule.
- The FY 2010-2011 midyear reduction, as authorized by Executive Order BJ 2010-20, was annualized. This was realized through cost saving measures from projected utility savings, travel, and other operating expenses. Included in this reduction is:
  - \$5.06 million in State General Fund (Direct).
  - Fifteen Authorized (Appropriated) Table of Organization Full Time Equivalents (T.O. FTEs).
- A supplementary recommendation of \$765,646, from the Overcollections Fund, is included in the Total Recommended amounts for this agency, contingent upon the legislative approval of transfer of fund balances, not including the sale of correctional facilities, delineated in the funds bill to the Overcollections Fund in the amount of \$341,524,780. To the extent that the additional revenues incorporated for appropriation from these sources are not sufficient to fully fund all of the supplementary budget recommendations designated from these sources, such supplementary budget recommendations, including this appropriation, shall be funded on a pro rata basis. See Preamble Section 18 C(2).

#### PERFORMANCE INDICATORS:

#### 01\_107 – Division of Administration

Performance Indicator	EOB Standard as of 12/01/2010	Recommended FY 2011-2012	Over/Under EOB
Repeat major findings of the Comprehensive Annual Financial Report (CAFR) from Legislative Auditor	0	0	0
Percentage of annual Community Development Block Grant allocation obligated within twelve months of receipt	95%	95%	0%
Percentage of contracts/amendments approved within three weeks	80%	80%	0%

## 01\_109 — Office of Coastal Protection and Restoration

Means of Financing & Table of Organization	Existing Operating Budget as of 12/1/10	Recommended FY 2011-2012	Over/Under EOB
General Fund (Direct)	\$0	\$0	\$0
Total Interagency Transfers	99,430,082	89,427,367	(10,002,715)
Fees and Self-generated Revenues	20,000	20,000	0
Statutory Dedications	476,949,361	116,712,342	(360,237,019)
Interim Emergency Board	0	0	0
Federal Funds	0	0	0
Total	\$576,399,443	\$206,159,709	(\$370,239,734)
Т. О.	155	157	2

Comparison of Budgeted to Total Recommended

#### **BUDGET HIGHLIGHTS:**

- The FY 2011-2012 Executive Budget level of funding is \$206.16 million, a 64.23% decrease from the FY 2010-2011 Existing Operating Budget (EOB).
  - Authorized (Appropriated) Table of Organization Full Time Equivalents (T.O. FTEs) is 157, an increase of two T.O. FTEs from EOB.
- Significant changes include:
  - A decrease of \$360.00 million in Statutory Dedications Oil Spill Contingency Fund for non-recurred expenditures related to the Barrier Island Project.
  - A decrease of \$10.00 million in Interagency Transfers associated with reimbursements from the Department of Public Safety for expenses incurred as a result of the Deepwater Horizon event.

#### PERFORMANCE INDICATORS:

#### 01\_109 – Office of Coastal Protection and Restoration

Performance Indicator	EOB Standard as of 12/01/2010	Recommended FY 2011-2012	Over/Under EOB
Acres directly benefited by projects constructed	9,016	10,323	1,307
Percentage of acres benefited coast wide compared to total potential acres projected by the annual plan	75%	100%	25%
Percentage of miles of levees improved compared to the total potential miles of levees improved projected annually	82%	82%	0%

## 01\_111 — Office of Homeland Security & Emergency Prep

Means of Financing & Table of Organization	Existing Operating Budget as of 12/1/10	Recommended FY 2011-2012	Over/Under EOB
General Fund (Direct)	\$9,203,137	\$5,842,835	(\$3,360,302)
Total Interagency Transfers	18,331,560	9,439,336	(8,892,224)
Fees and Self-generated Revenues	261,770	230,095	(31,675)
Statutory Dedications	26,554,380	9,453,742	(17,100,638)
Interim Emergency Board	799,468	0	(799,468)
Federal Funds	1,098,162,939	1,095,057,673	(3,105,266)
Total	\$1,153,313,254	\$1,120,023,681	(\$33,289,573)
Т. О.	164	122	(42)

Comparison of Budgeted to Total Recommended

- The FY 2011-2012 Executive Budget level of funding is \$1.12 billion, a 2.89% decrease from the FY 2010-2011 Existing Operating Budget (EOB).
  - FY 2011-2012 State General Fund (Direct) level of funding is \$5.84 million, a 36.51% decrease from EOB.
  - Authorized (Appropriated) Table of Organization Full Time Equivalents (T.O. FTEs) is 122, a decrease of 42 T.O. FTEs from EOB.
- Significant changes include:
  - A decrease of \$18.23 million in total Means of Financing (MOF) (\$293,000 is State General Fund) for nonrecurred carryforward expenditures and bona fide obligations encumbered in FY 2009-2010 that were not received or could not be completed prior to June 30, 2010.
  - A decrease of \$10.27 million in Interagency Transfers for one-time funding received from the Division of Administration – Office of Community Development/Disaster Recovery Unit (OCD/DRU) for use in the Interoperable Communications Infrastructure Program. FY 2010-2011 funding of \$13.67 million represents the first year portion of a \$17.10 million Community Development Block Grant (CDBG) received through OCD/DRU from the federal Housing and Urban Development (HUD) agency. The remaining \$3.41 million in grant funding is budgeted for FY 2011-2012.
  - A decrease of \$4.64 million in Interagency Transfers for non-recurred funds received from the Department of Public Safety for expenses related to the Deepwater Horizon Event.
  - A decrease of \$2.80 million in total MOF (\$286,000 is State General Fund) associated with a reduction in expenditures due to efficiencies and cost saving measures undertaken by the agency.
  - A decrease of \$1.72 million in total MOF (\$1.31 million is State General Fund) associated with the reduction of 29 T.O. FTEs.
  - A decrease of \$1.11 million in State General Fund and four T.O. FTEs associated with the annualization of midyear reductions resulting from Executive Order BJ 2010-20 Executive Branch Expenditure Reductions.
  - A decrease of \$403,306 in total MOF (\$218,173 in State General Fund) and nine T.O. FTEs associated with the consolidation of the Information Technology and Human Resources functions of GOHSEP with the Department of Public Safety (DPS)-Office of Management and Finance. Of the total FTEs reduced from GOHSEP's Table of Organization, four will be eliminated and five will be transferred to the appropriate sections within DPS.
- A supplementary recommendation of \$98,109, from the Overcollections Fund, is included in the Total Recommended amounts for this agency, contingent upon the legislative approval of transfer of fund balances, not including the sale of correctional facilities, delineated in the funds bill to the Overcollections Fund in the

amount of 341,524,780. To the extent that the additional revenues incorporated for appropriation from these sources are not sufficient to fully fund all of the supplementary budget recommendations designated from these sources, such supplementary budget recommendations, including this appropriation, shall be funded on a pro rata basis. See Preamble Section 18 C(2).

#### PERFORMANCE INDICATORS:

Performance Indicator	EOB Standard as of 12/01/2010	Recommended FY 2011-2012	Over/Under EOB
Percentage of parishes assisted in the development or update of their Interoperability plans	100%	100%	0%
Percent of internal and external stakeholders electronically notified within one hour of an emergency event due to the 24/7 management of the State Emergency Operations Center	100%	100%	0%
Monitor, manage and maintain the voice and data infrastructure to ensure a minimum of a 95% uptime status is achieved by responding to and correcting any deficiencies within one hour.	95%	95%	0%

#### 01\_111 - Governor's Office of Homeland Security and Emergency Preparedness

## 01\_112 — Department of Military Affairs

Means of Financing & Table of Organization	Existing Operating Budget as of 12/1/10	Recommended FY 2011-2012	Over/Under EOB
General Fund (Direct)	\$35,929,697	\$35,604,001	(\$325,696)
Total Interagency Transfers	4,106,163	2,329,258	(1,776,905)
Fees and Self-generated Revenues	3,737,745	3,867,834	130,089
Statutory Dedications	0	8,490,145	8,490,145
Interim Emergency Board	0	0	0
Federal Funds	31,996,692	32,728,974	732,282
Total	\$75,770,297	\$83,020,212	\$7,249,915
Т. О.	771	771	0

Comparison of Budgeted to Total Recommended

- The FY 2011-2012 level of funding is \$83.02 million and represents a 9.57% increase over the FY 2010-2011 Existing Operating Budget. These changes include:
  - \$8.00 million to provide benefits for survivors of active duty National Guardsmen who lost their lives between the period of September 11, 2001, and July 6, 2007. During this time, 32 members of the Louisiana National Guard lost their lives during periods of activation by the Governor, or President of the United States. Each guardsman's beneficiary will receive a lump sum payment of \$250,000.
- A supplementary recommendation of \$8,490,145, from the Overcollections Fund, is included in the Total Recommended amounts for this agency, contingent upon the legislative approval of transfer of fund balances, not including the sale of correctional facilities, delineated in the funds bill to the Overcollections Fund in the amount of \$341,524,780. To the extent that the additional revenues incorporated for appropriation from these

#### PERFORMANCE INDICATORS:

#### 01\_112 - Department of Military Affairs

Performance Indicator	EOB Standard as of 12/01/2010	Recommended FY 2011-2012	Over/Under EOB
Percentage of training facilities, ranges and designated training areas that are operational (annually)	100%	95%	(5%)
Percentage of completers with 20% improvement on knowledge assessment	95%	95%	0%
Average percentage of students enrolled in school or working full time during 12 month post residential phase	80%	80%	0%

## 01\_114 — Office on Women's Policy

Means of Financing & Table of Organization	Existing Operating Budget as of 12/1/10	Recommended FY 2011-2012	Over/Under EOB
General Fund (Direct)	\$130,363	\$0	(\$130,363)
Total Interagency Transfers	0	0	0
Fees and Self-generated Revenues	0	0	0
Statutory Dedications	0	0	0
Interim Emergency Board	0	0	0
Federal Funds	0	0	0
Total	\$130,363	\$0	(\$130,363)
Т. О.	1	0	(1)

Comparison of Budgeted to Total Recommended

#### **BUDGET HIGHLIGHTS:**

The Office on Women's Policy will no longer be reflected as an agency in the Executive Department. The functions and duties of this office will be provided as an activity through the Department of Children and Family Services – Prevention and Intervention Services Program.

## 01\_116 — Louisiana Public Defender Board

Means of Financing & Table of Organization	Existing Operating Budget as of 12/1/10	Recommended FY 2011-2012	Over/Under EOB	
General Fund (Direct)	\$0	\$0	\$0	
Total Interagency Transfers	4,325	0	(4,325)	
Fees and Self-generated Revenues	100,967	25,967	(75,000)	
Statutory Dedications	33,008,309	32,780,261	(228,048)	
Interim Emergency Board	0	0	0	
Federal Funds	206,926	0	(206,926)	
Total	\$33,320,527	\$32,806,228	(\$514,299)	
Т. О.	16	16	0	

Comparison of Budgeted to Total Recommended

#### PERFORMANCE INDICATORS:

#### 01\_116 - Louisiana Public Defender Board

Performance Indicator	EOB Standard as of 12/01/2010	Recommended FY 2011-2012	Over/Under EOB
Percentage of provision of counsel to indigent defenders in non-capital appeals	100%	100%	0%
Percentage of provision of counsel to indigent defendants in misdemeanor and felony cases which allow sentences of incarceration	100%	100%	0%
Percentage of provision of counsel to capital indigent defendants on appeal to Louisiana Supreme Court and United States Supreme Court	100%	100%	0%

## 01\_124 — Louisiana Stadium and Exposition District

Comparison of Bu	dgeted to Total	Recommended
------------------	-----------------	-------------

Means of Financing & Table of Organization	Existing Operating Budget as of 12/1/10	Recommended FY 2011-2012	Over/Under EOB
General Fund (Direct)	\$0	\$0	\$0
Total Interagency Transfers	20,000,000	11,974,692	(8,025,308)
Fees and Self-generated Revenues	49,007,211	63,529,235	14,522,024
Statutory Dedications	10,300,000	12,400,000	2,100,000
Interim Emergency Board	0	0	0
Federal Funds	0	0	0
Total	\$79,307,211	\$87,903,927	\$8,596,716
Т. О.	0	0	0

#### BUDGET HIGHLIGHTS:

- The FY 2011-2012 total funding of \$87.90 million represents a 10.84% increase over the FY 2010-2011 Existing Operating Budget. These changes include:
  - 40.13% decrease in Interagency Transfers due to a means of financing substitution.
  - 29.63% increase in Fees and Self-generated Revenues due to a projected increase in hotel tax collections.
  - 20.39% increase in Statutory Dedications that includes the New Orleans Sports Franchise Fund in the amount of \$1,500,000; the New Orleans Sports Franchise Assistance Fund in the amount of \$300,000; and the Louisiana Stadium and Exposition District License Plate Fund in the amount of \$300,000.
- A means of financing substitution reduced Interagency Transfers authority sent from the Division of Administration – Community Development Block Grant (CDBG) Program and increased Fees & Selfgenerated Revenues. CDBG allocated \$40.00 million to the Louisiana Stadium and Exposition District. Of this amount, \$8.03 million was utilized in FY 2009-2010 and \$20.00 million is projected to be utilized in FY 2010-2011 leaving an amount of \$11.97 million. These funds will be used for contractual obligations and the operation of the Louisiana Superdome and the New Orleans Arena.

#### PERFORMANCE INDICATORS:

#### 01\_124 - Louisiana Stadium and Exposition District

Performance Indicator	EOB Standard as of 12/01/2010	Recommended FY 2011-2012	Over/Under EOB
Dollar amount of contract and parking revenues (in millions)	\$2.3	\$2.3	\$0
Dollar amount of event income – Louisiana Superdome (in millions)	\$0.60	\$0.60	\$0
Dollar amount of event revenue – New Orleans Arena (in millions)	\$0.90	\$0.90	\$0

## 01\_126 — Board of Tax Appeals

Comparison of Budgeted to Total Recommended

Means of Financing & Table of Organization	Existing Operating Budget as of 12/1/10	Recommended FY 2011-2012	Over/Under EOB
General Fund (Direct)	\$407,890	\$544,752	\$136,862
Total Interagency Transfers	0	0	0
Fees and Self-generated Revenues	20,500	20,500	0
Statutory Dedications	0	5,390	5,390
Interim Emergency Board	0	0	0
Federal Funds	0	0	0
Total	\$428,390	\$570,642	\$142,252
Т. О.	3	5	2

#### **BUDGET HIGHLIGHTS:**

- The FY 2011-2012 Executive Budget level of funding of \$570,642 represents a 33.21% increase over the FY 2010-2011 Existing Operating Budget. This includes:
  - An increase of \$128,056 in State General Fund (Direct) associated with the addition of two Authorized (Appropriated) Table of Organization Full Time Equivalents (T.O. FTEs) that are needed in response to a 142% increase in workload, from 372 cases filed in FY 2008-2009 to 902 cases filed in FY 2009-2010.
- A supplementary recommendation of \$5,390, from the Overcollections Fund, is included in the Total Recommended amounts for this agency, contingent upon the legislative approval of transfer of fund balances, not including the sale of correctional facilities, delineated in the funds bill to the Overcollections Fund in the amount of \$341,524,780. To the extent that the additional revenues incorporated for appropriation from these sources are not sufficient to fully fund all of the supplementary budget recommendations designated from these sources, such supplementary budget recommendations, including this appropriation, shall be funded on a pro rata basis. See Preamble Section 18 C(2).

#### PERFORMANCE INDICATORS:

Performance Indicator	EOB Standard as of 12/01/2010	Recommended FY 2011-2012	Over/Under EOB
Percentage of taxpayer cases processed within 30 days of receipt	80%	90%	10%
Percentage of closed cases completely scanned and data entered into docketing system	5%	15%	10%
Percentage of judgments signed 60 days from hearing	60%	70%	10%

#### 01\_126 – Board of Tax Appeals

## 01\_129 — Louisiana Commission on Law Enforcement

Means of Financing & Table of Organization	Existing Operating Budget as of 12/1/10	Recommended FY 2011-2012	Over/Under EOB
General Fund (Direct)	\$2,332,818	\$1,543,095	(\$789,723)
Total Interagency Transfers	186,834	187,261	427
Fees and Self-generated Revenues	274,948	150,000	(124,948)
Statutory Dedications	6,902,919	6,725,876	(177,043)
Interim Emergency Board	0	0	0
Federal Funds	36,164,392	29,234,165	(6,930,227)
Total	\$45,861,911	\$37,840,397	(\$8,021,514)
Т. О.	41	41	0

Comparison of Budgeted to Total Recommended

- The FY 2011-2012 total funding of \$37.84 million represents a 17.49% decrease under the FY 2010-2011 Existing Operating Budget. These changes include:
  - 45.44% decrease in Fees and Self-generated Revenues as a result of a reduction to adjust for the receipt of the Annie E. Casey Foundation grant. These funds assist in implementing the core strategies of the Juvenile Detention Alternatives Initiative. The anticipated grant award is \$150,000.
  - 19.16% decrease in Federal Funds as a result of reduced spending associated with the Hurricane Criminal Justice Infrastructure Recovery Grant in the amount of \$1 million, leaving approximately \$800,000 and the American Recovery and Reinvestment Act (ARRA) grant in the amount of \$6.50 million, leaving \$7.50 million.

#### PERFORMANCE INDICATORS:

Performance Indicator	EOB Standard as of 12/01/2010	Recommended FY 2011-2012	Over/Under EOB
Number of crime victims compensated by the reparation program	850	850	0
Minimum percentage of funds passed through to local criminal justice agencies under the Byrne/JAG Program	75%	75%	0%
Number of parishes participating in the Automated Victims Notification System	64	64	0

#### 01\_129 - Louisiana Commission on Law Enforcement

## 01\_133 — Office of Elderly Affairs

Means of Financing & Table of Organization	Existing Operating Budget as of 12/1/10	Recommended FY 2011-2012	Over/Under EOB
General Fund (Direct)	\$22,823,840	\$22,725,827	(\$98,013)
Total Interagency Transfers	0	37,500	37,500
Fees and Self-generated Revenues	39,420	39,420	0
Statutory Dedications	1,499,000	92,374	(1,406,626)
Interim Emergency Board	0	0	0
Federal Funds	22,428,300	22,439,527	11,227
Total	\$46,790,560	\$45,334,648	(\$1,455,912)
Т. О.	56	56	0

- The FY 2011-2012 Executive Budget level of funding is \$45.33 million, a 3.11% decrease from the FY 2010-2011 Existing Operating Budget (EOB).
  - FY 2011-2012 State General Fund (Direct) level of funding is \$22.73 million, a 0.43% decrease from FY EOB.
  - Authorized (Appropriated) Table of Organization Full Time Equivalents (T.O. FTEs) is 56.
- Significant changes include \$1.50 million decrease in Statutory Dedications Overcollections Fund for non-recurred one-time legislative appropriations to non-governmental organizations via the Councils on Aging and Senior Centers programs.
- A supplementary recommendation of \$92,374, from the Overcollections Fund, is included in the Total Recommended amounts for this agency, contingent upon the legislative approval of transfer of fund balances, not including the sale of correctional facilities, delineated in the funds bill to the Overcollections Fund in the amount of \$341,524,780. To the extent that the additional revenues incorporated for appropriation from these sources are not sufficient to fully fund all of the supplementary budget recommendations designated from these sources, such supplementary budget recommendations, including this appropriation, shall be funded on a pro rata basis. See Preamble Section 18 C(2).

#### PERFORMANCE INDICATORS:

#### 01\_133 - Governor's Office of Elderly Affairs

Performance Indicator	EOB Standard as of 12/01/2010	Recommended FY 2011-2012	Over/Under EOB
Percentage of staff, contractors, and aging network employees who are enabled through training to better provide services to the elderly	95%	95%	0%
Percentage of high priority reports investigated by Elderly Protective Services within eight working hours of receipt	96%	96%	0%
Number of Home-Delivered Meals provided	3,200,000	3,200,000	0

## 01\_254 — Louisiana State Racing Commission

Means of Financing & Table of Organization	Existing Operating Budget as of 12/1/10	Recommended FY 2011-2012	Over/Under EOB
General Fund (Direct)	\$0	\$0	\$0
Total Interagency Transfers	0	0	0
Fees and Self-generated Revenues	5,388,624	2,900,931	(2,487,693)
Statutory Dedications	6,784,018	7,870,487	1,086,469
Interim Emergency Board	0	0	0
Federal Funds	0	0	0
Total	\$12,172,642	\$10,771,418	(\$1,401,224)
Т. О.	82	82	0

- The FY 2011-2012 total funding of \$10.77 million represents an 11.51% decrease under the FY 2010-2011 Existing Operating Budget. These changes include:
  - A means of financing substitution decreasing Fees and Self-generated Revenues and increasing Statutory Dedications Pari-mutuel Live Racing Facility Gaming Control Fund. This adjustment has been made to reflect a projected decrease in revenues collected from pari-mutuel wagering.
- Fees and Self-generated Revenues were reduced due to the transfer out of \$1.77 million to agency 20-945, State Aid to Local Entities, for payment of breeder awards to the Louisiana Quarter Horse Breeders Association and the Louisiana Thoroughbred Breeders Association as authorized by Act 443 of the 2010 Regular Session of the Legislature. These payments will no longer be paid through the Louisiana State Racing Commission.

PERFORMANCE INDICATORS:

Performance Indicator	EOB Standard as of 12/01/2010	Recommended FY 2011-2012	Over/Under EOB
Percent of awards issued within 60 days of race	100%	100%	0%
Percentage of horses injured while racing	0.86%	0.86%	0%
Percentage of horses with catastrophic injuries while racing	0.18%	0.18%	0%

#### 01\_254 - Louisiana State Racing Commission

## 01\_255 — Office of Financial Institutions

Means of Financing & Table of Organization	Existing Operating Budget as of 12/1/10	Recommended FY 2011-2012	Over/Under EOB
General Fund (Direct)	\$0	\$0	\$0
Total Interagency Transfers	0	0	0
Fees and Self-generated Revenues	11,961,902	13,234,294	1,272,392
Statutory Dedications	0	0	0
Interim Emergency Board	0	0	0
Federal Funds	0	0	0
Total	\$11,961,902	\$13,234,294	\$1,272,392
T. O.	114	114	0

#### PERFORMANCE INDICATORS:

complete – securities

agents approved or denied within 30 days of the date they were deemed

Performance Indicator	EOB Standard as of 12/01/2010	Recommended FY 2011-2012	Over/Under EOB
Percentage of depository institutions with satisfactory exam ratings – depository	90%	80%	(10%)
Percentage of examinations with no violations or only minor violations – non-depository	90%	90%	0%
Percentage of applications filed by broker dealers, investment advisers, and			

90%

90%

0%

### 01\_255 – Office of Financial Institutions

# SCHEDULE 03 - DEPARTMENT OF VETERANS AFFAIRS

Schedule 03 - Department of Veterans Affairs includes 6 budget units: Department of Veterans Affairs,Louisiana War Veterans Home,Northeast Louisiana War Veterans Home,Southwest Louisiana War Veterans Home,Northwest Louisiana War Veterans Home, and Southeast Louisiana War Veterans Home.

### Department of Veterans Affairs

Means of Financing & Table of Organization	Existing Operating Budget as of 12/1/10	Recommended FY 2011-2012	Over/Under EOB
General Fund (Direct)	\$7,780,946	\$5,471,734	(\$2,309,212)
Total Interagency Transfers	844,371	805,295	(39,076)
Fees and Self-generated Revenues	13,909,896	15,215,764	1,305,868
Statutory Dedications	393,561	398,823	5,262
Interim Emergency Board	0	0	0
Federal Funds	26,831,776	31,987,772	5,155,996
Total	\$49,760,550	\$53,879,388	\$4,118,838
Т. О.	825	830	5

#### Comparison of Budgeted to Total Recommended

#### BUDGET HIGHLIGHTS:

The total funding of \$53.9 million in the Department of Veterans Affairs FY 2011-2012 Executive Budget represents an 8.3% increase over FY 2010-2011 Existing Operating Budget (EOB). The changes are mainly from the decrease of \$2.3 million in State General Fund (29.7% decrease), the increase of \$5.2 million in Federal Funds (19.2% increase) and the increase of \$1.3 million in Fees and Self-generated Funds (9.4% increase). The State General Fund decrease is primarily due to the Means of Financing substitution with Federal and Fees and Self-generated Funds. The five veterans' homes are able to generate non-state general fund revenues due to per diem increase and increased Medicare census. There is an increase of five Authorized (Appropriated) Table of Organization Full Time Equivalents (T.O. FTEs) in the department due to the opening of a new veterans cemetery in Leesville, Vernon Parish.

The FY 2011-2012 Executive Budget supports Louisiana's veterans by providing additional funding for continual operation.

<u>Department of Veterans Affairs</u>: The total funding of \$7.3 million in the Department of Veterans Affairs (Headquarters Office) FY 2011-2012 Executive Budget represents a 5.9% increase over the FY 2010-2011 EOB. The changes are primarily from an increase of \$258,349 from the State General Fund due to a new veteran's cemetery opening in Vernon Parish.

• A supplementary recommendation of \$98,823, from the Overcollections Fund, is included in the Total Recommended amounts for this agency, contingent upon the legislative approval of transfer of fund balances, not including the sale of correctional facilities, delineated in the funds bill to the Overcollections Fund in the

amount of \$341,524,780. To the extent that the additional revenues incorporated for appropriation from these sources are not sufficient to fully fund all of the supplementary budget recommendations designated from these sources, such supplementary budget recommendations, including this appropriation, shall be funded on a pro rata basis. See Preamble Section 18 C(2).

Louisiana War Veterans Home: The total funding of \$9.3 million in the Louisiana War Veterans Home FY 2011-2012 Executive Budget represents a 7.1% increase over FY 2010-2011 EOB. The changes are from a decrease of \$978,750 in State General Fund, an increase of \$392,514 in Fees and Self-generated Revenues, and an increase of \$1.3 million in Federal Funds. The Louisiana War Veterans Home is a 161-bed facility located in Jackson, Louisiana and was opened in March 1982.

<u>Northeast Louisiana War Veterans Home:</u> The total funding of \$8.8 million in the Northeast Louisiana War Veterans Home FY 2011-2012 Executive Budget represents a 6.2% increase over the FY 2010-2011 EOB. The changes are mainly from a decrease of \$362,413 in State General Fund and an increase of \$918,512 in Federal Funds. The Northeast Louisiana War Veterans Home is a 156-bed facility located in Monroe, Louisiana and was opened in December 1996.

Southwest Louisiana War Veterans Home: The total funding of \$9.2 million in the Southwest Louisiana War Veterans Home FY 2011-2012 Executive Budget represents a 9.5% increase over the FY 2010-2011 EOB. The changes are from a decrease of \$180,176 in State General Fund, an increase \$643,634 in Federal Funds and an increase of \$329,729 in Fees and Self-generated Revenues. The Southwest Louisiana War Veterans Home is a 156-bed facility located in Jennings, Louisiana and was opened in November 2004.

<u>Northwest Louisiana War Veterans Home:</u> The total funding of \$9.3 million in the Northwest Louisiana War Veterans Home FY 2011-2012 Executive Budget represents an 11.5% increase over the FY 2010-2011 EOB. The changes are from decreases of \$518,433 in State General Fund and \$222,407 in Fees and Self-generated Revenues, and an increase of \$1.7 million in Federal Funds. The Northwest Louisiana War Veterans Home is a 156-bed facility located in Bossier City, Louisiana and was opened in April 2007.

<u>Southeast Louisiana War Veterans Home:</u> The total funding of \$9.9 million in the Southeast Louisiana War Veterans Home FY 2011-2012 Executive Budget represents an 8.2% increase over the FY 2010-2011 EOB. The changes are mainly from a decrease of \$527,789 in State General Fund, an increase of \$703,866 in Fees and Self-generated Revenues and an increase of \$548,884 in Federal Funds. The Southeast Louisiana War Veterans Home is a 156-bed facility located in Reserve, Louisiana, and was opened in June 2007.

#### PERFORMANCE INDICATORS:

Performance Indicator	EOB Standard as of 12/01/2010	Recommended FY 2011-2012	Over/Under EOB
	01 12/01/2010	F 1 2011-2012	EOD
Percentage of claims approved	70%	70%	0%
Number of claims processed	135,000	135,000	0
Number of contacts made	210,000	260,000	50,000

#### 03\_130 - Department of Veterans Affairs

Performance Indicator	EOB Standard as of 12/01/2010	Recommended FY 2011-2012	Over/Under EOB
Percentage of occupancy – Nursing Care	83%	89%	6%
Average cost per patient day	\$180.35	\$178.39	(\$1.96)
Average state cost per patient day	\$22.08	\$0	(\$22.08)

### 03\_131 - Louisiana War Veterans Home

### 03\_132 - Northeast Louisiana War Veterans Home

Performance Indicator	EOB Standard as of 12/01/2010	Recommended FY 2011-2012	Over/Under EOB
Percentage of occupancy – Nursing Care	97%	97%	0%
Average cost per patient day	\$159.09	\$169.02	\$9.93
Average state cost per patient day	\$6.94	\$0	(\$6.94)

### 03\_134 - Southwest Louisiana War Veterans Home

Performance Indicator	EOB Standard as of 12/01/2010	Recommended FY 2011-2012	Over/Under EOB
Percentage of occupancy – Nursing Care	93%	94%	1%
Average cost per patient day	\$162.67	\$172.46	\$9.79
Average state cost per patient day	\$3.43	\$0	(\$3.43)

### 03\_135 - Northwest Louisiana War Veterans Home

Performance Indicator	EOB Standard as of 12/01/2010	Recommended FY 2011-2012	Over/Under EOB
Percentage of occupancy – Nursing Care	93%	97%	4%
Average cost per patient day	\$162.1	\$171.68	\$9.58
Average state cost per patient day	\$10.07	\$0	(\$10.07)

Performance Indicator	EOB Standard as of 12/01/2010	Recommended FY 2011-2012	Over/Under EOB
Percentage of occupancy – Nursing Care	92%	95%	3%
Average cost per patient day	\$167.5	\$183.61	\$16.11
Average state cost per patient day	\$11.32	\$0	(\$11.32)

### 03\_136 - Southeast Louisiana War Veterans Home

## 03\_130 — Department of Veterans Affairs

Means of Financing & Table of Organization	Existing Operating Budget as of 12/1/10	Recommended FY 2011-2012	Over/Under EOB
General Fund (Direct)	\$5,213,385	\$5,471,734	\$258,349
Total Interagency Transfers	0	0	0
Fees and Self-generated Revenues	832,616	914,749	82,133
Statutory Dedications	393,561	398,823	5,262
Interim Emergency Board	0	0	0
Federal Funds	492,825	554,183	61,358
Total	\$6,932,387	\$7,339,489	\$407,102
Т. О.	94	99	5

Comparison of Budgeted to Total Recommended

## 03\_131 — Louisiana War Veterans Home

Means of Financing & Table of Organization	Existing Operating Budget as of 12/1/10	Recommended FY 2011-2012	Over/Under EOB
General Fund (Direct)	\$978,750	\$0	(\$978,750)
Total Interagency Transfers	0	0	0
Fees and Self-generated Revenues	2,412,126	2,804,640	392,514
Statutory Dedications	0	0	0
Interim Emergency Board	0	0	0
Federal Funds	5,209,282	6,499,079	1,289,797
Total	\$8,600,158	\$9,303,719	\$703,561
Т. О.	142	142	0

## 03\_132 — Northeast Louisiana War Veterans Home

Means of Financing & Table of Organization	Existing Operating Budget as of 12/1/10	Recommended FY 2011-2012	Over/Under EOB
General Fund (Direct)	\$362,413	\$0	(\$362,413)
Total Interagency Transfers	103,940	40,508	(63,432)
Fees and Self-generated Revenues	2,679,967	2,700,000	20,033
Statutory Dedications	0	0	0
Interim Emergency Board	0	0	0
Federal Funds	5,157,542	6,076,054	918,512
Total	\$8,303,862	\$8,816,562	\$512,700
Т. О.	146	146	0

Comparison of Budgeted to Total Recommended

## 03\_134 — Southwest Louisiana War Veterans Home

Means of Financing & Table of Organization	Existing Operating Budget as of 12/1/10	Recommended FY 2011-2012	Over/Under EOB
General Fund (Direct)	\$180,176	\$0	(\$180,176)
Total Interagency Transfers	0	0	0
Fees and Self-generated Revenues	2,539,202	2,868,931	329,729
Statutory Dedications	0	0	0
Interim Emergency Board	0	0	0
Federal Funds	5,672,185	6,315,819	643,634
Total	\$8,391,563	\$9,184,750	\$793,187
Т. О.	148	148	0

Comparison of Budgeted to Total Recommended

## 03\_135 — Northwest Louisiana War Veterans Home

Means of Financing & Table of Organization	Existing Operating Budget as of 12/1/10	Recommended FY 2011-2012	Over/Under EOB
General Fund (Direct)	\$518,433	\$0	(\$518,433)
Total Interagency Transfers	0	0	0
Fees and Self-generated Revenues	2,892,652	2,670,245	(222,407)
Statutory Dedications	0	0	0
Interim Emergency Board	0	0	0
Federal Funds	4,931,169	6,624,980	1,693,811
Total	\$8,342,254	\$9,295,225	\$952,971
Т. О.	148	148	0

## 03\_136 — Southeast Louisiana War Veterans Home

Means of Financing & Table of Organization	Existing Operating Budget as of 12/1/10	Recommended FY 2011-2012	Over/Under EOB
General Fund (Direct)	\$527,789	\$0	(\$527,789)
Total Interagency Transfers	740,431	764,787	24,356
Fees and Self-generated Revenues	2,553,333	3,257,199	703,866
Statutory Dedications	0	0	0
Interim Emergency Board	0	0	0
Federal Funds	5,368,773	5,917,657	548,884
Total	\$9,190,326	\$9,939,643	\$749,317
Т. О.	147	147	0

# SCHEDULE 04A - SECRETARY OF STATE

Schedule 04A - Secretary of State includes 1 budget unit: Secretary of State.

### Secretary of State

comparison of Budgeou to Total recommended				
Means of Financing & Table of Organization	Existing Operating Budget as of 12/1/10	Recommended FY 2011-2012	Over/Under EOB	
General Fund (Direct)	\$28,852,798	\$49,870,463	\$21,017,665	
Total Interagency Transfers	22,164,704	530,336	(21,634,368)	
Fees and Self-generated Revenues	18,926,549	18,861,310	(65,239)	
Statutory Dedications	11,088,078	11,804,587	716,509	
Interim Emergency Board	0	0	0	
Federal Funds	0	0	0	
Total	\$81,032,129	\$81,066,696	\$34,567	
Т. О.	335	317	(18)	

Comparison of Budgeted to Total Recommended

#### **BUDGET HIGHLIGHTS:**

- In FY 2011–2012, the total means of financing represents an increase of less than one percent (\$34,567) from the Existing Operating Budget (EOB).
- Eighteen Authorized (Appropriated) Table of Organization Full Time Equivalents (T.O. FTEs) were eliminated at a savings of \$1.2 million.
- Elections Program:
  - In FY 2011–2012, there are three scheduled statewide elections which include the Gubernatorial Primary election, the Gubernatorial General election, and the Presidential Preference Primary election. In addition to the statewide elections, there are scheduled dates for Municipal Primary and General elections. Election expenses for FY 2011–2012 are funded at \$18.5 million, which includes the cost of ballot printing. This is an increase of \$2.2 million over FY 2010-2011.
  - In FY 2011–2012, the Registrar of Voters is funded at \$12.9 million.
- A supplementary recommendation of \$766,509, from the Overcollections Fund, is included in the Total Recommended amounts for this agency, contingent upon the legislative approval of transfer of fund balances, not including the sale of correctional facilities, delineated in the funds bill to the Overcollections Fund in the amount of \$341,524,780. To the extent that the additional revenues incorporated for appropriation from these

sources are not sufficient to fully fund all of the supplementary budget recommendations designated from these sources, such supplementary budget recommendations, including this appropriation, shall be funded on a pro rata basis. See Preamble Section 18 C (2).

#### PERFORMANCE INDICATORS:

04_	_139 -	Secretary	of	State
-----	--------	-----------	----	-------

Performance Indicator	EOB Standard as of 12/01/2010	Recommended FY 2011-2012	Over/Under EOB
Percentage of parishes with at least one voter education outreach event held within the current fiscal year	100%	100%	0%
Percentage of polling places accessible	90%	100%	10%
Cost per visitor to operating program museums	\$20.00	\$20.00	\$0

## 04\_139 — Secretary of State

Means of Financing & Table of Organization	Existing Operating Budget as of 12/1/10	Recommended FY 2011-2012	Over/Under EOB
General Fund (Direct)	\$28,852,798	\$49,870,463	\$21,017,665
Total Interagency Transfers	22,164,704	530,336	(21,634,368)
Fees and Self-generated Revenues	18,926,549	18,861,310	(65,239)
Statutory Dedications	11,088,078	11,804,587	716,509
Interim Emergency Board	0	0	0
Federal Funds	0	0	0
Total	\$81,032,129	\$81,066,696	\$34,567
Т. О.	335	317	(18)

# SCHEDULE 04B - OFFICE OF THE ATTORNEY GENERAL

Schedule 04B - Office of the Attorney General includes 1 budget unit: Office of the Attorney General.

### Office of the Attorney General

Means of Financing & Table of Organization	Existing Operating Budget as of 12/1/10	Recommended FY 2011-2012	Over/Under EOB
General Fund (Direct)	\$8,002,466	\$12,443,295	\$4,440,829
Total Interagency Transfers	52,341,841	20,632,076	(31,709,765)
Fees and Self-generated Revenues	3,476,248	3,158,616	(317,632)
Statutory Dedications	12,360,236	12,625,957	265,721
Interim Emergency Board	0	0	0
Federal Funds	6,482,622	5,441,715	(1,040,907)
Total	\$82,663,413	\$54,301,659	(\$28,361,754)
Т. О.	503	480	(23)

Comparison of Budgeted to Total Recommended

#### **BUDGET HIGHLIGHTS:**

- The FY 2011-2012 Executive Budget includes \$6.2 million in State General Fund to replace American Recovery and Reinvestment Act funds. Additional significant items in the Executive Budget include:
  - Funding of \$1.4 million for the Internet Crimes Against Children Unit in the Criminal Program.
  - Funding for the Advocacy Center Community Living Ombudsman Program with \$459,006 in State General Fund and \$456,169 in Medicaid matching funds from the Department of Health and Hospitals. The Advocacy Center is funded with \$625,000 in State General Fund in FY 2010-2011.
  - Funding of \$1.7 million from the Louisiana Fund to participate in a multi-party arbitration proceeding concerning payments from the Tobacco Master Settlement Agreement.
  - \$390,000 reduction in State General Fund through the annualizing of the FY 2010-2011 mid-year deficit reduction.
  - A reduction of 23 vacant Authorized (Appropriated) Table of Organization Full Time Equivalents (T.O. FTEs) and related funding of \$1,939,289.
  - A supplementary recommendation of \$558,710, from the Overcollections Fund, is included in the Total Recommended amounts for this agency, contingent upon the legislative approval of transfer of fund balances, not including the sale of correctional facilities, delineated in the funds bill to the Overcollections Fund in the amount of \$341,524,780. To the extent that the additional revenues incorporated for appropriation from these

sources are not sufficient to fully fund all of the supplementary budget recommendations designated from these sources, such supplementary budget recommendations, including this appropriation, shall be funded on a pro rata basis. See Preamble Section 18 C(2).

#### PERFORMANCE INDICATORS:

Performance Indicator	EOB Standard as of 12/01/2010	Recommended FY 2011-2012	Over/Under EOB
Administrative Program - total collections	\$5,000,000	\$5,000,000	\$0
Civil Program - average response time for attorney to research and write opinions (in days)	30	30	0
Criminal Program - number of internet crimes against children cases generated from proactive online investigations per fiscal year	60	95	35

### 04\_141 – Office of the Attorney General

## 04\_141 — Office of the Attorney General

Means of Financing & Table of Organization	Existing Operating Budget as of 12/1/10	Recommended FY 2011-2012	Over/Under EOB
General Fund (Direct)	\$8,002,466	\$12,443,295	\$4,440,829
Total Interagency Transfers	52,341,841	20,632,076	(31,709,765)
Fees and Self-generated Revenues	3,476,248	3,158,616	(317,632)
Statutory Dedications	12,360,236	12,625,957	265,721
Interim Emergency Board	0	0	0
Federal Funds	6,482,622	5,441,715	(1,040,907)
Total	\$82,663,413	\$54,301,659	(\$28,361,754)
Т. О.	503	480	(23)

# SCHEDULE 04C - LIEUTENANT GOVERNOR

Schedule 04C - Lieutenant Governor includes 1 budget unit: Lieutenant Governor.

### Lieutenant Governor

Means of Financing & Table of Organization	Existing Operating Budget as of 12/1/10	Recommended FY 2011-2012	Over/Under EOB
General Fund (Direct)	\$433,922	\$1,530,638	\$1,096,716
Total Interagency Transfers	2,352,196	465,356	(1,886,840)
Fees and Self-generated Revenues	150,000	150,000	0
Statutory Dedications	0	16,097	16,097
Interim Emergency Board	0	0	0
Federal Funds	5,998,769	6,626,002	627,233
Total	\$8,934,887	\$8,788,093	(\$146,794)
Т. О.	11	7	(4)

Comparison of Budgeted to Total Recommended

#### **BUDGET HIGHLIGHTS:**

- The total FY 2011-2012 Executive Budget reflects a decrease of \$146,794 (1.6%) from FY 2010-2011 Existing Operating Budget (EOB). Significant changes to the Executive Budget are as follows:
  - Means of financing substitution reducing Interagency Transfers budget authority by \$1.2 million and increasing State General Fund by the same amount for funding received under the American Recovery and Reinvestment Act (ARRA). ARRA funding will not be received in FY 2011-2012.
  - \$368,367 reduction in State General Fund for the elimination of four vacant Authorized (Appropriated) Table of Organization Full Time Equivalents (T.O. FTEs).
- A supplementary recommendation of \$16,097 from the Overcollections Fund, is included in the Total Recommended amounts for this agency, contingent upon the legislative approval of transfer of fund balances, not including the sale of correctional facilities, delineated in the funds bill to the Overcollections Fund in the amount of \$341,524,780. To the extent that the additional revenues incorporated for appropriation from these

sources are not sufficient to fully fund all of the supplementary budget recommendations designated from these sources, such supplementary budget recommendations, including this appropriation, shall be funded on a pro rata basis. See Preamble Section 18 C(2).

#### PERFORMANCE INDICATORS:

Performance Indicator	EOB Standard as of 12/01/2010	Recommended FY 2011-2012	Over/Under EOB
Percentage of Culture, Recreation, and Tourism and Office of Lieutenant Governor objectives achieved	95%	95%	0%
Percentage of annual premium credit from Office of Risk Management	100%	100%	0%
Number of repeat reportable audit findings	0	0	0
Number of communities receiving the certified retirement community designation	8	8	0
Number of participants in AmeriCorps programs	1,000	1,000	0
Number of participants in Learn and Serve programs	4,000	4,000	0

### 04\_146 -Lieutenant Governor

## 04\_146 — Lieutenant Governor

Comparison of Budgeted to Total Recommended

Means of Financing & Table of Organization	Existing Operating Budget as of 12/1/10	Recommended FY 2011-2012	Over/Under EOB
General Fund (Direct)	\$433,922	\$1,530,638	\$1,096,716
Total Interagency Transfers	2,352,196	465,356	(1,886,840)
Fees and Self-generated Revenues	150,000	150,000	0
Statutory Dedications	0	16,097	16,097
Interim Emergency Board	0	0	0
Federal Funds	5,998,769	6,626,002	627,233
Total	\$8,934,887	\$8,788,093	(\$146,794)
T. O.	11	7	(4)

# SCHEDULE 04D - STATE TREASURER

Schedule 04D - State Treasurer includes 1 budget unit: State Treasurer.

### State Treasurer

Means of Financing & Table of Organization	Existing Operating Budget as of 12/1/10	Recommended FY 2011-2012	Over/Under EOB		
General Fund (Direct)	\$0	\$0	\$0		
Total Interagency Transfers	1,954,970	1,438,854	(516,116)		
Fees and Self-generated Revenues	8,372,226	9,008,001	635,775		
Statutory Dedications	2,271,417	2,271,417	0		
Interim Emergency Board	0	0	0		
Federal Funds	0	0	0		
Total	\$12,598,613	\$12,718,272	\$119,659		
Т. О.	61	59	(2)		

Comparison of Budgeted to Total Recommended

#### **BUDGET HIGHLIGHTS:**

• The FY 2011-2012 level of funding includes a means of finance substitution of \$516,116 from Interagency Transfers that was to be replaced with State General Fund, but instead has been replaced with Fees & Selfgenerated Revenues. This means of finance substitution stems from the replacement of the American Recovery and Reinvestment Act (ARRA) funds that was given to substitute State General Fund dollars in FY 2009-2010 and FY 2010-2011.

#### PERFORMANCE INDICATORS:

#### 04\_147 - State Treasurer

Performance Indicator	EOB Standard as of 12/01/2010	Recommended FY 2011-2012	Over/Under EOB
Fiscal year-end annual yield on State General Fund Investments (expressed as a percentage)	3.6%	1.8%	(1.8%)
Percentage of departmental activity objectives achieved during the fiscal year	100%	100%	0%
Percentage of cooperative endeavor agreements received and completed	90%	90%	0%

## 04\_147 — State Treasurer

Means of Financing & Table of Organization	Existing Operating Budget as of 12/1/10	Recommended FY 2011-2012	Over/Under EOB
General Fund (Direct)	\$0	\$0	\$0
Total Interagency Transfers	1,954,970	1,438,854	(516,116)
Fees and Self-generated Revenues	8,372,226	9,008,001	635,775
Statutory Dedications	2,271,417	2,271,417	0
Interim Emergency Board	0	0	0
Federal Funds	0	0	0
Total	\$12,598,613	\$12,718,272	\$119,659
T. O.	61	59	(2)

# SCHEDULE 04E - PUBLIC SERVICE COMMISSION

Schedule 04E - Public Service Commission includes 1 budget unit: Public Service Commission.

### **Public Service Commission**

Means of Financing & Table of Organization	Existing Operating Budget as of 12/1/10	Recommended FY 2011-2012	Over/Under EOB
General Fund (Direct)	\$0	\$0	\$0
Total Interagency Transfers	0	0	0
Fees and Self-generated Revenues	0	0	0
Statutory Dedications	9,209,548	9,681,575	472,027
Interim Emergency Board	0	0	0
Federal Funds	858,532	0	(858,532)
Total	\$10,068,080	\$9,681,575	(\$386,505)
Т. О.	97	97	0

Comparison of Budgeted to Total Recommended

#### **BUDGET HIGHLIGHTS:**

- The Public Service Commission FY 2011-2012 Executive Budget reflects a decrease of \$858,532 in non-recurring Federal Funds.
- Public Service Commission has an increase of \$274,767 in Statutory Dedication Inspection & Supervision Fund. This increase will allow the agency continuing education for staff and travel, with the purpose of regulating utility operations and functions throughout the state as mandated by the National Association & Federal Regulatory Agencies. This increase will also allow the Department to replace computers, software, printers, servers, and related accessories.

#### PERFORMANCE INDICATORS:

#### 04\_158 - Public Service Commission

Performance Indicator	EOB Standard as of 12/01/2010	Recommended FY 2011-2012	Over/Under EOB
Direct Savings to rate payers (in millions)	\$709	\$683	(\$26)
Percentage of complaints and investigations resolved within 45 days	75%	75%	0
Percentage of rate cases completed in one year	90%	90%	0

# 04\_158 — Public Service Commission

Means of Financing & Table of Organization	Existing Operating Budget as of 12/1/10	Recommended FY 2011-2012	Over/Under EOB		
General Fund (Direct)	\$0	\$0	\$0		
Total Interagency Transfers	0	0	0		
Fees and Self-generated Revenues	0	0	0		
Statutory Dedications	9,209,548	9,681,575	472,027		
Interim Emergency Board	0	0	0		
Federal Funds	858,532	0	(858,532)		
Total	\$10,068,080	\$9,681,575	(\$386,505)		
Т. О.	97	97	0		

# SCHEDULE 04F - AGRICULTURE AND FORESTRY

Schedule 04F - Agriculture and Forestry includes 1 budget unit: Agriculture and Forestry.

### Agriculture and Forestry

Means of Financing & Table of Organization	Existing Operating Budget as of 12/1/10	Recommended FY 2011-2012	Over/Under EOB
General Fund (Direct)	\$16,707,363	\$28,321,197	\$11,613,834
Total Interagency Transfers	13,343,848	944,136	(12,399,712)
Fees and Self-generated Revenues	6,278,193	6,311,992	33,799
Statutory Dedications	31,503,461	33,257,621	1,754,160
Interim Emergency Board	0	0	0
Federal Funds	8,331,995	9,154,921	822,926
Total	\$76,164,860	\$77,989,867	\$1,825,007
T. O.	685	644	(41)

- Significant changes from the Existing Operating Budget (EOB) include:
  - Funding of \$12.9 million in State General Fund to replace American Recovery and Reinvestment Act of 2009, State Fiscal Stabilization Flex Grant funds which will not be available in FY 2011-2012.
  - A reduction of 22 vacant Authorized (Appropriated) Table of Organization Full Time Equivalents (T.O. FTEs) and related funding of \$1.6 million.
  - A reduction of \$1.4 million in State General Fund and 19 vacant T.O. FTES due to the annualizing of the FY 2010-2011 mid-year deficit reduction.
  - A reduction of \$1.8 million in State General Fund for the Boll Weevil Eradication Program. The Cotton Boll Weevil has been reduced to a level where the Boll Weevil Eradication Program will be able to operate on a maintenance level based solely on the assessments it generates. Funding of \$1.9 million from the Boll Weevil Eradication Fund will be provided for the 330,000 acres served.
  - An increase of \$1.3 million in State General Fund to restore funding for the seed lab, agronomics, agricultural chemistry lab, and administrative activities in the Agricultural and Environmental Sciences Program.
  - An increase of \$600,000 in State General Fund to replace vehicles with over 150,000 miles.
  - An increase of \$623,672 in State General Fund for aircraft maintenance and repairs to ensure that the entire Fire Patrol Fleet is in accordance with FAA guidelines.
- A supplementary recommendation of \$1,071,760, from the Overcollections Fund, is included in the Total Recommended amounts for this agency, contingent upon the legislative approval of transfer of fund balances, not including the sale of correctional facilities, delineated in the funds bill to the Overcollections Fund in the amount of \$341,524,780. To the extent that the additional revenues incorporated for appropriation from these sources are not sufficient to fully fund all of the supplementary budget recommendations designated from these sources, such supplementary budget recommendations, including this appropriation, shall be funded on a pro rata basis. See Preamble Section 18 C(2).

#### PERFORMANCE INDICATORS:

#### 04\_160 – Agriculture and Forestry

Performance Indicator	EOB Standard as of 12/01/2010	Recommended FY 2011-2012	Over/Under EOB
Percentage of cotton acres weevil-free	100%	100%	0%
Percentage of regulated businesses with scanners in compliance with accuracy standards during initial inspection	92%	93%	1%
Percentage of forestland under best management practices	85%	85%	0%

## 04\_160 — Agriculture and Forestry

Means of Financing & Table of Organization	Existing Operating Budget as of 12/1/10	Recommended FY 2011-2012	Over/Under EOB
General Fund (Direct)	\$16,707,363	\$28,321,197	\$11,613,834
Total Interagency Transfers	13,343,848	944,136	(12,399,712)
Fees and Self-generated Revenues	6,278,193	6,311,992	33,799
Statutory Dedications	31,503,461	33,257,621	1,754,160
Interim Emergency Board	0	0	0
Federal Funds	8,331,995	9,154,921	822,926
Total	\$76,164,860	\$77,989,867	\$1,825,007
Т. О.	685	644	(41)



This page has been intentionally left blank.

# SCHEDULE 04G - COMMISSIONER OF INSURANCE

Schedule 04G - Commissioner of Insurance includes 1 budget unit: Commissioner of Insurance.

### Commissioner of Insurance

Means of Financing & Table of Organization	Existing Operating Budget as of 12/1/10	Recommended FY 2011-2012	Over/Under EOB		
General Fund (Direct)	\$0	\$0	\$0		
Total Interagency Transfers	435,681	435,681	0		
Fees and Self-generated Revenues	27,893,536	29,669,563	1,776,027		
Statutory Dedications	1,312,183	1,345,748	33,565		
Interim Emergency Board	0	0	0		
Federal Funds	2,318,273	2,025,981	(292,292)		
Total	\$31,959,673	\$33,476,973	\$1,517,300		
T. O.	267	265	(2)		

Comparison of Budgeted to Total Recommended

#### **BUDGET HIGHLIGHTS:**

• The Department of Insurance FY 2011-2012 Executive Budget reflects an increase of \$643,862 in Fees & Selfgenerated Revenues which is associated with funding to upgrade their systems technology. All items have been approved by the Office of Information Technology.

PERFORMANCE INDICATORS:

#### 04\_165 - Commissioner of Insurance

Performance Indicator	EOB Standard as of 12/01/2010	Recommended FY 2011-2012	Over/Under EOB
Number of appointments by standard companies of minority/disadvantaged producers, facilitated by the Office of Minority Affairs	67	67	0
Total amount of revenue collected from taxes assessments, fees, penalties and miscellaneous amounts (in millions)	431.8	476.9	45.1
Number of seniors receiving services (telephone, home-site, fairs, group presentations, etc.)	40,000	32,000	(8,000)

## 04\_165 — Commissioner of Insurance

Means of Financing & Table of Organization	Existing Operating Budget as of 12/1/10	Recommended FY 2011-2012	Over/Under EOB
General Fund (Direct)	\$0	\$0	\$0
Total Interagency Transfers	435,681	435,681	0
Fees and Self-generated Revenues	27,893,536	29,669,563	1,776,027
Statutory Dedications	1,312,183	1,345,748	33,565
Interim Emergency Board	0	0	0
Federal Funds	2,318,273	2,025,981	(292,292)
Total	\$31,959,673	\$33,476,973	\$1,517,300
Т. О.	267	265	(2)

# SCHEDULE 05 - DEPARTMENT OF ECONOMIC DEVELOPMENT

Schedule 05 - Department of Economic Development includes 2 budget units: Office of the Secretary, and Office of Business Development.

Comparison of Dadgeted to Total Recommended				
Means of Financing & Table of Organization	Existing Operating Budget as of 12/1/10	Recommended FY 2011-2012	Over/Under EOB	
General Fund (Direct)	\$21,531,396	\$13,288,284	(\$8,243,112)	
Total Interagency Transfers	5,307,008	1,065,948	(4,241,060)	
Fees and Self-generated Revenues	3,274,955	3,092,258	(182,697)	
Statutory Dedications	67,381,243	34,119,233	(33,262,010)	
Interim Emergency Board	0	0	0	
Federal Funds	447,155	1,650,000	1,202,845	
Total	\$97,941,757	\$53,215,723	(\$44,726,034)	
Т. О.	128	124	(4)	

### Department of Economic Development

- Highlights of the FY 2011-2012 Executive Budget for the Department of Economic Development include:
  - The funding reduction for FY 2011-2012 is largely due to the non-recurring of \$26.9 million in carryforwards. Additionally, \$16.5 million was transferred to Other Requirements for debt service payments and state project commitments.
  - \$2.1 million is provided for the Wet Labs. The three Wet Labs, located in Baton Rouge, Shreveport, and New Orleans, are incubator programs for technology companies.
  - \$450,000 is provided for Project Site Preparation/Evaluation. This funding is utilized for site selection, consultant's requests on site specific information, and proposals such as title searches, wetland delineations, soil evaluation, archeological evaluations, transportation assessments, land survey, environmental assessments, and others.
- Financial Assistance Initiatives:
  - \$9.9 million is provided for the Rapid Response Program to afford rapid response capability for securing economic development opportunities for the state.
  - \$4.4 million is provided for the LA Fast Start Program, which delivers comprehensive workforce training services that will provide businesses that are looking to relocate and/or expand with a turnkey employee training and delivery solution.
  - \$3 million is provided for the Small Business Surety Bond program. This program supports the Small and Emerging Business Development's effort to provide financial assistance to small businesses to mitigate gaps in the state's surety bond market.
  - \$1 million is provided for the Louisiana Economic Development Corporation's (LEDC) Financial Assistance Program.
- Community Assistance Initiatives:
  - \$1.4 million is provided for the Louisiana Economic Development Regional Awards and Matching Grant Program (Tier 1). This program provides assistance to eight Regional Economic Partners in their comprehensive and strategic marketing and/or recruitment plans for towns, cities, parishes or regions as a site for new and/or expanded business development.
  - \$800,000 is provided for Small and Emerging Business Development. This is to provide technical assistance to certified small and emerging businesses by providing managerial and/or developmental assistance and technical assistance that includes entrepreneurial training and other specialized assistance to businesses.
  - \$1 million is provided for Small Business Development Centers (SBDC), which provides management assistance and business counseling to Louisiana small businesses.
- A supplementary recommendation of \$381,545, from the Overcollections Fund, is included in the Total Recommended amounts for this department, contingent upon the legislative approval of transfer of fund balances, not including the sale of correctional facilities, delineated in the funds bill to the Overcollections Fund in the amount of \$341,524,780. To the extent that the additional revenues incorporated for appropriation from

these sources are not sufficient to fully fund all of the supplementary budget recommendations designated from these sources, such supplementary budget recommendations, including this appropriation, shall be funded on a pro rata basis. See Preamble Section 18 C(2).

#### PERFORMANCE INDICATORS:

#### 05\_251 - Office of the Secretary

Performance Indicator	EOB Standard as of 12/01/2010	Recommended FY 2011-2012	Over/Under EOB
Number of major economic development project announcements	30	30	0
Number of major state competitiveness improvements implemented	5	5	0
Number of significant improvements made for business and government interaction	3	3	0

#### 05\_252 - Office of Business Development

Performance Indicator	EOB Standard as of 12/01/2010	Recommended FY 2010-2012	Over/Under EOB
Number of newly certified sites	15	15	0
Percentage of incentive applicants to the LEDC Board satisfied with LED assistance	75%	85%	10%
Percentage of stakeholders satisfied with business development assistance	85%	85%	0%

## 05\_251 — Office of the Secretary

Means of Financing & Table of Organization	Existing Operating Budget as of 12/1/10	Recommended FY 2011-2012	Over/Under EOB
General Fund (Direct)	\$4,638,851	\$4,310,881	(\$327,970)
Total Interagency Transfers	60,000	0	(60,000)
Fees and Self-generated Revenues	606,452	606,452	0
Statutory Dedications	10,438,707	8,502,189	(1,936,518)
Interim Emergency Board	0	0	0
Federal Funds	0	1,650,000	1,650,000
Total	\$15,744,010	\$15,069,522	(\$674,488)
Т. О.	42	38	(4)

# 05\_252 — Office of Business Development

Means of Financing & Table of Organization	Existing Operating Budget as of 12/1/10	Recommended FY 2011-2012	Over/Under EOB		
General Fund (Direct)	\$16,892,545	\$8,977,403	(\$7,915,142)		
Total Interagency Transfers	5,247,008	1,065,948	(4,181,060)		
Fees and Self-generated Revenues	2,668,503	2,485,806	(182,697)		
Statutory Dedications	56,942,536	25,617,044	(31,325,492)		
Interim Emergency Board	0	0	0		
Federal Funds	447,155	0	(447,155)		
Total	\$82,197,747	\$38,146,201	(\$44,051,546)		
Т. О.	86	86	0		

# **SCHEDULE 06 - DEPARTMENT OF CULTURE RECREATION** AND TOURISM

Schedule 06 - Department of Culture Recreation and Tourism includes 6 budget units: Office of the Secretary,Office of the State Library of Louisiana,Office of State Museum,Office of State Parks, Office of Cultural Development, and Office of Tourism.

#### **Existing Operating Budget** Recommended Means of Financing & Table of Organization Over/Under EOB as of 12/1/10 FY 2011-2012 \$10,716,165 General Fund (Direct) \$27,053,560 \$37,769,725 Total Interagency Transfers 24,029,892 3,855,841 (20, 174, 051)36,808,077 26,054,563 (10,753,514)Fees and Self-generated Revenues 4,021,423 9,700,330 5,678,907 Statutory Dedications 0 0 Interim Emergency Board 0 Federal Funds 12.468.165 8,681,406 (3,786,759) Total \$86,061,865 \$104,381,117 (\$18,319,252) T. O. 629 (65) 694

### Department of Culture Recreation and Tourism

- Office of State Library of Louisiana:
  - \$874,012 is included for State Aid to Public Libraries. This level of funding will provide internet access to all public libraries, which is the goal of the program.
  - \$250,250 is included for the Louisiana Book Festival.
- Office of State Parks:
  - \$619,311 is included for the opening and operation of the Palmetto Island State Park.
- Office of Cultural Development:
  - \$1.5 million is included for Decentralized and Statewide Arts Grants.
- Office of Tourism:
  - \$5.8 million is provided through the Office of Tourism for the following pass-through activities: Independence Bowl \$334,018; FORE Kids Foundation \$314,108; Essence Festival \$1 million; New Orleans Bowl \$311,752; Greater New Orleans Sports Foundation \$604,500; Bayou de Famille Park \$465,000; Louisiana Special Olympics \$250,000; Bassmasters \$500,000; and NCAA Men's Final Four \$2 million.
- Funding reductions are largely due to a \$16.7 million reduction in non-recurring carryforwards and a \$2 million reduction in Special Legislative Projects. Additional cost saving reductions by agency are as follows:
  - Office of the Secretary elimination of four Authorized (Appropriated) Table of Organization Full Time Equivalents (T.O. FTEs).
  - Office of the State Library of Louisiana elimination of 11 T.O. FTEs.
  - Office of State Museum elimination of 16 T.O. FTEs.
  - Office of State Parks elimination of 35 T.O. FTEs.
  - Office of Cultural Development reduction in federal budget authority to match anticipated receipts and elimination of two T.O. FTEs.
  - Office of Tourism elimination of five T.O. FTEs
- A supplementary recommendation of \$1,036,026, from the Overcollections Fund, is included in the Total Recommended amounts for this department, contingent upon the legislative approval of transfer of fund balances, not including the sale of correctional facilities, delineated in the funds bill to the Overcollections Fund in the amount of \$341,524,780. To the extent that the additional revenues incorporated for appropriation from these sources are not sufficient to fully fund all of the supplementary budget recommendations designated from these sources, such supplementary budget recommendations, including this appropriation, shall be funded on a pro rata basis. See Preamble Section 18 C(2).

#### PERFORMANCE INDICATORS:

06_	_261 -	Office	of the	Secretary
-----	--------	--------	--------	-----------

Performance Indicator	EOB Standard as of 12/01/10	Recommended FY 2011-2012	Over/Under EOB
Percentage of departmental objectives achieved	95%	95%	0%
Percentage of time WAN and State Capitol Annex are operational	99%	99%	0%
Percentage of time public access wireless system is operational	90%	90%	0%

Performance Indicator	EOB Standard as of 12/01/10	Recommended FY 2011-2012	Over/Under EOB
Percentage of public libraries satisfied with Office of State Library services	85%	86%	1%
Number of participants in Summer Reading program	85,000	85,000	0
Number of uses of public access computers in public libraries	7,500,000	8,000,000	500,000

### 06\_262 - Office of the State Library of Louisiana

### 06\_263 – Office of State Museum

Performance Indicator	EOB Standard as of 12/01/10	Recommended FY 2011-2012	Over/Under EOB
Number of attendees at Vieux Carre Museum	150,000	150,000	0
Number of attendees at Capitol Park Museum	40,000	40,000	0
Number of attendees at Wedell Williams Museum	8,000	8,000	0

#### 06\_264 - Office of State Parks

Performance Indicator	EOB Standard as of 12/01/10	Recommended FY 2011-2012	Over/Under EOB
Annual visitation	2,068,750	2,109,500	40,750
Operation cost of park system per visitor	\$15.30	\$14.70	(\$0.60)
Number of interpretive programs and events offered annually	19,470	19,750	280

### 06\_265 – Office of Cultural Development

Performance Indicator	EOB Standard as of 12/01/10	Recommended FY 2011-2012	Over/Under EOB
Number of people served by supported programs and activities	5,252,445	5,252,445	0
Number of new jobs created through the Main Street program	500	500	0
Number of persons reached with booklets, website, and Archaeology Week	25,000	25,000	0

06	_267 -	Office	of Tourism
----	--------	--------	------------

Performance Indicator	EOB Standard as of 12/01/10	Recommended FY 2011-2012	Over/Under EOB
Direct visitor spending by visitors to Louisiana (in billions)	\$8.5	\$8.5	\$0
Number of people employed directly in travel and tourism industry in Louisiana	107,000	107,000	0
Average length of stay in Louisiana (in days)	2	2	0

## 06\_261 — Office of the Secretary

Means of Financing & Table of Organization	Existing Operating Budget as of 12/1/10	Recommended FY 2011-2012	Over/Under EOB
General Fund (Direct)	\$1,641,562	\$3,511,089	\$1,869,527
Total Interagency Transfers	2,591,014	479,650	(2,111,364)
Fees and Self-generated Revenues	0	0	0
Statutory Dedications	0	115,825	115,825
Interim Emergency Board	0	0	0
Federal Funds	0	0	0
Total	\$4,232,576	\$4,106,564	(\$126,012)
T. O.	47	43	(4)

Comparison of Budgeted to Total Recommended

## 06\_262 — Office of the State Library of Louisiana

Means of Financing & Table of Organization	Existing Operating Budget as of 12/1/10	Recommended FY 2011-2012	Over/Under EOB
General Fund (Direct)	\$5,841,761	\$5,167,372	(\$674,389)
Total Interagency Transfers	0	250,250	250,250
Fees and Self-generated Revenues	40,905	40,905	0
Statutory Dedications	0	113,434	113,434
Interim Emergency Board	0	0	0
Federal Funds	7,372,675	5,102,684	(2,269,991)
Total	\$13,255,341	\$10,674,645	(\$2,580,696)
Т. О.	62	51	(11)

## 06\_263 — Office of State Museum

Comparison of Budgeted to Total Recommended

Means of Financing & Table of Organization	Existing Operating Budget as of 12/1/10	Recommended FY 2011-2012	Over/Under EOB
General Fund (Direct)	\$3,354,069	\$6,202,110	\$2,848,041
Total Interagency Transfers	3,131,554	0	(3,131,554)
Fees and Self-generated Revenues	354,454	354,454	0
Statutory Dedications	150,000	143,844	(6,156)
Interim Emergency Board	0	0	0
Federal Funds	0	0	0
Total	\$6,990,077	\$6,700,408	(\$289,669)
Т. О.	89	73	(16)

## 06\_264 — Office of State Parks

Comparison of Budgeted to Total Recommended

Means of Financing & Table of Organization	Existing Operating Budget as of 12/1/10	Recommended FY 2011-2012	Over/Under EOB
General Fund (Direct)	\$14,678,573	\$20,776,539	\$6,097,966
Total Interagency Transfers	14,882,826	152,225	(14,730,601)
Fees and Self-generated Revenues	1,297,229	1,290,229	(7,000)
Statutory Dedications	1,978,923	9,164,698	7,185,775
Interim Emergency Board	0	0	0
Federal Funds	1,371,487	1,371,487	0
Total	\$34,209,038	\$32,755,178	(\$1,453,860)
Т. О.	393	366	(27)

## 06\_265 — Office of Cultural Development

Means of Financing & Table of Organization	Existing Operating Budget as of 12/1/10	Recommended FY 2011-2012	Over/Under EOB
General Fund (Direct)	\$1,537,595	\$2,112,615	\$575,020
Total Interagency Transfers	3,381,282	2,930,500	(450,782)
Fees and Self-generated Revenues	139,000	124,000	(15,000)
Statutory Dedications	1,815,000	115,029	(1,699,971)
Interim Emergency Board	0	0	0
Federal Funds	3,576,343	2,059,575	(1,516,768)
Total	\$10,449,220	\$7,341,719	(\$3,107,501)
Т. О.	28	26	(2)

## 06\_267 — Office of Tourism

Means of Financing & Table of Organization	Existing Operating Budget as of 12/1/10	Recommended FY 2011-2012	Over/Under EOB
General Fund (Direct)	\$0	\$0	\$0
Total Interagency Transfers	43,216	43,216	0
Fees and Self-generated Revenues	34,976,489	24,244,975	(10,731,514)
Statutory Dedications	77,500	47,500	(30,000)
Interim Emergency Board	0	0	0
Federal Funds	147,660	147,660	0
Total	\$35,244,865	\$24,483,351	(\$10,761,514)
Т. О.	75	70	(5)

# SCHEDULE 07 - DEPARTMENT OF TRANSPORTATION AND DEVELOPMENT

Schedule 07 - Department of Transportation and Development includes 3 budget units: Administration, Public Works and Intermodal Transportation, and Engineering and Operations.

Comparison of Budgeted to Your Recommended				
Means of Financing & Table of Organization	Existing Operating Budget as of 12/1/10	Recommended FY 2011-2012	Over/Under EOB	
General Fund (Direct)	\$139,811	\$0	(\$139,811)	
Total Interagency Transfers	6,962,545	5,441,502	(1,521,043)	
Fees and Self-generated Revenues	45,760,556	44,123,058	(1,637,498)	
Statutory Dedications	483,850,807	472,513,131	(11,337,676)	
Interim Emergency Board	0	0	0	
Federal Funds	22,518,504	14,251,862	(8,266,642)	
Total	\$559,232,223	\$536,329,553	(\$22,902,670)	
Т. О.	4,524	4,494	(30)	

### Department of Transportation and Development

#### BUDGET HIGHLIGHTS:

- In FY 2011–2012, the total means of financing for the Department of Transportation and Development (DOTD) represents a decrease of \$22.9 million (4.10%) from the Existing Operating Budget (EOB). The FY 2011–2012 level of funding includes \$114.8 million in Transportation Trust Fund – Federal, \$357.1 million in Transportation Trust Fund – Regular, and \$582,958 in DOTD Right-of-Way Permit Proceeds.
- In FY 2011-2012, the John James Audubon Bridge in St. Francisville/New Roads is scheduled to open. Given that, the St. Francisville/New Roads ferry is expected to close in the summer of 2011. Closure of this ferry will result in an estimated cost savings of \$1.4 million and 14 Authorized (Appropriated) Table of Organization Full Time Equivalents (T.O. FTEs).
- In FY 2011-2012, the LA 1 Toll Operations will be outsourced. This will result in a reduction of 11 Authorized (Appropriated) Table of Organization Full Time Equivalents (T.O. FTEs).
- Five T.O. FTEs, related to the Melville Ferry that was closed in FY 2010-2011, were eliminated at a savings of \$305,494.
- In FY 2011-2012, the Public Works and Intermodal Transportation agency will merge with the Engineering and Operations agency.

#### PERFORMANCE INDICATORS:

#### 07\_273 – Administration

Performance Indicator	EOB Standard as of 12/01/2010	Recommended FY 2011-2012	Over/Under EOB
National rank for administrative expenses	New Indicator for FY 2011-2012	10	10
Percentage of correspondence responded to within three business days	New Indicator for FY 2011-2012	100%	100%
Turnover Rate	New Indicator for FY 2011-2012	12%	12%

#### 07\_276 – Engineering and Operations

Performance Indicator	EOB Standard as of 12/01/2010	Recommended FY 2011-2012	Over/Under EOB
Percentage projects delivered without addenda or change orders	New Indicator for FY 2011-2012	25%	25%
Percentage of policy holders receiving insurance reductions (National Flood Insurance Program)	80%	80%	0%
Percentage reduction in annual fatality rate	New Indicator for FY 2011-2012	6%	6%
Return on State's Investment (for each dollar of State investment) (Maritime Infrastructure)	5	5	0

### 07\_273 — Administration

Means of Financing & Table of Organization	Existing Operating Budget as of 12/1/10	Recommended FY 2011-2012	Over/Under EOB
General Fund (Direct)	\$0	\$0	\$0
Total Interagency Transfers	80,000	0	(80,000)
Fees and Self-generated Revenues	180,000	70,904	(109,096)
Statutory Dedications	50,835,865	49,649,591	(1,186,274)
Interim Emergency Board	0	0	0
Federal Funds	2,794,248	0	(2,794,248)
Total	\$53,890,113	\$49,720,495	(\$4,169,618)
Т. О.	255	255	0

Comparison of Budgeted to Total Recommended

### 07\_275 — Public Works and Intermodal Transportation

Means of Financing & Table of Organization	Existing Operating Budget as of 12/1/10	Recommended FY 2011-2012	Over/Under EOB
General Fund (Direct)	\$0	\$0	\$0
Total Interagency Transfers	160,000	0	(160,000)
Fees and Self-generated Revenues	2,839,413	0	(2,839,413)
Statutory Dedications	9,047,072	0	(9,047,072)
Interim Emergency Board	0	0	0
Federal Funds	18,649,256	0	(18,649,256)
Total	\$30,695,741	\$0	(\$30,695,741)
T. O.	60	0	(60)

Comparison of Budgeted to Total Recommended

### 07\_276 — Engineering and Operations

Means of Financing & Table of Organization	Existing Operating Budget as of 12/1/10	Recommended FY 2011-2012	Over/Under EOB
General Fund (Direct)	\$139,811	\$0	(\$139,811)
Total Interagency Transfers	6,722,545	5,441,502	(1,281,043)
Fees and Self-generated Revenues	42,741,143	44,052,154	1,311,011
Statutory Dedications	423,967,870	422,863,540	(1,104,330)
Interim Emergency Board	0	0	0
Federal Funds	1,075,000	14,251,862	13,176,862
Total	\$474,646,369	\$486,609,058	\$11,962,689
Т. О.	4,209	4,239	30



This page has been intentionally left blank.

# SCHEDULE 08A - CORRECTIONS SERVICES

Schedule 08A - Corrections Services includes 13 budget units: Corrections - Administration,C. Paul Phelps Correctional Center,Louisiana State Penitentiary,Avoyelles Correctional Center,Louisiana Correctional Institute for Women,Winn Correctional Center,Allen Correctional Center,Dixon Correctional Institute,J. Levy Dabadie Correctional Center,Elayn Hunt Correctional Center,David Wade Correctional Center,B.B. Sixty Rayburn Correctional Center, and Adult Probation and Parole.

#### **Corrections Services**

Comparison of Budgeted to Tota	l Recommended
--------------------------------	---------------

Means of Financing & Table of Organization	Existing Operating Budget as of 12/1/10	Recommended FY 2011-2012	Over/Under EOB
General Fund (Direct)	\$455,396,966	\$434,725,661	(\$20,671,305)
Total Interagency Transfers	7,313,352	3,374,818	(3,938,534)
Fees and Self-generated Revenues	41,825,820	40,725,645	(1,100,175)
Statutory Dedications	54,000	14,920,992	14,866,992
Interim Emergency Board	0	0	0
Federal Funds	2,190,374	1,480,697	(709,677)
Total	\$506,780,512	\$495,227,813	(\$11,552,699)
Т. О.	5,761	4,843	(918)

#### BUDGET HIGHLIGHTS:

- The FY 2011-2012 level of funding provides \$292.4 million and 3,723 Authorized (Appropriated) Table of Organization Full Time Equivalent (T.O. FTE) positions for incarceration, rehabilitation, health services, and diagnostic expenditures for approximately 14,100 adult offenders housed in state-run correctional facilities. Louisiana has the second lowest average operating cost per offender per day as well as the lowest ratios of offender-on-offender and offender-on-staff assaults in the Southern Legislative Conference.
  - The system-wide average operating cost per offender per day is \$42.75 for Louisiana, compared to the Southern Regional Average of \$50.75 per offender per day.
- The FY 2011-2012 level of funding provides \$45.3 million for incarceration expenditures for approximately 4,800 adult offenders housed in four privately operated correctional facilities. The housing of state offenders in privately operated correctional facilities provides a cost savings to the state.
  - The private operators are paid a per diem of \$31.51 per offender per day.
- The FY 2011-2012 level of funding provides \$65.3 million and 812 T.O. FTE positions in Adult Probation and Parole for the administration and supervision of approximately 67,000 offenders on probation or parole.
  - Of the 812 T.O. FTE positions in Adult Probation and Parole, 520 T.O. FTE positions are Probation and Parole Officers who directly supervise offenders on probation or parole.
- Corrections Services will reduce 427 T.O. FTE positions and associated funding of \$21.5 million department wide due to the implementation of efficiencies and increased use of technological innovations including telemedicine, video court, and the utilization of video technology to monitor offenders and critical areas.
- Avoyelles Correctional Center will be converted to a privately operated correctional facility. This will reduce 321 T.O. FTE positions and will provide savings of \$2.6 million in State General Fund (Direct).
- J. Levy Dabadie Correctional Center will be converted to a privately operated correctional facility. This will reduce 146 T.O. FTE positions and will provide savings of \$4.8 million in State General Fund (Direct).
- A supplementary recommendation of \$14,866,992, from the Overcollections Fund, is included in the Total Recommended amounts for this department, contingent upon the legislative approval of transfer of fund balances, not including the sale of correctional facilities, delineated in the funds bill to the Overcollections Fund in the amount of \$341,524,780. To the extent that the additional revenues incorporated for appropriation from these sources are not sufficient to fully fund all of the supplementary budget recommendations designated from these sources, such supplementary budget recommendations, including this appropriation, shall be funded on a pro rata basis. See Preamble Section 18 C(2).

#### PERFORMANCE INDICATORS:

Performance Indicator	EOB Standard as of 12/01/2010	Recommended FY 2011-2012	Over/Under EOB
Percentage of offenders released who earned a GED, vo-tech certificate, or high school diploma while incarcerated	15.6%	19.0%	3.4%
Percentage of eligible population on a waiting list for educational activities	8.9%	7.1%	(1.8%)
Adult Probation and Parole: Average number of offenders under supervision	66,860	70,350	3,490

#### 08A\_CORR – Corrections Services

### 08\_400 — Corrections - Administration

Means of Financing & Table of Organization	Existing Operating Budget as of 12/1/10	Recommended FY 2011-2012	Over/Under EOB
General Fund (Direct)	\$33,063,387	\$35,079,010	\$2,015,623
Total Interagency Transfers	2,426,617	1,926,617	(500,000)
Fees and Self-generated Revenues	565,136	565,136	0
Statutory Dedications	0	473,142	473,142
Interim Emergency Board	0	0	0
Federal Funds	2,190,374	1,480,697	(709,677)
Total	\$38,245,514	\$39,524,602	\$1,279,088
Т. О.	167	160	(7)

Comparison of Budgeted to Total Recommended

### 08\_401 — C. Paul Phelps Correctional Center

Existing Operating Budget as of 12/1/10	Recommended FY 2011-2012	Over/Under EOB		
\$19,590,419	\$18,691,764	(\$898,655)		
51,001	51,001	0		
1,711,590	1,348,178	(363,412)		
0	583,152	583,152		
0	0	0		
0	0	0		
\$21,353,010	\$20,674,095	(\$678,915)		
302	276	(26)		
	as of 12/1/10 \$19,590,419 51,001 1,711,590 0 0 0 0 \$21,353,010	as of 12/1/10         FY 2011-2012           \$19,590,419         \$18,691,764           51,001         51,001           1,711,590         1,348,178           0         583,152           0         0           0         0           \$21,353,010         \$20,674,095		

Comparison of Budgeted to Total Recommended

### 08\_402 — Louisiana State Penitentiary

Means of Financing & Table of Organization	Existing Operating Budget as of 12/1/10	Recommended FY 2011-2012	Over/Under EOB
General Fund (Direct)	\$118,632,006	\$113,813,983	(\$4,818,023)
Total Interagency Transfers	172,500	172,500	0
Fees and Self-generated Revenues	7,265,598	6,760,469	(505,129)
Statutory Dedications	0	3,204,193	3,204,193
Interim Emergency Board	0	0	0
Federal Funds	0	0	0
Total	\$126,070,104	\$123,951,145	(\$2,118,959)
Т. О.	1,580	1,409	(171)

### 08\_405 — Avoyelles Correctional Center

Means of Financing & Table of Organization	Existing Operating Budget as of 12/1/10	Recommended FY 2011-2012	Over/Under EOB
General Fund (Direct)	\$23,945,163	\$21,335,992	(\$2,609,171)
Total Interagency Transfers	51,001	51,001	0
Fees and Self-generated Revenues	1,922,764	614,461	(1,308,303)
Statutory Dedications	0	3,420,333	3,420,333
Interim Emergency Board	0	0	0
Federal Funds	0	0	0
Total	\$25,918,928	\$25,421,787	(\$497,141)
Т. О.	325	0	(325)

Comparison of Budgeted to Total Recommended

### 08\_406 — Louisiana Correctional Institute for Women

Comparison of Budgeted to Total Recommended				
Means of Financing & Table of Organization	Existing Operating Budget as of 12/1/10	Recommended FY 2011-2012	Over/Under EOB	
General Fund (Direct)	\$20,394,481	\$19,766,554	(\$627,927)	
Total Interagency Transfers	51,001	51,001	0	
Fees and Self-generated Revenues	1,683,724	1,442,983	(240,741)	
Statutory Dedications	0	578,675	578,675	
Interim Emergency Board	0	0	0	
Federal Funds	0	0	0	
Total	\$22,129,206	\$21,839,213	(\$289,993)	
Т. О.	286	274	(12)	

Comparison of Budgeted to Total Recommended

### 08\_407 — Winn Correctional Center

Means of Financing & Table of Organization	Existing Operating Budget as of 12/1/10	Recommended FY 2011-2012	Over/Under EOB
General Fund (Direct)	\$17,310,599	\$17,239,600	(\$70,999)
Total Interagency Transfers	51,001	51,001	0
Fees and Self-generated Revenues	124,782	124,782	0
Statutory Dedications	0	46,036	46,036
Interim Emergency Board	0	0	0
Federal Funds	0	0	0
Total	\$17,486,382	\$17,461,419	(\$24,963)
Т. О.	0	0	0

### 08\_408 — Allen Correctional Center

Means of Financing & Table of Organization	Existing Operating Budget as of 12/1/10	Recommended FY 2011-2012	Over/Under EOB
General Fund (Direct)	\$17,360,159	\$17,240,140	(\$120,019)
Total Interagency Transfers	51,001	51,001	0
Fees and Self-generated Revenues	112,583	112,583	0
Statutory Dedications	0	46,036	46,036
Interim Emergency Board	0	0	0
Federal Funds	0	0	0
Total	\$17,523,743	\$17,449,760	(\$73,983)
Т. О.	0	0	0

Comparison of Budgeted to Total Recommended

### 08\_409 — Dixon Correctional Institute

Comparison of Budgeted to Total Recommended

Means of Financing & Table of Organization	Existing Operating Budget as of 12/1/10	Recommended FY 2011-2012	Over/Under EOB
General Fund (Direct)	\$35,982,599	\$35,503,506	(\$479,093)
Total Interagency Transfers	1,621,588	357,800	(1,263,788)
Fees and Self-generated Revenues	2,428,643	2,171,922	(256,721)
Statutory Dedications	0	996,635	996,635
Interim Emergency Board	0	0	0
Federal Funds	0	0	0
Total	\$40,032,830	\$39,029,863	(\$1,002,967)
T. O.	488	435	(53)

### 08\_412 — J. Levy Dabadie Correctional Center

Means of Financing & Table of Organization	Existing Operating Budget as of 12/1/10	Recommended FY 2011-2012	Over/Under EOB
General Fund (Direct)	\$9,321,972	\$4,543,586	(\$4,778,386)
Total Interagency Transfers	305,619	191,707	(113,912)
Fees and Self-generated Revenues	1,415,342	326,878	(1,088,464)
Statutory Dedications	0	1,114,680	1,114,680
Interim Emergency Board	0	0	0
Federal Funds	0	0	0
Total	\$11,042,933	\$6,176,851	(\$4,866,082)
Т. О.	149	0	(149)

### 08\_413 — Elayn Hunt Correctional Center

Means of Financing & Table of Organization	Existing Operating Budget as of 12/1/10	Recommended FY 2011-2012	Over/Under EOB
General Fund (Direct)	\$53,682,418	\$50,564,155	(\$3,118,263)
Total Interagency Transfers	2,148,304	216,184	(1,932,120)
Fees and Self-generated Revenues	2,737,831	2,548,722	(189,109)
Statutory Dedications	0	1,410,744	1,410,744
Interim Emergency Board	0	0	0
Federal Funds	0	0	0
Total	\$58,568,553	\$54,739,805	(\$3,828,748)
T. O.	762	683	(79)

Comparison of Budgeted to Total Recommended

### 08\_414 — David Wade Correctional Center

Comparison of Budgeted to Total Recommended				
Means of Financing & Table of Organization	Existing Operating Budget as of 12/1/10	Recommended FY 2011-2012	Over/Under EOB	
General Fund (Direct)	\$36,910,741	\$35,084,346	(\$1,826,395)	
Total Interagency Transfers	153,003	153,003	0	
Fees and Self-generated Revenues	2,634,057	2,175,956	(458,101)	
Statutory Dedications	0	988,509	988,509	
Interim Emergency Board	0	0	0	
Federal Funds	0	0	0	
Total	\$39,697,801	\$38,401,814	(\$1,295,987)	
T. O.	533	488	(45)	

Comparison of Budgeted to Total Recommended

### 08\_416 — B.B. Sixty Rayburn Correctional Center

Means of Financing & Table of Organization	Existing Operating Budget as of 12/1/10	Recommended FY 2011-2012	Over/Under EOB
General Fund (Direct)	\$24,365,379	\$23,101,992	(\$1,263,387)
Total Interagency Transfers	105,436	102,002	(3,434)
Fees and Self-generated Revenues	1,652,105	1,495,981	(156,124)
Statutory Dedications	0	649,491	649,491
Interim Emergency Board	0	0	0
Federal Funds	0	0	0
Total	\$26,122,920	\$25,349,466	(\$773,454)
Т. О.	352	306	(46)

## 08\_415 — Adult Probation and Parole

Means of Financing & Table of Organization	Existing Operating Budget as of 12/1/10	Recommended FY 2011-2012	Over/Under EOB
General Fund (Direct)	\$44,837,643	\$42,761,033	(\$2,076,610)
Total Interagency Transfers	125,280	0	(125,280)
Fees and Self-generated Revenues	17,571,665	21,037,594	3,465,929
Statutory Dedications	54,000	1,409,366	1,355,366
Interim Emergency Board	0	0	0
Federal Funds	0	0	0
Total	\$62,588,588	\$65,207,993	\$2,619,405
T. O.	817	812	(5)



This page has been intentionally left blank.

# SCHEDULE 08B - PUBLIC SAFETY SERVICES

Schedule 08B - Public Safety Services includes 8 budget units: Office of Management and Finance,Office of State Police,Office of Motor Vehicles,Office of Legal Affairs,Office of State Fire Marshal,Louisiana Gaming Control Board,Liquefied Petroleum Gas Commission, and Louisiana Highway Safety Commission.

#### **Existing Operating Budget** Recommended Means of Financing & Table of Organization Over/Under EOB as of 12/1/10 FY 2011-2012 General Fund (Direct) \$17,762,333 \$4,893,150 (\$12,869,183) Total Interagency Transfers 43,548,946 41,870,344 (1,678,602) 141,838,823 8,202,512 Fees and Self-generated Revenues 133,636,311 Statutory Dedications 440,115,684 152,057,000 (288,058,684) Interim Emergency Board 0 0 0 Federal Funds 35,835,049 40,510,012 4,674,963 Total \$670,898,323 \$381,169,329 (\$289,728,994) T. O. 2,862 2,678 (184)

#### **Public Safety Services**

#### **BUDGET HIGHLIGHTS:**

- The Department of Public Safety (DPS) will offer eligible employees the opportunity to retire and be re-hired in a part-time capacity (Workforce Reduction Plan). By allowing DPS to immediately hire qualified personnel on a part-time basis, essential services will continue to be performed. In addition, this plan will allow managers to move personnel within the agency to where a higher demand for services is needed. DPS anticipates that 10% of eligible retirees will take advantage of this program for a savings of \$1.15 million.
- Louisiana State Police, the Governor's Office of Homeland Security and Emergency Preparedness, and the Office of Juvenile Justice will consolidate and share administrative functions such as human resources, information technology, and finance for the three agencies. Consolidation will eliminate duplication of effort in these agencies in desktop support, server and network support, operating costs and personnel. This consolidation will provide total savings of \$1.23 million and the net reduction of 16 positions while maintaining a high level of service in these areas.
- DPS is budgeted for 1,048 State Trooper positions. Of these positions, 637 are assigned to patrolling the state's roadways.
- Includes a means of financing substitution in the Office of State Police to increase funding in the statutory dedicated Transportation Trust Fund by \$26.5 million and to decrease funding in State General Fund by the same amount.
- Includes an increase in Fees and Self Generated Revenue budget authority of \$7.7 million in the Office of State Police for Local Agency Compensated Enforcement (LACE) Detail and Escort Fees to cover the increased amount of overtime being worked by State Troopers on these details.
- As a result of an increase in third-party testers providing road skills test, fewer road skills tests are being performed by the Office of Motor Vehicles (OMV), which results in savings of \$817,000.
- Includes \$900,000 to the State Fire Marshal's Office for overtime for existing personnel and compensation for temporary personnel who provide timely plan reviews, periodic inspection of sleeping facilities and occupancies subject to overcrowding, and outreach programs to install smoke detectors in critical areas.
- Includes a \$6 million increase in Federal budget authority in the Louisiana Highway Safety Commission (LHSC) to accept funding from the National Highway Traffic Safety Administration (NHTSA) for an Electronic DWI Arrest Report System which will automate existing DWI arrest procedures.
- A supplementary recommendation of \$811,454, from the Overcollections Fund, is included in the Total Recommended amounts for this department, contingent upon the legislative approval of transfer of fund balances, not including the sale of correctional facilities, delineated in the funds bill to the Overcollections Fund in the amount of \$341,524,780. To the extent that the additional revenues incorporated for appropriation from these sources are not sufficient to fully fund all of the supplementary budget recommendations designated from these sources, such supplementary budget recommendations, including this appropriation, shall be funded on a pro rata basis. See Preamble Section 18 C(2).

#### PERFORMANCE INDICATORS:

#### 08\_418 – Office of Management and Finance

Performance Indicator	EOB Standard as of 12/01/10	Recommended FY 2011-2012	Over/Under EOB
Percentage of annual audit plan achieved	94%	94%	0%
Percentage of deposits classified (recorded in the general ledger) within 2 weeks of receipt	90%	90%	0%
Percentage of time the department's computer network is available	99%	99%	0%

08_419 - Office	of State Police
-----------------	-----------------

Performance Indicator	EOB Standard as of 12/01/10	Recommended FY 2011-2012	Over/Under EOB
Number of fatalities per 100 million miles	2	2	0
Percentage of distributed information of convicted child predators and sex offenders	100%	100%	0%
Percentage of time the statewide radio communications network is available	95%	98%	3%

### 08\_420 - Office of Motor Vehicles

Performance Indicator	EOB Standard as of 12/01/10	Recommended FY 2011-2012	Over/Under EOB
Number of walk-in customer transactions	2,802,764	3,355,276	552,512
Number of driver's licenses issued	1,108,683	1,147,302	38,619
Number of transactions completed via internet	271,526	316,984	45,458

### 08\_421 – Office of Legal Affairs

Performance Indicator	EOB Standard as of 12/01/10	Recommended FY 2011-2012	Over/Under EOB
Number of rules, regulations, contracts, expungements and legislation drafted/reviewed/opposed for each of the budget unit heads of Public Safety Services	580	580	0
Annual average number of hours of legal assistance provided per attorney to agencies within Public Safety Services	1,000	1,000	0
Number of proceedings where OLA attorneys provide representation before courts, boards, commissions, and administrative hearing panels	875	875	0

### 08\_422 – Office of State Fire Marshal

Performance Indicator	EOB Standard as of 12/01/10	Recommended FY 2011-2012	Over/Under EOB
Percentage of final inspections completed within two weeks of the date requested	93%	95%	2%
Percentage of required healthcare inspections conducted	90%	90%	0%
Percentage of investigations cleared (during FY)	90%	90%	0%

### 08\_423 – Louisiana Gaming Control Board

Performance Indicator	EOB Standard as of 12/01/10	Recommended FY 2011-2012	Over/Under EOB
Percentage of known unsuitable persons that were denied a license or permit	100%	100%	0%
Number of licenses and permits issued – Casino Gaming	230	184	(46)
Number of licenses and permits issued – Video Poker	300	240	(60)

### 08\_424 – Liquefied Petroleum Gas Commission

Performance Indicator	EOB Standard as of 12/01/10	Recommended FY 2011-2012	Over/Under EOB
Number of fires and accidents related to liquefied petroleum gas and anhydrous ammonia	14	13	(1)
Percentage of compliance audits with no violation charges	95%	95%	0
Number of routine inspections and inspection activities performed	30,600	33,000	2,400

#### 08\_425 – Louisiana Highway Safety Commission

Performance Indicator	EOB Standard as of 12/01/10	Recommended FY 2011-2012	Over/Under EOB
Percent change in traffic fatalities per 100 vehicle miles traveled	New Indicator for FY 2011-2012	(6%)	(6%)
Increase in child safety belt usage statewide	1.0%	1.8%	0.8%
Percent change in fatal and injury crashes among drivers ages 15-24	0.2%	0.2%	0%

### 08\_418 — Office of Management and Finance

Means of Financing & Table of Organization	Existing Operating Budget as of 12/1/10	Recommended FY 2011-2012	Over/Under EOB
General Fund (Direct)	\$0	\$0	\$0
Total Interagency Transfers	6,519,532	6,404,600	(114,932)
Fees and Self-generated Revenues	23,926,766	22,199,680	(1,727,086)
Statutory Dedications	4,505,927	4,375,549	(130,378)
Interim Emergency Board	0	0	0
Federal Funds	0	0	0
Total	\$34,952,225	\$32,979,829	(\$1,972,396)
T. O.	186	194	8

### 08\_419 — Office of State Police

Comparison of Budgeted to Total Recommended

Means of Financing & Table of Organization	Existing Operating Budget as of 12/1/10	Recommended FY 2011-2012	Over/Under EOB
General Fund (Direct)	\$17,752,333	\$4,893,150	(\$12,859,183)
Total Interagency Transfers	34,805,602	34,317,394	(488,208)
Fees and Self-generated Revenues	57,788,960	68,581,883	10,792,923
Statutory Dedications	413,429,999	122,709,559	(290,720,440)
Interim Emergency Board	0	0	0
Federal Funds	13,213,121	11,098,773	(2,114,348)
Total	\$536,990,015	\$241,600,759	(\$295,389,256)
Т. О.	1,790	1,697	(93)

### 08\_420 — Office of Motor Vehicles

Comparison of Budgeted to Total Recommended

Means of Financing & Table of Organization	Existing Operating Budget as of 12/1/10	Recommended FY 2011-2012	Over/Under EOB
General Fund (Direct)	\$0	\$0	\$0
Total Interagency Transfers	650,000	650,000	0
Fees and Self-generated Revenues	43,454,273	42,961,558	(492,715)
Statutory Dedications	6,371,007	6,565,721	194,714
Interim Emergency Board	0	0	0
Federal Funds	291,336	972,100	680,764
Total	\$50,766,616	\$51,149,379	\$382,763
T. O.	666	568	(98)

# 08\_421 — Office of Legal Affairs

Means of Financing & Table of Organization	Existing Operating Budget as of 12/1/10	Recommended FY 2011-2012	Over/Under EOB
General Fund (Direct)	\$0	\$0	\$0
Total Interagency Transfers	371,496	0	(371,496)
Fees and Self-generated Revenues	4,513,543	4,552,882	39,339
Statutory Dedications	0	0	0
Interim Emergency Board	0	0	0
Federal Funds	0	0	0
Total	\$4,885,039	\$4,552,882	(\$332,157)
Т. О.	11	10	(1)

# 08\_422 — Office of State Fire Marshal

1			
Means of Financing & Table of Organization	Existing Operating Budget as of 12/1/10	Recommended FY 2011-2012	Over/Under EOB
General Fund (Direct)	\$10,000	\$0	(\$10,000)
Total Interagency Transfers	1,202,316	270,000	(932,316)
Fees and Self-generated Revenues	3,822,045	3,414,653	(407,392)
Statutory Dedications	14,069,615	16,572,257	2,502,642
Interim Emergency Board	0	0	0
Federal Funds	152,604	152,604	0
Total	\$19,256,580	\$20,409,514	\$1,152,934
Т. О.	182	182	0

Comparison of Budgeted to Total Recommended

### 08\_423 — Louisiana Gaming Control Board

Comparison of Budgled to Total Recommended					
Means of Financing & Table of Organization	Existing Operating Budget as of 12/1/10	Recommended FY 2011-2012	Over/Under EOB		
General Fund (Direct)	\$0	\$0	\$0		
Total Interagency Transfers	0	0	0		
Fees and Self-generated Revenues	0	0	0		
Statutory Dedications	961,603	933,060	(28,543)		
Interim Emergency Board	0	0	0		
Federal Funds	0	0	0		
Total	\$961,603	\$933,060	(\$28,543)		
Т. О.	3	3	0		

Comparison of Budgeted to Total Recommended

### 08\_424 — Liquefied Petroleum Gas Commission

Means of Financing & Table of Organization	Existing Operating Budget as of 12/1/10	Recommended FY 2011-2012	Over/Under EOB
General Fund (Direct)	\$0	\$0	\$0
Total Interagency Transfers	0	0	0
Fees and Self-generated Revenues	0	0	0
Statutory Dedications	777,533	900,854	123,321
Interim Emergency Board	0	0	0
Federal Funds	0	0	0
Total	\$777,533	\$900,854	\$123,321
Т. О.	11	11	0

# 08\_425 — Louisiana Highway Safety Commission

Means of Financing & Table of Organization	Existing Operating Budget as of 12/1/10	Recommended FY 2011-2012	Over/Under EOB
General Fund (Direct)	\$0	\$0	\$0
Total Interagency Transfers	0	228,350	228,350
Fees and Self-generated Revenues	130,724	128,167	(2,557)
Statutory Dedications	0	0	0
Interim Emergency Board	0	0	0
Federal Funds	22,177,988	28,286,535	6,108,547
Total	\$22,308,712	\$28,643,052	\$6,334,340
T. O.	13	13	0



This page has been intentionally left blank.

# SCHEDULE 08C - YOUTH SERVICES

Schedule 08C - Youth Services includes 1 budget unit: Office of Juvenile Justice.

### Youth Services

Means of Financing & Table of Organization	Existing Operating Budget as of 12/1/10	Recommended FY 2011-2012	Over/Under EOB		
General Fund (Direct)	\$132,503,192	\$117,173,389	(\$15,329,803)		
Total Interagency Transfers	16,408,449	16,070,644	(337,805)		
Fees and Self-generated Revenues	2,068,507	2,185,507	117,000		
Statutory Dedications	375,000	2,367,953	1,992,953		
Interim Emergency Board	0	0	0		
Federal Funds	789,488	891,796	102,308		
Total	\$152,144,636	\$138,689,289	(\$13,455,347)		
Т. О.	1,111	1,053	(58)		

Comparison of Budgeted to Total Recommended

#### **BUDGET HIGHLIGHTS:**

- The Office of Juvenile Justice (OJJ) serves approximately 5,000 youth in community-based programs; parole and probation programs; and at secure care facilities that include Bridge City Center for Youth (near New Orleans), the Jetson Center for Youth in Baton Rouge, and Swanson Center for Youth in Monroe.
- Twenty-six Authorized (Appropriated) Table of Organization Full Time Equivalent (T.O. FTE) positions are reduced for a savings of \$1.5 million in State General Fund. OJJ is transitioning to the LaMod secure care therapeutic model which aligns OJJ with the Missouri Youth Service's (M.Y.S.I.) method of treatment in secure care facilities. This model calls for reduced numbers of youth per dormitory and therapeutic models for secure care environments. As a result of the transition to the LaMod model:
  - One T.O. FTE and \$76,033 in State General Fund are reduced from the Administration program.
  - Nine T.O. FTEs and \$548,226 million in State General Fund are reduced from the Swanson Center for Youth.
  - Four T.O. FTEs and \$260,481 State General Fund are reduced from the Jetson Center for Youth.
  - Nine T.O. FTEs and \$500,008 State General Fund are reduced from the Bridge City Center for Youth.
  - Three T.O. FTEs and \$201,216 State General Fund are reduced from the Field Services program.
- Louisiana State Police, the Governor's Office of Homeland Security and Emergency Preparedness, and the Office of Juvenile Justice will consolidate and share administrative functions such as human resources, information technology, and finance for the three agencies. Consolidation will eliminate duplication of effort in

these agencies in desktop support, server and network support, operating costs and personnel. As part of this consolidation, 20 T.O. FTE positions are transferred from OJJ to Louisiana State Police and an additional 12 T.O. FTE positions are reduced, providing savings in OJJ of \$0.83 million in State General Fund.

- The Louisiana Department of Children and Family Services, Department of Health and Hospitals, Office of Juvenile Justice and Department of Education are working in collaboration to develop a Coordinated System of Care that will offer an integrated approach to providing services for at-risk children and youth served within the child welfare and juvenile justice populations.
- \$9.1 million in State General Fund is reduced in the Contract Services program due to the elimination of the Day Treatment program.
  - \$1.5 million is reduced in State General Fund from the Contract Services program related to efficiencies in the FINS (Families in Need of Services) population within OJJ.
  - \$4.1 million State General Fund is reduced due to efficiencies related to the reduction of unused slots in the Contract Services program.
- A supplementary recommendation of \$1,807,953, from the Overcollections Fund, is included in the Total Recommended amounts for this department, contingent upon the legislative approval of transfer of fund balances, not including the sale of correctional facilities, delineated in the funds bill to the Overcollections Fund in the amount of \$341,524,780. To the extent that the additional revenues incorporated for appropriation from these sources are not sufficient to fully fund all of the supplementary budget recommendations designated from these sources, such supplementary budget recommendations, including this appropriation, shall be funded on a pro rata basis. See Preamble Section 18 C(2).

#### PERFORMANCE INDICATORS:

#### 08\_403 –Office of Juvenile Justice

Performance Indicator	EOB Standard as of 12/01/2010	Appropriated FY 2011-2012	Over/Under EOB
Recidivism Rate (18-month follow-up)	20%	18%	(2%)
Percentage of staffings with family participation	70%	70%	0%
Percentage of assessments performed within 30 days of arrival	90%	90%	0%

### 08\_403 — Office of Juvenile Justice

Means of Financing & Table of Organization	Existing Operating Budget as of 12/1/10	Recommended FY 2011-2012	Over/Under EOB
General Fund (Direct)	\$132,503,192	\$117,173,389	(\$15,329,803)
Total Interagency Transfers	16,408,449	16,070,644	(337,805)
Fees and Self-generated Revenues	2,068,507	2,185,507	117,000
Statutory Dedications	375,000	2,367,953	1,992,953
Interim Emergency Board	0	0	0
Federal Funds	789,488	891,796	102,308
Total	\$152,144,636	\$138,689,289	(\$13,455,347)
Т. О.	1,111	1,053	(58)

# SCHEDULE 09 - DEPARTMENT OF HEALTH AND HOSPITALS

Schedule 09 - Department of Health and Hospitals includes 14 budget units: Jefferson Parish Human Services Authority,Florida Parishes Human Services Authority,Capital Area Human Services District,Developmental Disabilities Council,Metropolitan Human Services District,Medical Vendor Administration,Medical Vendor Payments,Office of the Secretary,South Central Louisiana Human Services Authority,Office of Aging and Adult Services,Louisiana Emergency Response Network Board,Office of Public Health,Office of Behavioral Health, and Office for Citizens w/Developmental Disabilities.

### Department of Health and Hospitals

Means of Financing & Table of Organization	Existing Operating Budget as of 12/1/10	Recommended FY 2011-2012	Over/Under EOB
General Fund (Direct)	\$1,102,263,115	\$1,730,772,715	\$628,509,600
Total Interagency Transfers	574,553,737	492,202,530	(82,351,207)
Fees and Self-generated Revenues	138,754,685	122,728,140	(16,026,545)
Statutory Dedications	991,828,650	680,444,626	(311,384,024)
Interim Emergency Board	250,667	0	(250,667)
Federal Funds	5,469,516,709	5,108,165,301	(361,351,408)
Total	\$8,277,167,563	\$8,134,313,312	(\$142,854,251)
Т. О.	9,398	8,453	(945)

#### **BUDGET HIGHLIGHTS:**

The Department's FY 2011-2012 budget was developed with a focus on programs and initiatives that will improve health outcomes, while transforming how revenues are managed.

From a revenue side, the budget replaces significant loss in federal funds in Medicaid with State General Fund dollars to preserve provider rates and protect access and services. The budget was built with no reductions to provider rates in Medicaid.

The revenue reduction is largely due to a significant drop in the state's Federal Medical Assistance Percentages Match Rate caused by the flawed federal funding formula that included one-time disaster recovery dollars from Hurricanes Katrina and Rita in our per capita income calculation. Additionally, it reflects the second-year and permanent loss of more than \$130 million in federal dollars from the change in the federal DSH Audit Rule for the LSU Hospital System.

The FY 12 budget also preserves provider rates by incorporating \$49.5 million State General Fund to cover the carryover increases in utilization costs from FY 2011 that are now part of the base needs of the Medicaid budget.

The budget reflects the Department's transformation of various health care systems to better integrate care for some of the state's most at-risk and vulnerable populations.

The programs included in this budget transform how the state's most at-risk and behaviorally-challenged children receive services, how Medicaid enrollees get their care managed, how citizens with developmental disabilities improve access to independent living opportunities and how people in the New Orleans area and various underserved areas get primary care and preventive treatment.

The budget also maximizes the Department's new authority to assist in the costs and make payments to private hospitals that collaborate with state hospitals, public non-state hospitals and local public entities for the purpose of providing access to health care for low income and needy patients.

The budget reflects the annualization of all FY 2010-2011 mid-year reductions pursuant to Executive Order BJ2010-20, the continuation of streamlining initiatives and health care service improvement efforts already underway. Some of those enhancements reflected in this budget include focuses on improving birth outcomes, enhancing access to Medical Homes in underserved areas, right-balancing community care with institutional care for citizens with developmental disabilities, and building local capacity to serve behavioral health needs within communities instead of institutions.

<u>Jefferson Parish Human Services Authority</u>: The FY 2011-2012 Executive Budget reflects a net reduction in total funding of \$4.6 million. The reductions are: State General Fund of \$2.8 million, Interagency Transfers of \$1.9 million. The increase is in Statutory Dedications in the amount of \$241,674.

• A supplementary recommendation of \$496,674 from the Overcollections Fund is included in the Total Recommended amounts for this agency, contingent upon the legislative approval of transfer of fund balances, not including the sale of correctional facilities, delineated in the funds bill to the Overcollections Fund in the amount of \$341,524,780. To the extent that additional revenues incorporated for appropriation from these sources are not sufficient to fully fund all of the supplementary budget recommendations designated from these sources, such supplementary budget recommendations, including this appropriation, shall be funded on a pro rata basis. See Preamble Section 18 C(2).

<u>Florida Parishes Human Services Authority:</u> The FY 2011-2012 Executive Budget reflects a net reduction in total funding of \$2.1 million. The reductions are: State General Fund of \$499,959, Interagency Transfers of \$2 million, Fees and Self Generated Revenues of \$14,740. The increases are \$12,000 in Federal Funds and \$477,884 in Statutory Dedications.

• A supplementary recommendation of \$477,884 from the Overcollections Fund is included in the Total Recommended amounts for this agency, contingent upon the legislative approval of transfer of fund balances, not including the sale of correctional facilities, delineated in the funds bill to the Overcollections Fund in the amount of \$341,524,780. To the extent that additional revenues incorporated for appropriation from these

sources are not sufficient to fully fund all of the supplementary budget recommendations designated from these sources, such supplementary budget recommendations, including this appropriation, shall be funded on a pro rata basis. See Preamble Section 18 C(2).

<u>Capital Area Human Services District:</u> The FY2011-2012 Executive Budget reflects a reduction in total funding of \$3.9 million. The reductions are: State General Fund of \$2.3 million and Interagency Transfers of \$2.2 million. There is an increase of \$652,256 in Statutory Dedications.

• A supplementary recommendation of \$652,256 from the Overcollections Fund is included in the Total Recommended amounts for this agency, contingent upon the legislative approval of transfer of fund balances, not including the sale of correctional facilities, delineated in the funds bill to the Overcollections Fund in the amount of \$341,524,780. To the extent that additional revenues incorporated for appropriation from these sources are not sufficient to fully fund all of the supplementary budget recommendations designated from these sources, such supplementary budget recommendations, including this appropriation, shall be funded on a pro rata basis. See Preamble Section 18 C(2).

<u>Metropolitan Human Services District</u>: The FY 2011-2012 Executive Budget reflects a net reduction in total funding of \$5.6 million. The reductions are: Interagency Transfers of \$6.1 million and Fees and Self Generated Revenues of \$48,112. There is an increase in State General Fund of \$137,890.

• A supplementary recommendation of \$397,904 from the Overcollections Fund is included in the Total Recommended amounts for this agency, contingent upon the legislative approval of transfer of fund balances, not including the sale of correctional facilities, delineated in the funds bill to the Overcollections Fund in the amount of \$341,524,780. To the extent that additional revenues incorporated for appropriation from these sources are not sufficient to fully fund all of the supplementary budget recommendations designated from these sources, such supplementary budget recommendations, including this appropriation, shall be funded on a pro rata basis. See Preamble Section 18 C(2).

South Central Louisiana Human Services Authority: The FY 2011-2012 Executive Budget reflects a net reduction in total funding of \$4.2 million. The increases are: State General Fund of \$16.5 million, Fees and Self Generated Revenues of \$161,994, \$372,681 in Statutory Dedications, and Federal Funds of \$2.6 million. The reduction is: Interagency Transfers of \$23.9 million.

- This agency became active in FY 2010-2011 and their funds were initially received via Interagency Transfers from the Office of Behavioral Health, Office for Citizens with Developmental Disabilities, and the Office of the Secretary. The large increase in State General Fund and decrease in Interagency Transfers is due to the listed agencies giving South Central the funding directly as they will assume all the duties and responsibilities for services delivered. This is not new funding but a technical adjustment to the department as a whole.
- A supplementary recommendation of \$372,681 from the Overcollections Fund is included in the Total Recommended amounts for this agency, contingent upon the legislative approval of transfer of fund balances, not including the sale of correctional facilities, delineated in the funds bill to the Overcollections Fund in the amount of \$341,524,780. To the extent that additional revenues incorporated for appropriation from these sources are not sufficient to fully fund all of the supplementary budget recommendations designated from these sources, such supplementary budget recommendations, including this appropriation, shall be funded on a pro rata basis. See Preamble Section 18 C(2).

<u>Developmental Disabilities Council (DDC)</u>: The FY 2011-2012 Executive Budget reflects a net increase in total funding of \$78,931. The budget reflects a decrease in State General Fund of \$34,780 and an increase in Federal Funds of \$113,711. The State General Fund decrease includes a reduction in contracts of \$34,656. The awarded Federal Developmental Disabilities Grant requires an increase in Federal Fund authority.

#### MEDICAID

<u>Medical Vendor Administration (MVA)</u>: The FY 2011-2012 Executive Budget reflects a net increase in total funding of \$45 million. The increases are: Federal Funds of \$31.4 million, Statutory Dedications of \$2.6 million, Interagency Transfers of \$5.9 million, and State General Fund of \$5.1 million. The bulk of the increase is due to the

Coordinated System of Care initiative that integrates services previously provided by four different child-serving agencies into a single continuum of care for the state's most at-risk and behaviorally-challenged children. Also included in the increases are:

- \$11.7 million (\$1.2 million State General Fund) to perform enhancements to the Medicaid Eligibility Determination System.
- \$5.7 million (\$1.4 million State General Fund) to upgrade diagnosis codes which will reduce costly payment errors.
- \$4.9 million (\$2.5 million State General Fund) for outpatient diagnostic utilization management. This is resulting in \$5.4 million in State General Fund savings in Medical Vendor Payments.
- A supplementary recommendation of \$2,497,267 from the Overcollections Fund, is included in the Total Recommended amounts for this agency, contingent upon the legislative approval of transfer of fund balances, not including the sale of correctional facilities, delineated in the funds bill to the Overcollections Fund in the amount of \$341,524,780. To the extent that additional revenues incorporated for appropriation from these sources are not sufficient to fully fund all of the supplementary budget recommendations designated from these sources, such supplementary budget recommendations, including this appropriation, shall be funded on a pro rata basis. See Preamble Section 18 C(2).

<u>Medical Vendor Payments (MVP)</u>: The FY 2011-2012 Executive Budget reflects a net decrease in total funding of \$40.9 million. There is a reduction in Federal Funds of \$387.4 million. State General Fund is increasing by \$671 million and Interagency Transfers is increasing by \$5.2 million. The other decreases are from Self-Generated of \$1.5 million and Statutory Dedications of \$328.2 million. The reduction in federal funds is mainly due to the drop in the FMAP from the current budgeted rate of 74.76% to 69.34%.

- The budget achieves savings through several different mechanisms. This includes \$25.7 million (\$7.9 million State General Fund) from reforming the Community Care Program, \$16.1 million (\$4.9 million State General Fund) from pharmacy rebasing and \$5.6 million (\$1.7 million State General Fund) in savings from Claim Check. Claim Check review optimizes claims processing to provide greater payment accuracy and helps ensure integrity of the payments.
- \$3.5 million in savings (\$1.1 million State General Fund) are achieved from annualizing diabetes selfmanagement training which is a collaborative process through which people with, or at risk for, diabetes gain the knowledge and skills needed to modify behavior and successfully manage the disease and its related conditions. Also, \$3.2 million (\$968,192 State General Fund) savings are built in for a reduction in costs related

to pre-term births because of the Department's Birth Outcomes initiative that promotes the use of 17-OH Progesterone in high-risk pregnancies to prevent prematurity. \$21.3 million in savings (\$6.5 million State General Fund) are achieved by annualizing the August 2010 rate reduction for private providers.

- \$129 million (\$39.5 million State General Fund) is provided for carryover utilization increases. This money is used to fund the base needs of Medicaid and is needed to reimburse hospitals, physicians, nursing homes, waiver services providers and all other Medicaid providers at the current rates. \$32.5 million (\$10 million State General Fund) is also provided for pharmacy utilization.
- \$213.1 million is provided for nursing home rebasing and funded by \$65.3 million in Statutory Dedications from the Medicaid Trust Fund for the Elderly and \$147.8 million from federal funds. Nursing home rates will be cut effective June 30, 2011 based on published rules, eliminating the need to annualize the rebasing from the current fiscal year with State General Fund.
- A supplementary recommendation of \$85,738,555 from the Overcollections Fund and matching federal dollars of \$193,904,486 (\$279,643,041 total means of financing), is included in the Total Recommended amounts for this agency. This item is Contingent upon the legislative approval of the sale of correctional facilities. Should the amounts of the proceeds be less than this amount, the appropriation to the Department of Health and Hospitals shall be reduced by a like amount.
- A supplementary recommendation of \$265,123,566 from the Overcollections Fund and matching federal dollars of \$599,597,799 (\$864,721,365 total means of financing), is included in the Total Recommended amounts for this agency, contingent upon the legislative approval of transfer of fund balances, not including the sale of correctional facilities, delineated in the funds bill to the Overcollections Fund in the amount of \$341,524,780. To the extent that additional revenues incorporated for appropriation from these sources are not sufficient to fully fund all of the supplementary budget recommendations designated from these sources, such supplementary budget recommendations, including this appropriation, shall be funded on a pro rata basis. See Preamble Section 18 C(2).

There are also unavoidable increases in the Medicaid program because of federal requirements including:

- \$47.7 million State General Fund for Medicare Part D or "Clawback" payments for prescription drugs for dual eligibles (those eligible for Medicare and Medicaid).
- \$9.1 million (\$2.2 million State General Fund) for Medicare Part A and B premiums.
- \$8.4 million (\$2.6 million State General Fund) for Federally Qualified Health Centers and Rural Health Centers. These centers must be funded as they enroll in this program.

There is a \$43.8 million (\$17 million of State General Fund) increase in Uncompensated Care Cost (UCC) payments to public hospitals, state psychiatric hospitals, and other hospitals.

Additionally, the department is providing \$62.4 million (\$24.3 million State General Fund) as funding for the LSU Hospitals utilizing the UPL mechanism to maximize state funds and access federal funds. There is also \$266 million in the Private Provider Program to pay UPL payments under the new UPL program.

#### OTHER DHH OFFICES

<u>Office of the Secretary</u>: The FY 2011-2012 Executive Budget reflects a net reduction in total funding of \$31.8 million. The reductions are: State General Fund of \$1.3 million; Interagency Transfers of \$22.5 million; Fees and Self-generated Revenues of \$6.2 million; Statutory Dedications of \$599,322; and Federal Funds of \$1.2 million. The Interagency Transfers decrease is due primarily to the transfer of the community development block grant for the Greater New Orleans Community Health Connection (GNOCHC) clinics to the Medical Vendor Payments. The Federal Funds reduction is primarily due to the reduction of excess budget authority. The State General Fund reduction includes the annualization of FY 2010-2011 mid-year budget reduction of \$3.2 million and 37 T.O. The Fees and Self-generated Revenue reduction includes the non-recurring of Hotel Dieu bond payment to the Louisiana Public Facilities Authority.

• A supplementary recommendation of \$748,884, from the Overcollections Fund, is included in the Total Recommended amounts for this agency, contingent upon the legislative approval of transfer of fund balances, not including the sale of correctional facilities, delineated in the funds bill to the Overcollections Fund in the amount of \$341,524,780. To the extent that the additional revenues incorporated for appropriation from these

sources are not sufficient to fully fund all of the supplementary budget recommendations designated from these sources, such supplementary budget recommendations, including this appropriation, shall be funded on a pro rata basis. See Preamble Section 18 C(2).

Office of Aging and Adult Services (OAAS): The FY 2011-2012 Executive Budget reflects a reduction in total funding of \$6.7 million. The reductions are: State General Fund of \$3.1million, Interagency Transfers of \$1.2 million, Fees and Self Generated of \$898,535 and Federal Funds of \$1.8 million. There is also an increase in Statutory Dedications of \$223,729. The reduction is due to the privatization of the John J. Hainkel Jr. Home and Rehabilitation Center, the streamlining and privatization of certain OAAS administrative functions, such as Nursing Facility Admission Review, and the non-recur of Federal Systems Transformation Grant and funds received from the Office of Public Health for H1N1 preparedness.

- OAAS's T.O. decreases by 154.
- A total of \$8.4 million in reductions is due to the John J. Hainkel Jr. Home and Rehabilitation Center being privatized. 135 T.O. will be reduced and one T.O. will be transferred to the Villa Feliciana Medical Complex Program to serve as a monitor for the Hainkel Home.
- \$1,092,302 of State General Fund, \$196,381 of Interagency Transfers, \$21,820 of Statutory Dedications and 20 T.O. will be reduced as OAAS streamlines operations and reduces administrative staff. 13 T.O. will be from the central and regional headquarters offices and 7 T.O. will be from the privatization of Nursing Facility Admission Review.
- A \$1.5 million increase in Interagency Transfers from Medical Vendor Administration for the Money Follows the Person Program, which is designed to provide home and community based services to the elderly and adults with disabilities.
- A supplementary recommendation of \$264,595 from the Overcollections Fund, is included in the Total Recommended amounts for this agency, contingent upon the legislative approval of transfer of fund balances, not including the sale of correctional facilities, delineated in the funds bill to the Overcollections Fund in the amount of \$341,524,780. To the extent that additional revenues incorporated for appropriation from these sources are not sufficient to fully fund all of the supplementary budget recommendations designated from these sources, such supplementary budget recommendations, including this appropriation, shall be funded on a pro rata basis. See Preamble Section 18 C(2).

Louisiana Emergency Response Network (LERN) Board: The FY 2011-2012 Executive Budget reflects a net reduction of \$322,462, which includes a reduction of \$352,368 in State General Fund and an increase in Statutory Dedications of \$29,906.

• A supplementary recommendation of \$29,906 from the Overcollections Fund, is included in the Total Recommended amounts for this agency, contingent upon the legislative approval of transfer of fund balances, not including the sale of correctional facilities, delineated in the funds bill to the Overcollections Fund in the amount of \$341,524,780. To the extent that additional revenues incorporated for appropriation from these sources are not sufficient to fully fund all of the supplementary budget recommendations designated from these sources, such supplementary budget recommendations, including this appropriation, shall be funded on a pro rata basis. See Preamble Section 18 C(2).

<u>Office of Public Health (OPH)</u>: The FY 2011-2012 Executive Budget reflects a net reduction of \$22.7 million. The reductions are: State General Fund of \$18.8 million, Interagency Transfers of \$886,901, Fees and Self Generated of \$72,978 and Federal Funds of \$3.4 million. There is also an increase in Statutory Dedications of \$405,798. The

reduction is due to the annualization of the FY 2010-2011 mid-year reductions, consolidation of OPH administration functions to reduce duplication of effort, and the reduction of low performing activities and contracts.

- OPH's T.O. decreases by 156.
- \$1.6 million of State General Fund expenditures and 12 T.O. will be reduced as administrative functions in OPH's central and regional offices are consolidated to reduce duplication of effort.
- \$12.8 million of State General Fund expenditures, \$1.2 million of Interagency Transfers expenditures and a reduction of 143 T.O. FTEs are being annualized from the FY 2010-2011 mid-year reduction.
- \$584,344 of State General Fund and 1 T.O. is being reduced as the office transfers state match for a bioterrorism response grant from State General Fund to an in-kind match.
- A supplementary recommendation of \$1,260,317 from the Overcollections Fund, is included in the Total Recommended amounts for this agency, contingent upon the legislative approval of transfer of fund balances, not including the sale of correctional facilities, delineated in the funds bill to the Overcollections Fund in the amount of \$341,524,780. To the extent that additional revenues incorporated for appropriation from these sources are not sufficient to fully fund all of the supplementary budget recommendations designated from these sources, such supplementary budget recommendations, including this appropriation, shall be funded on a pro rata basis. See Preamble Section 18 C(2).

<u>Office of Behavioral Health (OBH)</u>: The FY 2011-2012 Executive Budget reflects a reduction in total funding of \$39 million. The reductions are: State General Fund of \$40.5 million, Interagency Transfers of \$6.5 million, Fees and Self Generated Revenues of \$6 million, Interim Emergency Board of \$250,667, and Federal Funds of \$1.5 million. There is an increase in Statutory Dedications in the amount of \$15.9 million.

- \$16.3 million in savings is achieved from efficiencies and reductions in duplicative services through consolidations of administrative functions, regional management offices and pharmacies as a result of the merger of the Office of Mental Health and the Office of Addictive Disorders into the Office of Behavioral Health, offset by a one-time cost of \$10.5 million for the transition from clinics to the Coordinated System of Care private providers.
- \$8.9 million total funding reduction (\$1.1 million Interagency Transfers, \$7.8 million Fees and Self Generated Revenues) to non-recur one time funding for services related to the Deepwater Horizon Oil Spill.
- \$8.2 million increase in State General Fund to comply with a court order to remove clients from the waiting list in 30 days or less to be placed in a competency restoration inpatient hospital at the Eastern Louisiana Mental Health Systems hospital.
- A supplementary recommendation of \$15,335,231 from the Overcollections Fund is included in the Total Recommended amounts for this agency, contingent upon the legislative approval of transfer of fund balances, not including the sale of correctional facilities, delineated in the funds bill to the Overcollections Fund in the amount of \$341,524,780. To the extent that additional revenues incorporated for appropriation from these

sources are not sufficient to fully fund all of the supplementary budget recommendations designated from these sources, such supplementary budget recommendations, including this appropriation, shall be funded on a pro rata basis. See Preamble Section 18 C(2).

<u>Office for Citizens with Developmental Disabilities (OCDD)</u>: The FY 2011-2012 Executive Budget reflects a net decrease in total funding of \$25.9 million. The budget reflects an increase in State General Fund of \$5.6 million. The reductions are Interagency Transfers of \$26 million; Fees and Self-generated Revenues of \$1.4 million; Statutory Dedications of \$3.9 million; and Federal Funds of \$130,230.

- \$10 million of Interagency Transfers and 115 T.O. FTEs in reductions are due to annualization of reductions under Executive Order BJ2010-20.
- \$10 million of Interagency Transfers and 113 T.O. FTEs in reductions are achieved by transitioning individuals with low level support needs from institutions to more independent living settings with supports in FY 11 and continuing those transitions on a voluntary basis for individuals with slightly higher level needs in FY 12.
- A \$2.3 million of State General Fund reduction is due to the transfer of this funding to South Central Louisiana Human Services Authority.
- A supplementary recommendation of \$724,847, from the Overcollections Fund, is included in the Total Recommended amounts for this agency, contingent upon the legislative approval of transfer of fund balances, not including the sale of correctional facilities, delineated in the funds bill to the Overcollections Fund in the amount of \$341,524,780. To the extent that the additional revenues incorporated for appropriation from these sources are not sufficient to fully fund all of the supplementary budget recommendations designated from these sources, such supplementary budget recommendations, including this appropriation, shall be funded on a pro rata basis. See Preamble Section 18 C(2).

#### PERFORMANCE INDICATORS:

Performance Indicator	EOB Standard as of 12/01/2010	Recommended FY 2011-2012	Over/Under EOB
Percentage of adults receiving Assertive Community Treatment (ACT) services who remained in the community without hospitalization.	90%	90%	0%
Percentage of adults with addictive disorders who successfully completed treatment	50%	50%	0%
Percentage of adults with mental illness employed in community-based employment	25%	25%	0%

#### 09\_300 – Jefferson Parish Human Services Authority

#### 09\_301 – Florida Parishes Human Services Authority

Performance Indicator	EOB Standard as of 12/01/2010	Recommended FY 2011-2012	Over/Under EOB
The total unduplicated number of individuals receiving developmental disabilities community-based services	556	475	0
Percentage of individuals receiving outpatient treatment for three months or more (Addictive Disorders)	40%	40%	0%
Percentage of individuals successfully completing the Primary Inpatient- Adult treatment program (Addictive Disorders)	88%	88%	0%

Performance Indicator	EOB Standard as of 12/01/2010	Recommended FY 2011-2012	Over/Under EOB
Percent reduction in smoking during pregnancy	20%	26%	0%
Percentage increase in positive attitude of non-use of drugs or substances	15%	15%	0%
Percentage of clients successfully completing outpatient treatment program (Addictive Disorders)	50%	65%	0%

### 09\_302 - Capital Area Human Services District

### 09\_303 – Developmental Disabilities Council

Performance Indicator	EOB Standard as of 12/01/2010	Recommended FY 2011-2012	Over/Under EOB
Number of individuals provided peer to peer support opportunities statewide	10,250	9,380	(870)
Number of information and referral services provided	28,000	25,620	(2,740)
Number of training sessions provided statewide	290	265	(25)

#### 09\_304 – Metropolitan Human Services District

Performance Indicator	EOB Standard as of 12/01/2010	Recommended FY 2011-2012	Over/Under EOB
The total unduplicated count of people receiving state-funded developmental disabilities community-based services	400	475	0
Percentage of clients continuing treatment for 90 days or more	40%	40%	0%
Percentage of persons served in Community Mental Health Centers (CMHC) that have been maintained in the community for the past six months	98%	98%	0%

#### 09\_305 – Medical Vendor Administration

Performance Indicator	EOB Standard as of 12/01/2010	Recommended FY 2011-2012	Over/Under EOB
Percentage of Community CARE enrollees who select a provider	35%	30%	(5%)
Percentage of complaint investigations conducted within 30 days after receipt by the Health Standards section of Medical Vendor Administration	95%	95%	0%
Estimated percentage of children potentially eligible for coverage under Medicaid or LaCHIP who remain uninsured	5.0%	5.3%	0.3%

#### 09\_306 - Medical Vendor Payment

Performance Indicator	EOB Standard as of 12/01/2010	Recommended FY 2011-2012	Over/Under EOB
Percentage of 14 key HEDIS measures that are at or above the 25th percentile HEDIS benchmark	50%	37%	(13%)
Percentage of children that have at least six well-visits within the first 15 months of life	52%	54%	2%
Percentage change in number of persons served in community-based waiver services	9.0%	6.4%	(2.6%)

### $09_{307}$ – Office of the Secretary

Performance Indicator	EOB Standard as of 12/01/2010	Recommended FY 2011-2012	Over/Under EOB
Percentage of Office of the Secretary indicators meeting or exceeding targeted standards	80%	75%	(5%)
Percentage of cases litigated successfully	90%	85%	(5%)
Percentage of all Medicaid financial/forecast documents and requests submitted in accordance with executive management and legislative timelines	99%	99%	0%

### 09\_309 - South Central Louisiana Human Services Authority

Performance Indicator	EOB Standard as of 12/01/2010	Recommended FY 2011-2012	Over/Under EOB
The number of services rendered by SCLHSA	113,500	130,000	0
Number of crisis visits in all SCLHSA Mental Health Clinics	1,683	1,683	0
Number of people receiving cash subsidy services	154	154	0

### 09\_320 - Office of Aging and Adult Services

Performance Indicator	EOB Standard as of 12/01/2010	Recommended FY 2011-2012	Over/Under EOB
Percentage of Medicaid spending for the elderly and disabled adult long term care that goes towards community-based services rather than nursing homes	34%	27%	(7%)
Permanent Supportive Housing: Percentage of participants who remain stabilized in the community	60%	90%	30%
Percentage change in nursing facility utilization	(1%)	0%	(1%)

Performance Indicator	EOB Standard as of 12/01/2010	Recommended FY 2011-2012	Over/Under EOB
Percentage of hospitals having emergency room services that participate in the LERN network	75%	75%	0%
Percentage of Agencies/Facilities with an above average capacity rating to respond to trauma incidents	50%	50%	0%
Percentage of traumatically injured patients directed by LERN that are transported to an appropriate care facility within an hour of their injury	80%	80%	0%

#### 09\_324 – Louisiana Emergency Response Network

### 09\_326 – Office of Public Health

Performance Indicator	EOB Standard as of 12/01/2010	Recommended FY 2011-2012	Over/Under EOB
Reduce injury mortality rate by 1% each year	81%	84%	3%
Number of Nurse Family Partnership home visits	27,000	34,250	7,250
Sanitation Services: Percentage of permitted facilities in compliance quarterly due to inspections	90%	90%	0%

### 09\_330 - Office of Behavioral Health

Performance Indicator	EOB Standard as of 12/01/2010	Recommended FY 2011-2012	Over/Under EOB
Percentage of adults discharged from a state hospital and readmitted within 30 days of discharge (Statewide)	2.3%	3.2%	0
Annual percentage of total mental health agency expenditures allocated to community-based services	46%	32%	0%
Annual percentage of total mental health agency expenditures allocated to inpatient hospital services	54%	68%	0%

### 09\_340 - Office for Citizens with Developmental Disabilities

Performance Indicator	EOB Standard as of 12/01/2010	Recommended FY 2011-2012	Over/Under EOB
Percentage of utilization of New Opportunities Waiver (NOW) opportunities which become available through funding allocation	New Indicator FY 2011-2012	95%	95%
Percentage of Individual Family Services Plan implemented within 30 days of parental consent on the Individual Family Services Plan	New Indicator FY 2011-2012	90%	90%
Percentage of agencies that attend mandatory training	New Indicator FY 2011-2012	70%	70%

### 09\_300 — Jefferson Parish Human Services Authority

Means of Financing & Table of Organization	Existing Operating Budget as of 12/1/10	Recommended FY 2011-2012	Over/Under EOB
General Fund (Direct)	\$20,276,555	\$17,395,864	(\$2,880,691)
Total Interagency Transfers	7,954,926	5,979,271	(1,975,655)
Fees and Self-generated Revenues	0	0	0
Statutory Dedications	255,000	496,674	241,674
Interim Emergency Board	0	0	0
Federal Funds	0	0	0
Total	\$28,486,481	\$23,871,809	(\$4,614,672)
Т. О.	0	0	0

Comparison of Budgeted to Total Recommended

### 09\_301 — Florida Parishes Human Services Authority

Means of Financing & Table of Organization	Existing Operating Budget as of 12/1/10	Recommended FY 2011-2012	Over/Under EOB
General Fund (Direct)	\$11,583,403	\$11,083,444	(\$499,959)
Total Interagency Transfers	9,423,891	7,394,176	(2,029,715)
Fees and Self-generated Revenues	109,928	95,188	(14,740)
Statutory Dedications	30,000	477,884	447,884
Interim Emergency Board	0	0	0
Federal Funds	11,100	23,100	12,000
Total	\$21,158,322	\$19,073,792	(\$2,084,530)
T. O.	0	0	0

Comparison of Budgeted to Total Recommended

### 09\_302 — Capital Area Human Services District

Means of Financing & Table of Organization	Existing Operating Budget as of 12/1/10	Recommended FY 2011-2012	Over/Under EOB
General Fund (Direct)	\$19,774,614	\$17,475,116	(\$2,299,498)
Total Interagency Transfers	13,416,230	11,171,573	(2,244,657)
Fees and Self-generated Revenues	48,000	48,000	0
Statutory Dedications	0	652,256	652,256
Interim Emergency Board	0	0	0
Federal Funds	72,000	72,000	0
Total	\$33,310,844	\$29,418,945	(\$3,891,899)
Т. О.	0	0	0

### 09\_303 — Developmental Disabilities Council

Means of Financing & Table of Organization	Existing Operating Budget as of 12/1/10	Recommended FY 2011-2012	Over/Under EOB
General Fund (Direct)	\$407,713	\$372,933	(\$34,780)
Total Interagency Transfers	0	0	0
Fees and Self-generated Revenues	0	0	0
Statutory Dedications	0	0	0
Interim Emergency Board	0	0	0
Federal Funds	1,385,115	1,498,180	113,065
Total	\$1,792,828	\$1,871,113	\$78,285
Т. О.	8	8	0

Comparison of Budgeted to Total Recommended

### 09\_304 — Metropolitan Human Services District

Means of Financing & Table of Organization	Existing Operating Budget as of 12/1/10	Recommended FY 2011-2012	Over/Under EOB
General Fund (Direct)	\$19,744,301	\$19,882,191	\$137,890
Total Interagency Transfers	14,640,892	8,499,767	(6,141,125)
Fees and Self-generated Revenues	596,493	548,381	(48,112)
Statutory Dedications	0	397,904	397,904
Interim Emergency Board	0	0	0
Federal Funds	1,355,052	1,355,052	0
Total	\$36,336,738	\$30,683,295	(\$5,653,443)
T. O.	0	0	0

Comparison of Budgeted to Total Recommended

### 09\_305 — Medical Vendor Administration

Means of Financing & Table of Organization	Existing Operating Budget as of 12/1/10	Recommended FY 2011-2012	Over/Under EOB
General Fund (Direct)	\$77,330,459	\$82,450,260	\$5,119,801
Total Interagency Transfers	1,054,543	6,951,982	5,897,439
Fees and Self-generated Revenues	2,515,641	2,515,641	0
Statutory Dedications	6,397,902	8,995,169	2,597,267
Interim Emergency Board	0	0	0
Federal Funds	175,735,212	207,088,067	31,352,855
Total	\$263,033,757	\$308,001,119	\$44,967,362
Т. О.	1,237	1,147	(90)

### 09\_306 — Medical Vendor Payments

Means of Financing & Table of Organization	Existing Operating Budget as of 12/1/10	Recommended FY 2011-2012	Over/Under EOB
General Fund (Direct)	\$589,463,163	\$1,260,434,399	\$670,971,236
Total Interagency Transfers	71,937,110	77,156,127	5,219,017
Fees and Self-generated Revenues	79,972,891	78,433,184	(1,539,707)
Statutory Dedications	955,855,914	627,682,066	(328,173,848)
Interim Emergency Board	0	0	0
Federal Funds	4,981,980,704	4,594,593,760	(387,386,944)
Total	\$6,679,209,782	\$6,638,299,536	(\$40,910,246)
Т. О.	0	0	0

Comparison of Budgeted to Total Recommended

### 09\_307 — Office of the Secretary

Comparison of Budgeted to Total Recommended

Means of Financing & Table of Organization	Existing Operating Budget as of 12/1/10	Recommended FY 2011-2012	Over/Under EOB
General Fund (Direct)	\$48,711,122	\$47,363,684	(\$1,347,438)
Total Interagency Transfers	70,532,661	48,058,178	(22,474,483)
Fees and Self-generated Revenues	6,419,003	249,114	(6,169,889)
Statutory Dedications	5,463,778	4,864,456	(599,322)
Interim Emergency Board	0	0	0
Federal Funds	8,978,559	7,779,097	(1,199,462)
Total	\$140,105,123	\$108,314,529	(\$31,790,594)
T. O.	349	294	(55)

### 09\_309 — South Central Louisiana Human Services Authority

Means of Financing & Table of Organization	Existing Operating Budget as of 12/1/10	Recommended FY 2011-2012	Over/Under EOB
General Fund (Direct)	\$0	\$16,539,417	\$16,539,417
Total Interagency Transfers	27,426,038	3,505,678	(23,920,360)
Fees and Self-generated Revenues	0	161,994	161,994
Statutory Dedications	0	372,681	372,681
Interim Emergency Board	0	0	0
Federal Funds	0	2,602,030	2,602,030
Total	\$27,426,038	\$23,181,800	(\$4,244,238)
T. O.	0	0	0

# 09\_320 — Office of Aging and Adult Services

Office of Aging and Adult Services

Means of Financing & Table of Organization	Existing Operating Budget as of 12/1/10	Recommended FY 2011-2012	Over/Under EOB
General Fund (Direct)	\$12,788,587	\$9,687,994	(\$3,100,593)
Total Interagency Transfers	33,968,841	32,781,331	(1,187,510)
Fees and Self-generated Revenues	2,000,933	1,102,398	(898,535)
Statutory Dedications	3,170,070	3,393,799	223,729
Interim Emergency Board	0	0	0
Federal Funds	2,425,914	661,196	(1,764,718)
Total	\$54,354,345	\$47,626,718	(\$6,727,627)
T. O.	527	362	(165)

Comparison	of Budgeted to	Total Recommen	ded
Comparison	of Dudgeted to	Total Recomment	ucu

## 09\_324 — Louisiana Emergency Response Network Board

Comparison of Budgeted to Total Recommended

Means of Financing & Table of Organization	Existing Operating Budget as of 12/1/10	Recommended FY 2011-2012	Over/Under EOB
General Fund (Direct)	\$3,232,750	\$2,880,382	(\$352,368)
Total Interagency Transfers	0	0	0
Fees and Self-generated Revenues	0	0	0
Statutory Dedications	0	29,906	29,906
Interim Emergency Board	0	0	0
Federal Funds	0	0	0
Total	\$3,232,750	\$2,910,288	(\$322,462)
Т. О.	7	7	0

# 09\_326 — Office of Public Health

Means of Financing & Table of Organization	Existing Operating Budget as of 12/1/10	Recommended FY 2011-2012	Over/Under EOB
General Fund (Direct)	\$47,112,084	\$28,333,104	(\$18,778,980)
Total Interagency Transfers	22,846,014	21,959,113	(886,901)
Fees and Self-generated Revenues	24,319,996	24,247,198	(72,798)
Statutory Dedications	9,104,248	9,510,046	405,798
Interim Emergency Board	0	0	0
Federal Funds	241,438,961	238,045,957	(3,393,004)
Total	\$344,821,303	\$322,095,418	(\$22,725,885)
Т. О.	1,617	1,461	(156)

# 09\_330 — Office of Behavioral Health

Means of Financing & Table of Organization	Existing Operating Budget as of 12/1/10	Recommended FY 2011-2012	Over/Under EOB
General Fund (Direct)	\$218,385,887	\$177,858,440	(\$40,527,447)
Total Interagency Transfers	94,336,423	87,776,933	(6,559,490)
Fees and Self-generated Revenues	13,079,106	7,030,456	(6,048,650)
Statutory Dedications	5,548,180	21,455,458	15,907,278
Interim Emergency Board	250,667	0	(250,667)
Federal Funds	46,245,974	44,688,974	(1,557,000)
Total	\$377,846,237	\$338,810,261	(\$39,035,976)
T. O.	2,662	2,413	(249)

Comparison of Budgeted to Total Recommended

# 09\_340 — Office for Citizens w/Developmental Disabilities

Means of Financing & Table of Organization	Existing Operating Budget as of 12/1/10	Recommended FY 2011-2012	Over/Under EOB
General Fund (Direct)	\$33,452,477	\$39,015,487	\$5,563,010
Total Interagency Transfers	207,016,168	180,968,401	(26,047,767)
Fees and Self-generated Revenues	9,692,694	8,296,586	(1,396,108)
Statutory Dedications	6,003,558	2,116,327	(3,887,231)
Interim Emergency Board	0	0	0
Federal Funds	9,888,118	9,757,888	(130,230)
Total	\$266,053,015	\$240,154,689	(\$25,898,326)
Т. О.	2,991	2,761	(230)

# SCHEDULE 10 - DEPARTMENT OF CHILDREN AND FAMILY SERVICES

Schedule 10 - Department of Children and Family Services includes 1 budget unit: Office of Children and Family Services.

Comparison of Budgeted to Total Recommended				
Means of Financing & Table of Organization	Existing Operating Budget as of 12/1/10	Recommended FY 2011-2012	Over/Under EOB	
General Fund (Direct)	\$191,490,935	\$133,360,446	(\$58,130,489)	
Total Interagency Transfers	24,016,966	2,533,919	(21,483,047)	
Fees and Self-generated Revenues	17,518,341	16,945,798	(572,543)	
Statutory Dedications	2,148,398	6,980,343	4,831,945	
Interim Emergency Board	0	0	0	
Federal Funds	768,656,088	758,467,693	(10,188,395)	
Total	\$1,003,830,728	\$918,288,199	(\$85,542,529)	
Т. О.	4,395	4,082	(313)	

### Department of Children and Family Services

#### BUDGET HIGHLIGHTS:

- The Department of Children and Family Services (DCFS) has undergone the consolidation of agencies and a complete reorganization of the department. As a result of these efforts, 307 Authorized (Appropriated) Table of Organization Full Time Equivalents (T.O. FTEs) were eliminated through restructuring the delivery of services.
- Six T.O. FTEs were transferred from the Administrative and Executive Support Program to the Division of Administrative Law Administration Program pursuant to Act 683 of the 2010 Regular Session of the Louisiana Legislature.
- Implementation of the Modernization Project: The FY 2011-2012 level of funding is \$29.9 million (\$12.5 million in State General Fund.) Funding is provided for modernization re-engineering of current service delivery methods to clients, stakeholders, and providers.
- The DCFS, the Department of Health and Hospitals, Office of Juvenile Justice and Department of Education are working in collaboration to develop a Coordinated System of Care that will offer an integrated approach to providing services for at-risk children and youth served within the child welfare and juvenile justice populations.
- Temporary Assistance to Needy Families (TANF): The department will continue to receive the basic block grant and supplemental grant for a total of \$181 million and will utilize \$134.3 million to fund initiatives and the remainder to fund core welfare services.
  - Emergency TANF Funds: In FY 2011-2012, \$41 million in American Recovery and Reinvestment Act of 2009 (ARRA) funding is provided for additional TANF-eligible expenditures and clients.
- Child Care and Development Block Grant (CCDF): The FY 2011-2012 level of projected expenditures is \$106 million. Funding is provided for child care subsidies for low-income families and for initiatives to improve the quality of child care.
- A supplementary recommendation of \$4,856,945, from the Overcollections Fund, is included in the Total Recommended amounts for this department, contingent upon the legislative approval of transfer of fund balances, not including the sale of correctional facilities, delineated in the funds bill to the Overcollections Fund in the amount of \$341,524,780. To the extent that the additional revenues incorporated for appropriation from these sources are not sufficient to fully fund all of the supplementary budget recommendations designated from these sources, such supplementary budget recommendations, including this appropriation, shall be funded on a pro rata basis. See Preamble Section 18 C(2).

#### PERFORMANCE INDICATORS:

Performance Indicator	EOB Standard as of 12/01/2010	Recommended FY 2011-2012	Over/Under EOB
Percentage of children adopted in less than 24 months from latest removal	36.6%	36.6%	0%
Percentage of cases with past due support collected	59%	59%	0%
Percentage reduction of substantiated abuse/neglect incidents in residential care settings.	15%	15%	0%
Percentage of STEP (Strategies to Empower People) caseloads who are employed and gain unsubsidized employment	17%	17%	0%
Percentage of individuals leaving cash assistance that returned to the program within 12 months	15%	20%	5%
Percentage of adult STEP clients lacking high school diploma/GED who are engaged in work activities leading to completion of diploma or GED	25%	15%	(10%)

#### 10\_360 - Office of Children and Family Services

# 10\_360 — Office of Children and Family Services

Means of Financing & Table of Organization	Existing Operating Budget as of 12/1/10	Recommended FY 2011-2012	Over/Under EOB
General Fund (Direct)	\$191,490,935	\$133,360,446	(\$58,130,489)
Total Interagency Transfers	24,016,966	2,533,919	(21,483,047)
Fees and Self-generated Revenues	17,518,341	16,945,798	(572,543)
Statutory Dedications	2,148,398	6,980,343	4,831,945
Interim Emergency Board	0	0	0
Federal Funds	768,656,088	758,467,693	(10,188,395)
Total	\$1,003,830,728	\$918,288,199	(\$85,542,529)
Т. О.	4,395	4,082	(313)



This page has been intentionally left blank.

# SCHEDULE 11 - DEPARTMENT OF NATURAL RESOURCES

Schedule 11 - Department of Natural Resources includes 4 budget units: Office of the Secretary,Office of Conservation,Office of Mineral Resources, and Office of Coastal Management.

### Department of Natural Resources

Means of Financing & Table of Organization	Existing Operating Budget as of 12/1/10	Recommended FY 2011-2012	Over/Under EOB
General Fund (Direct)	\$0	\$5,128,041	\$5,128,041
Total Interagency Transfers	18,523,678	13,764,619	(4,759,059)
Fees and Self-generated Revenues	345,875	345,875	0
Statutory Dedications	96,436,363	33,740,182	(62,696,181)
Interim Emergency Board	0	0	0
Federal Funds	149,720,393	149,782,010	61,617
Total	\$265,026,309	\$202,760,727	(\$62,265,582)
Т. О.	380	380	0

#### BUDGET HIGHLIGHTS:

- The FY 2011-2012 Executive Budget for the Department of Natural Resources (DNR) reflects a decrease of \$62.3 million (24%) from the FY 2010-2011 Existing Operating Budget (EOB). The increase in State General Fund is due to a means of financing substitution decreasing funding in Statutory Dedications from the Mineral and Energy Operations Fund to fund indirect costs, administration and regulation of minerals, and related energy activities. Non recur \$60 million in Statutory Dedications from the Oil Spill Contingency Fund for coastal activities related to the Deepwater Horizon Event. Other significant items in the Executive Budget are as follows:
- Oil Field Site Restoration:
  - \$5.2 million is included for Oilfield Site Restoration. This funding is used to restore orphan well sites when no responsible owner can be found.
- Fisherman's Gear:
  - \$666,128 is included for the Fisherman's Gear activity. This funding is used to compensate commercial fishermen for damage to property from underwater obstruction.

#### PERFORMANCE INDICATORS:

Performance Indicator	EOB Standard as of 12/01/2010	Recommended FY 2011-2012	Over/Under EOB
Percentage of department performance objectives achieved	80%	85%	5%
Number of repeat audit exceptions	0	0	0
Percentage of FTEs reduced	10%	10%	0%
Percentage of customers who rate division responses as satisfactory on accuracy and timeliness	60%	80%	20%
Energy saved annually (in trillion BTU's per year)	5	8.5	3.5
Reduction in emissions of CO2 (in kilo tons per year)	941	1,495	554
Percentage of water quality projects constructed that result in a documented increase in water quality in the surrounding area	100%	100%	0%

#### 11\_431 – Office of the Secretary

#### 11\_432 – Office of Conservation

Performance Indicator	EOB Standard as of 12/01/2010	Recommended FY 2011-2012	Over/Under EOB
Percentage of well sites inspected which are in violation of the applicable rules	7%	8%	1%
Production from permitted wells	310,000,000	350,000,000	40,000,000
Production from unitization wells	230,000,000	230,000,000	0
Percentage of annual production fee revenue collected of total amount invoiced	91%	96%	5%
The number of orphaned well sites restored during fiscal year	160	46	(114)
Percentage of Act 312 Settlement or Court Referral Evaluation or Remediation Plans reviewed and approved by the division and implemented	85%	85%	0%

Number of verified incidents of improper handling and disposal of exploration and production waste resulting in unauthorized releases or impacts to the environment that have necessitated evaluation or remediation activity above and beyond initial response activities	0	0	0
Percentage of permitted wells that result in verified unauthorized releases into the environment annually	0.02%	0.03%	0.01%
Number of off-site impacts	0	0	0
Cost (dollar amount) of property damage due to reportable accidents on Louisiana jurisdictional pipelines, annually	\$610,679	\$10,479,485	\$9,868,806
Number of underwater obstructions removed	10	10	0

### 11\_434 – Office of Mineral Resources

Performance Indicator	EOB Standard as of 12/01/2010	Recommended FY 2011-2012	Over/Under EOB
Percentage of productive acreage to total acreage leased	44.6%	45.9%	1.3%
Percentage of total royalties paid which are audited	18.15%	20%	1.85%
Percentage of repeat audit findings	25%	25%	0%

### 11\_435 – Office of Coastal Restoration and Management

Performance Indicator	EOB Standard as of 12/01/2010	Recommended FY 2011-2012	Over/Under EOB
Percentage of disturbed wetland habitat units that are mitigated by full compensation of loss	100%	100%	0%

## 11\_431 — Office of the Secretary

Means of Financing & Table of Organization	Existing Operating Budget as of 12/1/10	Recommended FY 2011-2012	Over/Under EOB
General Fund (Direct)	\$0	\$2,704,934	\$2,704,934
Total Interagency Transfers	11,881,539	9,038,004	(2,843,535)
Fees and Self-generated Revenues	285,875	285,875	0
Statutory Dedications	5,883,213	5,883,213	0
Interim Emergency Board	0	0	0
Federal Funds	61,639,373	61,591,200	(48,173)
Total	\$79,690,000	\$79,503,226	(\$186,774)
Т. О.	84	84	0

# 11\_432 — Office of Conservation

Comparison of Budgeted to Total Recommended

Means of Financing & Table of Organization	Existing Operating Budget as of 12/1/10	Recommended FY 2011-2012	Over/Under EOB
General Fund (Direct)	\$0	\$2,423,107	\$2,423,107
Total Interagency Transfers	2,951,108	1,389,288	(1,561,820)
Fees and Self-generated Revenues	20,000	20,000	0
Statutory Dedications	14,736,421	13,730,691	(1,005,730)
Interim Emergency Board	0	0	0
Federal Funds	1,752,796	1,752,796	0
Total	\$19,460,325	\$19,315,882	(\$144,443)
Т. О.	179	179	0

## 11\_434 — Office of Mineral Resources

Comparison of Budgeted to Total Recommended

Means of Financing & Table of Organization	Existing Operating Budget as of 12/1/10	Recommended FY 2011-2012	Over/Under EOB
General Fund (Direct)	\$0	\$0	\$0
Total Interagency Transfers	191,136	90,000	(101,136)
Fees and Self-generated Revenues	20,000	20,000	0
Statutory Dedications	14,680,766	12,989,790	(1,690,976)
Interim Emergency Board	0	0	0
Federal Funds	131,034	131,034	0
Total	\$15,022,936	\$13,230,824	(\$1,792,112)
T. O.	68	68	0

## 11\_435 — Office of Coastal Management

Means of Financing & Table of Organization	Existing Operating Budget as of 12/1/10	Recommended FY 2011-2012	Over/Under EOB
General Fund (Direct)	\$0	\$0	\$0
Total Interagency Transfers	3,499,895	3,247,327	(252,568)
Fees and Self-generated Revenues	20,000	20,000	0
Statutory Dedications	61,135,963	1,136,488	(59,999,475)
Interim Emergency Board	0	0	0
Federal Funds	86,197,190	86,306,980	109,790
Total	\$150,853,048	\$90,710,795	(\$60,142,253)
Т. О.	49	49	0

# SCHEDULE 12 - DEPARTMENT OF REVENUE

Schedule 12 - Department of Revenue includes 1 budget unit: Office of Revenue.

### Department of Revenue

Comparison of Budgetet to Total Recommended				
Means of Financing & Table of Organization	Existing Operating Budget as of 12/1/10	Recommended FY 2011-2012	Over/Under EOB	
General Fund (Direct)	\$0	\$8,464,735	\$8,464,735	
Total Interagency Transfers	597,578	361,899	(235,679)	
Fees and Self-generated Revenues	95,231,757	86,738,992	(8,492,765)	
Statutory Dedications	648,350	880,470	232,120	
Interim Emergency Board	0	0	0	
Federal Funds	394,000	394,000	0	
Total	\$96,871,685	\$96,840,096	(\$31,589)	
Т. О.	820	802	(18)	

Comparison of Budgeted to Total Recommended

#### **BUDGET HIGHLIGHTS:**

- The FY 2011-2012 Executive Budget for the Department of Revenue includes \$96.8 million in overall funding. The increase of \$8.4 million in State General Funds is a result of the Tax Collection program exhausting Amnesty Fees & Self-generated Revenue. Funding reductions include \$1.4 million and the reduction of 18 Authorized (Appropriated) Table of Organization Full Time Equivalents (T.O. FTEs) positions, which include two assistant secretaries, non-recurring \$1.5 million carryforwards, and non-recurring \$3 million funding provided to the Louisiana Tax Commission.
- \$1 million is provided for software upgrades, maintenance contract renewals, and expanded electronic services for the taxpayer.
- \$1.1 million is provided for the implementation of an electronic Video Bingo monitoring system and an upgrade to the existing computer system. This funding will allow the Charitable Gaming Program to monitor and regulate the charitable gaming industry more efficiently.
- A supplementary recommendation of \$152,470, from the Overcollections Fund, is included in the Total Recommended amounts for this department, contingent upon the legislative approval of transfer of fund balances, not including the sale of correctional facilities, delineated in the funds bill to the Overcollections Fund in the amount of \$341,524,780. To the extent that the additional revenues incorporated for appropriation from

these sources are not sufficient to fully fund all of the supplementary budget recommendations designated from these sources, such supplementary budget recommendations, including this appropriation, shall be funded on a pro rata basis. See Preamble Section 18 C(2).

#### PERFORMANCE INDICATORS:

#### 12\_440 – Office of Revenue

Performance Indicator	EOB Standard as of 12/01/10	Recommended FY 2011-2012	Over/Under EOB
Cost of collecting \$100 dollars of gross revenue	\$1	\$1	\$0
Total gross revenue collected (in millions)	\$8,008	\$8,345	\$337
Percentage of customer contacts resulting in overall customer service ratings of good or excellent	85%	85%	0%

## 12\_440 — Office of Revenue

Means of Financing & Table of Organization	Existing Operating Budget as of 12/1/10	Recommended FY 2011-2012	Over/Under EOB
General Fund (Direct)	\$0	\$8,464,735	\$8,464,735
Total Interagency Transfers	597,578	361,899	(235,679)
Fees and Self-generated Revenues	95,231,757	86,738,992	(8,492,765)
Statutory Dedications	648,350	880,470	232,120
Interim Emergency Board	0	0	0
Federal Funds	394,000	394,000	0
Total	\$96,871,685	\$96,840,096	(\$31,589)
Т. О.	820	802	(18)

# SCHEDULE 13 - DEPARTMENT OF ENVIRONMENTAL QUALITY

Schedule 13 - Department of Environmental Quality includes 4 budget units: Office of the Secretary,Office of Environmental Compliance,Office of Environmental Services, and Office of Management and Finance.

### Department of Environmental Quality

Means of Financing & Table of Organization	Existing Operating Budget as of 12/1/10	Recommended FY 2011-2012	Over/Under EOB
General Fund (Direct)	\$0	\$250,000	\$250,000
Total Interagency Transfers	14,928,570	500,000	(14,428,570)
Fees and Self-generated Revenues	1,340,000	140,000	(1,200,000)
Statutory Dedications	109,625,958	106,081,885	(3,544,073)
Interim Emergency Board	0	0	0
Federal Funds	27,076,763	25,269,665	(1,807,098)
Total	\$152,971,291	\$132,241,550	(\$20,729,741)
Т. О.	847	805	(42)

#### **BUDGET HIGHLIGHTS:**

- The FY 2011-2012 Executive Budget for the Department of Environmental Quality (DEQ) reflects a decrease of \$20.7 million from the FY 2010-2011 Existing Operating Budget (EOB). The funding reduction for FY 2011-2012 is largely attributed to the non-recurring of several federal grants, carry-forwards, and Deepwater Horizon related expenditures.
- Additional reductions include a decrease of \$4.2 million and 42 Authorized (Appropriated) Table of Organization Full Time Equivalent (T.O. FTE) positions. To improve efficiency, the budget was recalculated and realigned according to an organizational restructuring. Efficiencies have been attained by combining functions that complement one another and have allowed the department to eliminate three division administrator and eight supervisor positions.
- State General Fund in the amount of \$250,000 is provided to the Louisiana Rural Water Association. These funds will allow for technical assistance to be provided to rural water systems throughout the state in areas with populations fewer than 10,000.

#### PERFORMANCE INDICATORS:

reviewed within 30 business days

Performance Indicator	EOB Standard as of 12/01/10	Recommended FY 2011-2012	Over/Under EOB
Percent of municipalities implementing planned wastewater improvements to ultimately ensure compliance with the federal Clean Water Act using funds from the Clean Water State Revolving Fund.	100%	100%	0%
Percent of compliance audits conducted of those identified in the annual audit plan	96%	96%	0%
Percent of receipt of pollution control exemption applications (Act 1019)	100%	100%	0%

#### 13\_850 – Office of the Secretary

#### 13\_851 – Office of Environmental Compliance

100%

100%

0%

Performance Indicator	EOB Standard as of 12/01/10	Recommended FY 2011-2012	Over/Under EOB
Percent of major water facilities inspected	50%	50%	0%
Percent of radiation licenses inspected	95%	95%	0%
Percentage of closed out sites that are ready for continued industrial/ commercial/residential use or redevelopment	100%	100%	0%

Performance Indicator	EOB Standard as of 12/01/10	Recommended FY 2011-2012	Over/Under EOB
Provide high quality technical evaluations of air quality permit applications and take final action in the form of approval or denial per Louisiana regulations on 93% of applications received for new facilities and substantial modifications within established timeframes	90%	93%	3%
Provide high quality technical evaluations of water quality permit applications and take final action in the form of approval or denial per Louisiana regulations on 89% of applications received for new facilities and substantial modifications within established timeframes	86%	90%	4%
Provide high quality technical evaluations of waste permit applications and take final action in the form of approval or denial per Louisiana regulations on 85% of applications received for new facilities and substantial modifications within established timeframes	85%	85%	0%

#### 13\_852 - Office of Environmental Services

#### 13\_855 –Office of Management & Finance

Performance Indicator	EOB Standard as of 12/01/10	Recommended FY 2011-2012	Over/Under EOB
Percentage of completed business transactions	100%	100%	0%
Process 100% of public records requests regarding departmental operations	100%	100%	0%
Percentage of departmental information technology transactions completed	100%	100%	0%

## 13\_850 — Office of the Secretary

Means of Financing & Table of Organization	Existing Operating Budget as of 12/1/10	Recommended FY 2011-2012	Over/Under EOB
General Fund (Direct)	\$0	\$250,000	\$250,000
Total Interagency Transfers	902,770	0	(902,770)
Fees and Self-generated Revenues	80,000	80,000	0
Statutory Dedications	9,122,917	8,922,957	(199,960)
Interim Emergency Board	0	0	0
Federal Funds	4,444,611	4,583,845	139,234
Total	\$14,550,298	\$13,836,802	(\$713,496)
Т. О.	109	104	(5)

# 13\_851 — Office of Environmental Compliance

Means of Financing & Table of Organization	Existing Operating Budget as of 12/1/10	Recommended FY 2011-2012	Over/Under EOB
General Fund (Direct)	\$0	\$0	\$0
Total Interagency Transfers	13,373,993	500,000	(12,873,993)
Fees and Self-generated Revenues	1,200,000	0	(1,200,000)
Statutory Dedications	30,587,563	31,504,169	916,606
Interim Emergency Board	0	0	0
Federal Funds	14,388,986	14,047,632	(341,354)
Total	\$59,550,542	\$46,051,801	(\$13,498,741)
Т. О.	409	390	(19)

Comparison of Budgeted to Total Recommended

### 13\_852 — Office of Environmental Services

Comparison of Budgeted to Total Recommended				
Means of Financing & Table of Organization	Existing Operating Budget as of 12/1/10	Recommended FY 2011-2012	Over/Under EOB	
General Fund (Direct)	\$0	\$0	\$0	
Total Interagency Transfers	150,247	0	(150,247)	
Fees and Self-generated Revenues	0	0	0	
Statutory Dedications	13,618,333	11,942,009	(1,676,324)	
Interim Emergency Board	0	0	0	
Federal Funds	7,526,600	6,026,853	(1,499,747)	
Total	\$21,295,180	\$17,968,862	(\$3,326,318)	
T. O.	215	203	(12)	

Comparison of Budgeted to Total Recommended

### 13\_855 — Office of Management and Finance

Means of Financing & Table of Organization	Existing Operating Budget as of 12/1/10	Recommended FY 2011-2012	Over/Under EOB
General Fund (Direct)	\$0	\$0	\$0
Total Interagency Transfers	501,560	0	(501,560)
Fees and Self-generated Revenues	60,000	60,000	0
Statutory Dedications	56,297,145	53,712,750	(2,584,395)
Interim Emergency Board	0	0	0
Federal Funds	716,566	611,335	(105,231)
Total	\$57,575,271	\$54,384,085	(\$3,191,186)
Т. О.	114	108	(6)

# SCHEDULE 14 - LOUISIANA WORKFORCE COMMISSION

Schedule 14 - Louisiana Workforce Commission includes 1 budget unit: Workforce Support and Training.

### Louisiana Workforce Commission

Means of Financing & Table of Organization	Existing Operating Budget as of 12/1/10	Recommended FY 2011-2012	Over/Under EOB
General Fund (Direct)	\$8,558,722	\$8,239,768	(\$318,954)
Total Interagency Transfers	13,645,538	4,830,990	(8,814,548)
Fees and Self-generated Revenues	0	69,202	69,202
Statutory Dedications	97,165,006	98,052,802	887,796
Interim Emergency Board	0	0	0
Federal Funds	200,945,506	172,019,687	(28,925,819)
Total	\$320,314,772	\$283,212,449	(\$37,102,323)
Т. О.	1,219	1,191	(28)

#### BUDGET HIGHLIGHTS:

- Twenty-eight vacant Authorized (Appropriated) Table of Organization Full Time Equivalents (T.O. FTEs) are being eliminated from the budget.
- \$115.2 million in Fees and Self-generated Revenue (\$69,202), Statutory Dedications (\$30.4 million), and Federal Funds (\$84.7 million) are included for the leveraging of Jobseeker Services. The funding was accumulated by using federal Workforce Investment Act (WIA) funds with workforce dollars from integrating agencies, employment services to the youth, adult, dislocated, unemployed, and the underemployed workers of the state.
- \$26.5 million in Statutory Dedications are included for Louisiana Businesses to partner with Louisiana-based training providers in order to deliver customized training to the employees of the awarded company through the Incumbent Worker Training Program (IWTP).
- \$9.5 million in Federal Funds are included for continued implementation of the Louisiana Claims and Tax System (LaCATS). The new automated unemployment insurance system is envisioned as a modern webenabled fully-automated system that will provide integrated tax, benefits, and appeals services to claimants, employers, attorneys, Louisiana Workforce Commission (LWC) staff and others including various state and federal agencies that exchange data with LWC's Office of Unemployment Insurance Administration program.
- \$8.2 million in State General Fund (Direct) is used as match funds to draw \$30.4 million in Federal Funds, totaling \$38.6 million for Louisiana Vocational Rehabilitation Services (LRS). The LRS activities use State General Fund as matching funds to receive \$3.69 in Federal funding per \$1 of State General Fund (Direct).
- \$4.8 million in Interagency Transfers from the Office of Children and Family Services are included for the Louisiana Employment Assistance Program (LEAP).
- \$3.1 million in Statutory Dedications are included to purchase a system to detect fraudulent activity by any party affiliated with the Louisiana Workforce Commission, Office of Unemployment Insurance Administration, and Office of Workers Compensation Administration Programs, and to ensure that all employers within the state comply with their legal duty to be properly secured for workers' compensation coverage.
- Non-recurred the following FY 2010-2011 mid-year budget adjustments (BA-7s):
  - \$4.8 million in Federal funds for a carryforward BA-7 from the American Recovery and Reinvestment Act (ARRA) of 2009 for LWC, Office of Workforce Development Program, in the Louisiana Rehabilitation Services activity which consists of Vocational Rehabilitation Basic Support, Independent Living Older Blind, and Independent Living Part B. The ARRA funding period on all three awards are February 17, 2009 through September 30, 2010.
  - \$6.5 million in Interagency Transfers for the Office of Workforce Development Program, budget authority for a Community Development Block Grant (CDBG), that was provided for areas impacted by hurricanes.
  - \$5.4 million in federal funds for a carryforward BA-7 from the American Recovery and Reinvestment Act (ARRA) of 2009 for LWC, Office of Workforce Development Program. The ARRA funding provided states with stimulus allotments to supplement Program Year (PY) 2008 Federal funding for the Workforce Investment Act (WIA) Title I which provided comprehensive employment and training services for Adult, Dislocated Worker, Youth Activities Programs, and Wagner-Peyser Reemployment Services.
  - \$15.1 million in Federal Funds for a carryforward BA-7 from the American Recovery and Reinvestment Act (ARRA) of 2009 for LWC, Office of Workforce Development Program. The ARRA provided states with stimulus allotments to supplement Program Year (PY) 2008 Federal funding for Community Service

Block Grant (CSBG), which provided services and activities addressing employment, education, better use of available income, housing, nutrition, and emergency services and/or health to combat the central causes of poverty.

#### PERFORMANCE INDICATORS:

Performance Indicator	EOB Standard as of 12/01/2010	Recommended FY 2011-2012	Over/Under EOB
Percentage of adult and dislocated workers employed after receipt of services	65%	65%	0%
Percentage of first payments issued to intrastate claimants without issues within seven days of the end of the first payable week	95%	95%	0%
Percentage of individuals receiving services placed in employment	65%	65%	0%

#### 14\_474 - Workforce Support and Training

### 14\_474 — Workforce Support and Training

Means of Financing & Table of Organization	Existing Operating Budget as of 12/1/10	Recommended FY 2011-2012	Over/Under EOB
General Fund (Direct)	\$8,558,722	\$8,239,768	(\$318,954)
Total Interagency Transfers	13,645,538	4,830,990	(8,814,548)
Fees and Self-generated Revenues	0	69,202	69,202
Statutory Dedications	97,165,006	98,052,802	887,796
Interim Emergency Board	0	0	0
Federal Funds	200,945,506	172,019,687	(28,925,819)
Total	\$320,314,772	\$283,212,449	(\$37,102,323)
Т. О.	1,219	1,191	(28)



This page has been intentionally left blank.

# SCHEDULE 16 - DEPARTMENT OF WILDLIFE AND FISHERIES

Schedule 16 - Department of Wildlife and Fisheries includes 4 budget units: Wildlife and Fisheries Management and Finance,Office of the Secretary,Office of Wildlife, and Office of Fisheries.

### Department of Wildlife and Fisheries

Means of Financing & Table of Organization	Existing Operating Budget as of 12/1/10	Recommended FY 2011-2012	Over/Under EOB
General Fund (Direct)	\$0	\$0	\$0
Total Interagency Transfers	33,908,131	6,301,871	(27,606,260)
Fees and Self-generated Revenues	4,539,401	9,873,590	5,334,189
Statutory Dedications	87,836,054	97,016,949	9,180,895
Interim Emergency Board	0	0	0
Federal Funds	88,039,474	87,117,726	(921,748)
Total	\$214,323,060	\$200,310,136	(\$14,012,924)
T. O.	775	775	0

#### **BUDGET HIGHLIGHTS:**

- Funding of \$7.9 million is provided in the Office of Fisheries for aquatic weed control, which consists of Statutory Dedications (\$7.1 million) and Federal Funds (\$0.8 million). This funding provides for staffing and the purchase of chemicals and equipment, as well as contracts for the treatment of aquatic vegetation. Expenses also include research partnerships with state universities on alternative uses and treatment methods for nuisance aquatic plants.
- The Office of Fisheries budget includes \$69.6 million in Federal Funds of which \$61.4 million is for continuing hurricane disaster assistance for the fisheries industry participants as follows:
  - \$0.5 million private oyster lease recovery projects to assist leaseholders in rehabilitating oyster reefs.
  - \$4 million public oyster ground rehabilitation projects to rebuild reefs through cultch planting.
  - \$1 million update/improve oyster leasing records management and data system.
  - \$5 million hurricane debris removal.
  - \$1.5 million update/improve fishery data and records management system.
  - \$4 million cooperative research with commercial fishermen and dealers to measure recovery.
  - \$12.4 million assistance payments to qualifying commercial fishermen, fishing vessel license holders, wholesale/retail dealers, charter boat captains, and marina owners.
  - \$0.3 million development and implementation of strategies to promote wild-caught Louisiana seafood products and to develop new and existing markets.
  - \$32.7 million disaster assistance grants for small business, including fishermen, fish processors, and related business serving the fishing industry.
- The Department's budget includes \$6 million in Interagency Transfer funding from the Department of Public Safety for continuing costs of the Deepwater Horizon oil spill incident that occurred in April 2010. The ongoing activities include enforcement of closures, prevention of impact to wildlife, technical workgroup participation, surveys, monitoring, sampling, and natural resource damage assessment.
- The Office of Fisheries budget includes \$4.2 million in Fees & Self-Generated Revenue funding from British Petroleum for a direct grant to fund monitoring programs in the inshore, nearshore, and offshore areas due to the Deepwater Horizon Event. This grant is for three years at a total of \$13.2 million.

#### PERFORMANCE INDICATORS:

#### 16\_511 – Wildlife and Fisheries Management and Finance

Performance Indicator	EOB Standard as of 12/01/10	Recommended FY 2011-2012	Over/Under EOB
Percent of completed surveys with a rating of "strongly agree" or "agree"	68%	90%	22%
Processed time on mailed-in applications (in days)	12	12	0
Number of report audit findings	2	0	(2)

#### 16\_512 – Office of the Secretary

Performance Indicator	EOB Standard as of 12/01/10	Recommended FY 2011-2012	Over/Under EOB
Public contacts associated with wildlife, fisheries, and ecosystem patrols, investigations, education and community policing/outreach	321,683	300,000	(21,683)
Public contacts associated with boating safety patrols, investigations, education and community policing outreach	260,000	260,000	0
Hours worked associated with search and rescue, maritime and homeland security and other emergency support activities	18,000	18,000	0

### 16\_513 – Office of Wildlife

Performance Indicator	EOB Standard as of 12/01/10	Recommended FY 2011-2012	Over/Under EOB
Number of Wildlife Management Area and Refuge users	1,110,000	1,110,000	0
Percent of species of major importance whose population is within carrying capacity	100%	100%	0%
Percent of hunting accidents to hunters	8%	7%	(1%)

#### 16\_514 – Office of Fisheries

Performance Indicator	EOB Standard as of 12/01/10	Recommended FY 2011-2012	Over/Under EOB
Percent of state water bodies over 500 acres without significant aquatic vegetation problems	75%	75%	0%
Percent of eligible recipients sent application information for fisheries disaster recovery assistance within 30 days of receipt of funding	80%	80%	0%
Number of finfish species for which a fisheries management plan is produced	3	3	0

# 16\_511 — Wildlife and Fisheries Management and Finance

Means of Financing & Table of Organization	Existing Operating Budget as of 12/1/10	Recommended FY 2011-2012	Over/Under EOB
General Fund (Direct)	\$0	\$0	\$0
Total Interagency Transfers	695,204	0	(695,204)
Fees and Self-generated Revenues	0	0	0
Statutory Dedications	9,907,047	10,129,903	222,856
Interim Emergency Board	0	0	0
Federal Funds	355,715	355,715	0
Total	\$10,957,966	\$10,485,618	(\$472,348)
Т. О.	68	68	0

# 16\_512 — Office of the Secretary

Comparison of Budgeted to Total Recommended

Means of Financing & Table of Organization	Existing Operating Budget as of 12/1/10	Recommended FY 2011-2012	Over/Under EOB
General Fund (Direct)	\$0	\$0	\$0
Total Interagency Transfers	13,058,230	75,000	(12,983,230)
Fees and Self-generated Revenues	27,000	27,000	0
Statutory Dedications	25,838,808	27,879,542	2,040,734
Interim Emergency Board	0	0	0
Federal Funds	4,563,147	3,823,024	(740,123)
Total	\$43,487,185	\$31,804,566	(\$11,682,619)
Т. О.	266	266	0

# 16\_513 — Office of Wildlife

Comparison of Budgeted to Total Recommended

Means of Financing & Table of Organization	Existing Operating Budget as of 12/1/10	Recommended FY 2011-2012	Over/Under EOB
General Fund (Direct)	\$0	\$0	\$0
Total Interagency Transfers	10,122,997	4,750,149	(5,372,848)
Fees and Self-generated Revenues	84,500	72,900	(11,600)
Statutory Dedications	25,845,746	28,099,268	2,253,522
Interim Emergency Board	0	0	0
Federal Funds	12,700,097	12,770,634	70,537
Total	\$48,753,340	\$45,692,951	(\$3,060,389)
T. O.	211	211	0

# 16\_514 — Office of Fisheries

Means of Financing & Table of Organization	Existing Operating Budget as of 12/1/10	Recommended FY 2011-2012	Over/Under EOB
General Fund (Direct)	\$0	\$0	\$0
Total Interagency Transfers	10,031,700	1,476,722	(8,554,978)
Fees and Self-generated Revenues	4,427,901	9,773,690	5,345,789
Statutory Dedications	26,244,453	30,908,236	4,663,783
Interim Emergency Board	0	0	0
Federal Funds	70,420,515	70,168,353	(252,162)
Total	\$111,124,569	\$112,327,001	\$1,202,432
Т. О.	230	230	0

# SCHEDULE 17 - DEPARTMENT OF CIVIL SERVICE

Schedule 17 - Department of Civil Service includes 5 budget units: State Civil Service, Municipal Fire and Police Civil Service, Ethics Administration, State Police Commission, and Division of Administrative Law.

### Department of Civil Service

Means of Financing & Table of Organization	Existing Operating Budget as of 12/1/10	Recommended FY 2011-2012	Over/Under EOB
General Fund (Direct)	\$4,676,298	\$4,645,577	(\$30,721)
Total Interagency Transfers	14,145,168	16,955,680	2,810,512
Fees and Self-generated Revenues	712,062	754,936	42,874
Statutory Dedications	1,733,624	2,026,563	292,939
Interim Emergency Board	0	0	0
Federal Funds	0	0	0
Total	\$21,267,152	\$24,382,756	\$3,115,604
Т. О.	189	212	23

# 17\_560 — State Civil Service

Means of Financing & Table of Organization	Existing Operating Budget as of 12/1/10	Recommended FY 2011-2012	Over/Under EOB
General Fund (Direct)	\$0	\$0	\$0
Total Interagency Transfers	9,654,716	10,297,261	642,545
Fees and Self-generated Revenues	568,874	610,286	41,412
Statutory Dedications	0	0	0
Interim Emergency Board	0	0	0
Federal Funds	0	0	0
Total	\$10,223,590	\$10,907,547	\$683,957
Т. О.	95	95	0

Comparison of Budgeted to Total Recommended

#### **BUDGET HIGHLIGHTS:**

- The FY 2011-2012 level of funding is \$10.91 million and represents a 6.69% increase over the FY 2010-2011 Existing Operating Budget. These changes include:
  - \$90,000 to continue a contract for the LA-Careers system for FY 2011-2012. This system provides a comprehensive solution to fulfill the need for state agencies to announce job opportunities via the internet and tracks various aspects of the selection and hiring process. The current contract began June 2008 and will terminate June 2011. The \$90,000 is the annual fee quoted by the previous vendor for FY 2011-2012 (RFP is in the process of being completed and has to go out for bid).

#### PERFORMANCE INDICATORS:

#### 17\_560 – State Civil Service

Performance Indicator	EOB Standard as of 12/01/2010	Recommended FY 2011-2012	Over/Under EOB
Percentage of cases offered a hearing or disposed of within 90 days	80%	80%	0%
Percentage of agencies receiving full reviews	27%	27%	0%
Percentage of students who pass the tests (CPTP)	93%	93%	0%

# 17\_561 — Municipal Fire and Police Civil Service

Comparison of Budgeted to Total Recommended

Means of Financing & Table of Organization	Existing Operating Budget as of 12/1/10	Recommended FY 2011-2012	Over/Under EOB
General Fund (Direct)	\$0	\$0	\$0
Total Interagency Transfers	0	0	0
Fees and Self-generated Revenues	0	0	0
Statutory Dedications	1,733,624	1,911,078	177,454
Interim Emergency Board	0	0	0
Federal Funds	0	0	0
Total	\$1,733,624	\$1,911,078	\$177,454
Т. О.	18	18	0

#### PERFORMANCE INDICATORS:

#### 17\_561 – Municipal Fire and Police Civil Service

Performance Indicator	EOB Standard as of 12/01/2010	Recommended FY 2011-2012	Over/Under EOB
Percent of survey respondents indicating satisfaction with Office of State Examiner (OSE) testing services	85%	87%	2%
Percent of entrance level hires who are deemed a "good hire" by local appointing authorities following working test probational period	96%	96%	0%
Percent of promotional appointees who are deemed qualified, and confirmed by local appointing authorities following working test probational period	98%	98%	0%

# 17\_562 — Ethics Administration

Means of Financing & Table of Organization	Existing Operating Budget as of 12/1/10	Recommended FY 2011-2012	Over/Under EOB
General Fund (Direct)	\$3,722,460	\$3,742,469	\$20,009
Total Interagency Transfers	0	0	0
Fees and Self-generated Revenues	118,057	118,057	0
Statutory Dedications	0	94,977	94,977
Interim Emergency Board	0	0	0
Federal Funds	0	0	0
Total	\$3,840,517	\$3,955,503	\$114,986
Т. О.	41	41	0

Comparison of Budgeted to Total Recommended

#### **BUDGET HIGHLIGHTS:**

• A supplementary recommendation of \$94,977, from the Overcollections Fund, is included in the Total Recommended amounts for this agency, contingent upon the legislative approval of transfer of fund balances, not including the sale of correctional facilities, delineated in the funds bill to the Overcollections Fund in the amount of \$341,524,780. To the extent that the additional revenues incorporated for appropriation from these sources are not sufficient to fully fund all of the supplementary budget recommendations designated from these sources, such supplementary budget recommendations, including this appropriation, shall be funded on a pro rata basis. See Preamble Section 18 C(2).

#### PERFORMANCE INDICATORS:

#### 17\_562 – Ethics Administration

Performance Indicator	EOB Standard as of 12/01/2010	Recommended FY 2011-2012	Over/Under EOB
Percentage of investigations completed within deadline (180 processing days)	93%	85%	(8%)
Number of investigations completed	200	200	0
Percentage of reports and registrations filed electronically	20%	55%	35%

## 17\_563 — State Police Commission

Means of Financing & Table of Organization	Existing Operating Budget as of 12/1/10	Recommended FY 2011-2012	Over/Under EOB
General Fund (Direct)	\$599,940	\$562,263	(\$37,677)
Total Interagency Transfers	0	0	0
Fees and Self-generated Revenues	0	0	0
Statutory Dedications	0	10,004	10,004
Interim Emergency Board	0	0	0
Federal Funds	0	0	0
Total	\$599,940	\$572,267	(\$27,673)
Т. О.	3	3	0

Comparison of Budgeted to Total Recommended

#### BUDGET HIGHLIGHTS:

• A supplementary recommendation of \$10,004, from the Overcollections Fund, is included in the Total Recommended amounts for this agency, contingent upon the legislative approval of transfer of fund balances, not including the sale of correctional facilities, delineated in the funds bill to the Overcollections Fund in the amount of \$341,524,780. To the extent that the additional revenues incorporated for appropriation from these sources are not sufficient to fully fund all of the supplementary budget recommendations designated from these sources, such supplementary budget recommendations, including this appropriation, shall be funded on a pro rata basis. See Preamble Section 18 C(2).

#### PERFORMANCE INDICATORS:

#### 17\_563 - State Police Commission

Performance Indicator	EOB Standard as of 12/01/2010	Recommended FY 2011-2012	Over/Under EOB
Percentage of all appeal cases heard and decided within three months	22%	22%	0%
Average number of days from receipt of exam request to date of exam	30	30	0
Average length of time to issue certificates (in days) - sergeants, lieutenants, and captains	1	1	0

# 17\_564 — Division of Administrative Law

Means of Financing & Table of Organization	Existing Operating Budget as of 12/1/10	Recommended FY 2011-2012	Over/Under EOB
General Fund (Direct)	\$353,898	\$340,845	(\$13,053)
Total Interagency Transfers	4,490,452	6,658,419	2,167,967
Fees and Self-generated Revenues	25,131	26,593	1,462
Statutory Dedications	0	10,504	10,504
Interim Emergency Board	0	0	0
Federal Funds	0	0	0
Total	\$4,869,481	\$7,036,361	\$2,166,880
Т. О.	32	55	23

Comparison of Budgeted to Total Recommended

#### **BUDGET HIGHLIGHTS:**

- The FY 2011-2012 level of funding is \$7.04 million and represents a 44.50% increase over the FY 2010-2011 Existing Operating Budget. These changes include:
  - An increase of \$2.92 million, pursuant to Act 683 of the 2010 Regular Session of the Legislature, to provide for the transfer of certain hearing and adjudication functions, along with 22 Authorized (Appropriated) Table of Organization Full Time Equivalents (T.O. FTEs) and associated funding, from the Department of Children and Family Services (DCFS) and the Department of Health and Hospitals (DHH). This increase also provides for one additional T.O. FTE which will support the new Disabilities in the Education (IDEA) cases from the Louisiana Department of Education (LDE).
  - A decrease of \$914,000, results from an expiring contract between the Division of Administrative Law (DAL) and the Louisiana Workforce Commission, which allowed DAL to conduct administrative hearings in unemployment cases.
- A supplementary recommendation of \$10,504, from the Overcollections Fund, is included in the Total Recommended amounts for this agency, contingent upon the legislative approval of transfer of fund balances, not including the sale of correctional facilities, delineated in the funds bill to the Overcollections Fund in the amount of \$341,524,780. To the extent that the additional revenues incorporated for appropriation from these sources are not sufficient to fully fund all of the supplementary budget recommendations designated from these sources, such supplementary budget recommendations, including this appropriation, shall be funded on a pro rata basis. See Preamble Section 18 C(2).

#### PERFORMANCE INDICATORS:

Performance Indicator	EOB Standard as of 12/01/2010	Recommended FY 2011-2012	Over/Under EOB
Number of cases docketed	14,500	15,000	500
Percentage of cases docketed that are properly filed and received	100%	100%	0%
Number of hearings conducted	13,500	12,500	(1,000)

#### 17\_564 - Division of Administrative Law

# SCHEDULE 18 - RETIREMENT SYSTEMS

Schedule 18 - Retirement Systems includes 1 budget unit: Teachers' Retirement System - Contributions.

#### **Retirement Systems**

Means of Financing & Table of Organization	Existing Operating Budget as of 12/1/10	Recommended FY 2011-2012	Over/Under EOB
General Fund (Direct)	\$1,761,453	\$0	(\$1,761,453)
Total Interagency Transfers	0	0	0
Fees and Self-generated Revenues	0	0	0
Statutory Dedications	0	0	0
Interim Emergency Board	0	0	0
Federal Funds	0	0	0
Total	\$1,761,453	\$0	(\$1,761,453)
Т. О.	0	0	0

Comparison of Budgeted to Total Recommended

Direct funding to Teachers Retirement System that was provided for supplemental retirement benefits for LSU Agricultural Center Extension retirees is eliminated. Further payments will be billed and paid by the LSU Agricultural Center.

### 18\_586 — Teachers' Retirement System - Contributions

Comparison	of Budgeted t	to Total Recommended
------------	---------------	----------------------

Means of Financing & Table of Organization	Existing Operating Budget as of 12/1/10	Recommended FY 2011-2012	Over/Under EOB
General Fund (Direct)	\$1,761,453	\$0	(\$1,761,453)
Total Interagency Transfers	0	0	0
Fees and Self-generated Revenues	0	0	0
Statutory Dedications	0	0	0
Interim Emergency Board	0	0	0
Federal Funds	0	0	0
Total	\$1,761,453	\$0	(\$1,761,453)
Т. О.	0	0	0



This page has been intentionally left blank.

# SCHEDULE 19A - HIGHER EDUCATION

Schedule 19A - Higher Education includes 7 budget units: Board of Regents,LA Universities Marine Consortium,Office of Student Financial Assistance,LSU System,Southern University System,University of Louisiana System, and LA Community & Technical Colleges System.

### Higher Education

Means of Financing & Table of Organization	Existing Operating Budget as of 12/1/10	Recommended FY 2011-2012	Over/Under EOB
General Fund (Direct)	\$1,074,268,076	\$1,083,454,692	\$9,186,616
Total Interagency Transfers	705,891,773	429,433,059	(276,458,714)
Fees and Self-generated Revenues	866,755,029	1,124,954,291	258,199,262
Statutory Dedications	145,977,508	322,533,531	176,556,023
Interim Emergency Board	0	0	0
Federal Funds	166,264,157	158,783,006	(7,481,151)
Total	\$2,959,156,543	\$3,119,158,579	\$160,002,036
Т. О.	34,569	27,703	(6,866)

Comparison of Budgeted to Total Recommended

#### **BUDGET HIGHLIGHTS:**

- The total FY 2011-2012 Executive Budget reflects an increase of \$160 million (5.41%) from FY 2010-2011 Existing Operating Budget (EOB). Because of the need to replace federal education stimulus dollars that were utilized for higher education in the current fiscal year, the amount of General Fund recommended for the upcoming fiscal year actually reflects an increase of \$9.1 million, or 0.86 percent, over General Fund of \$1.07 billion this year. Higher education's funding level also reflects \$97.2 million in tuition funding freed up and carried forward from FY 2010-2011.
- \$74.5 million in Fees and Self-generated Revenues from a recommended change in the tuition cap to allow for the number of hours of tuition to be increased. The change in the tuition cap will discourage excessive class dropping, which sees many students currently signing up for 17 or 18 hours and dropping down to 12 hours midway through the semester. This means that schools are paying for professors and classroom space that are not used. Legislation will raise the cap on per credit hour tuition from 12 to 15 hours and also require that schools implement tougher course drop policies. This will help keep tuition affordable while more accurately reflecting the operational costs of schools.
- \$13.1 million from a recommended change in legislation for the operational fee to be indexed against current mandatory tuition and fees. This funding will be used to help cover mandated cost on the campuses.
- \$10.7 million in Fees and Self-generated Revenues from recommended changes in tuition legislation to allow for the standardization of community college tuition across the state. The change in tuition will be especially important at Louisiana's technical colleges where current tuition leaves federal financial aid unutilized.

Roughly 70% of technical college students qualify for Pell Grants, yet technical college tuition is just 21% of the average Pell Grant award. Schools will be given the authority to phase in an increase to 55% of the average Pell Grant, which is still lower than the 62% SREB average.

- \$39.9 million in additional funds are provided to fully fund Taylor Opportunity Program for Students (TOPS) awards. TOPS is Louisiana's merit-based scholarship program that awards qualifying students tuition payments for up to eight semesters at any eligible Louisiana institution. The projected number of TOPS recipients for FY 2011-2012 is 43,660 with a total funding of \$174.5 million. This recommendation also includes a means of financing substitution of State General Fund for TOPS Fund in the amount of \$92.3 million based on the passage of legislation associated with a constitutional amendment.
- \$26.4 million in State General Fund for Go Grants is unchanged from the FY 2010-2011 budgeted amount. These grants are designed to bridge the gap between the amount of financial aid a student is awarded through the Federal Pell Grant aid program and the calculated Education Cost Gap for a student attending a Louisiana college or university.
- \$34.7 million State General Fund decrease for the annualization of the FY 2010-2011 mid-year budget reductions.
- 6,004 decrease in the Table of Organization (T.O.) to remove positions within higher education that are 100% restricted/off-budget. These positions do not receive a direct legislative appropriation. The adjustment to higher education T.O. includes the elimination of 862 vacant positions. Savings from the removal of the vacant positions are to be reinvested in strategic investments by the higher education institutions.
- The State General Fund (Direct) appropriations contained herein to the Board of Regents are pursuant to the budgetary responsibility for all public postsecondary education provided in Article VIII, Section 5 (A) of the Constitution of Louisiana and the power to formulate and revise a master plan for higher education which plan shall include a formula for the equitable distribution of funds to the institutions of postsecondary education pursuant to Article VIII, Section 5(D)(4) of the Constitution of Louisiana. Funds shall be distributed to the Board of Supervisors for the University of Louisiana System, the Board of Supervisors of Louisiana State University and Agricultural and Mechanical College System, and the Board of Supervisors of Louisiana Community and Technical Colleges System, and their respective institutions, the Louisiana Universities Marine Consortium and the Office of Student Financial Assistance, in the amounts and for the purposes as specified in a plan and formula for the distribution of said funds.

#### PERFORMANCE INDICATORS:

#### 19A\_671 – Board of Regents

Performance Indicator	EOB Standard as of 12/01/2010	Recommended FY 2011-2012	Over/Under EOB
Number of students enrolled (as of the 14th class day) in public postsecondary education	222,000	To Be Established	
Percentage of first-time in college, full-time, degree-seeking students retained to the second Fall at the same institution of initial enrollment	New Indicator for FY 2011-2012	To Be Established	
Total number of completers for all award levels	New Indicator for FY 2011-2012	To Be Established	

Performance Indicator	EOB Standard as of 12/01/2010	Recommended FY 2011-2012	Over/Under EOB
Compliance level determined by audits	85%	To Be Established	
Principal deposits	\$305,000,000	To Be Established	
Percentage of TOPS applicants whose eligibility was determined by September 1 <sup>st</sup>	97%	To Be Established	

### 19A\_661 –Office of Student Financial Assistance

### 19A\_674 - LA Universities Marine Consortium

Performance Indicator	EOB Standard as of 12/01/2010	Recommended FY 2011-2012	Over/Under EOB
Research grants – expenditures (in millions)	\$2.5	To Be Established	
Grant state funding ratio	1:60	To Be Established	
Number of peer-reviewed scientific publications	12	To Be Established	

### 19A\_600 - LSU System

Performance Indicator	EOB Standard as of 12/01/2010	Recommended FY 2011-2012	Over/Under EOB
Number of students enrolled (as of the 14th class day) in public postsecondary education	52,936	To Be Established	
Percentage of first-time in college, full-time, degree-seeking students retained to the second Fall at the same institution of initial enrollment	New Indicator for FY 2011-2012	To Be Established	
Total number of completers for all award levels	New Indicator for FY 2011-2012	To Be Established	

### 19A\_615 – Southern University System

Performance Indicator	EOB Standard as of 12/01/2010	Recommended FY 2011-2012	Over/Under EOB
Number of students enrolled (as of the 14th class day) in public postsecondary education	14,105	To Be Established	
Percentage of first-time in college, full-time, degree-seeking students retained to the second Fall at the same institution of initial enrollment	New Indicator for FY 2011-2012	To Be Established	
Total number of completers for all award levels	New Indicator for FY 2011-2012	To Be Established	

19A_620 - University	of Louisiana System
----------------------	---------------------

Performance Indicator	EOB Standard as of 12/01/2010	Recommended FY 2011-2012	Over/Under EOB
Number of students enrolled (as of the 14th class day) in public postsecondary education	77,488	To Be Established	
Percentage of first-time in college, full-time, degree-seeking students retained to the second Fall at the same institution of initial enrollment	New Indicator for FY 2011-2012	To Be Established	
Total number of completers for all award levels	New Indicator for FY 2011-2012	To Be Established	

#### 19A\_649 – LA Community & Technical Colleges System

Performance Indicator	EOB Standard as of 12/01/2010	Recommended FY 2011-2012	Over/Under EOB
Number of students enrolled (as of the 14th class day) in public postsecondary education	69,967	To Be Established	
Percentage of first-time in college, full-time, associate degree-seeking students retained to the second Fall at the same institution of initial enrollment	New Indicator for FY 2011-2012	To Be Established	
Total number of completers for all award levels	New Indicator for FY 2011-2012	To Be Established	

# 19A\_671 — Board of Regents

Comparison of Budgeted to Total Recommended
---------------------------------------------

Means of Financing & Table of Organization	Existing Operating Budget as of 12/1/10	Recommended FY 2011-2012	Over/Under EOB
General Fund (Direct)	\$18,384,325	\$1,083,454,692	\$1,065,070,367
Total Interagency Transfers	11,390,108	11,390,108	0
Fees and Self-generated Revenues	2,000,000	1,426,044	(573,956)
Statutory Dedications	36,400,000	127,490,112	91,090,112
Interim Emergency Board	0	0	0
Federal Funds	16,063,873	15,563,873	(500,000)
Total	\$84,238,306	\$1,239,324,829	\$1,155,086,523
Т. О.	86	27,703	27,617

#### BUDGET HIGHLIGHTS:

• The appropriations contained herein to the Board of Regents pursuant to the budgetary responsibility for all public postsecondary education provided in Article VIII, Section 5 (A) of the Constitution of Louisiana and the power to formulate and revise a master plan for higher education which plan shall include a formula for the equitable distribution of funds to the institutions of postsecondary education pursuant to Article VIII, Section 5(D)(4) of the Constitution of Louisiana, are and shall be deemed to be appropriated to the Board of Supervisors for the University of Louisiana System, the Board of Supervisors of Louisiana State University and Agricultural and Mechanical College System, and the Board of Supervisors of the Louisiana Community and Technical

Colleges System, and their respective institutions, the Louisiana Universities Marine Consortium and the Office of Student Financial Assistance in the amounts and for the purposes as specified in a plan and formula for the distribution of said funds.

## 19A\_674 — LA Universities Marine Consortium

Comparison of Budgeted to Total Recommended
---------------------------------------------

Means of Financing & Table of Organization	Existing Operating Budget as of 12/1/10	Recommended FY 2011-2012	Over/Under EOB
General Fund (Direct)	\$2,702,185	\$0	(\$2,702,185)
Total Interagency Transfers	375,000	375,000	0
Fees and Self-generated Revenues	1,100,000	1,100,000	0
Statutory Dedications	38,753	38,735	(18)
Interim Emergency Board	0	0	0
Federal Funds	4,034,667	4,034,667	0
Total	\$8,250,605	\$5,548,402	(\$2,702,203)
T. O.	79	0	(79)

#### BUDGET HIGHLIGHTS:

• In addition to the information mentioned under the Higher Education Summary, State General Fund for the Louisiana Universities Marine Consortium shall be appropriated pursuant to the plan adopted by the Board of Regents.

## 19A\_661 — Office of Student Financial Assistance

Means of Financing & Table of Organization	Existing Operating Budget as of 12/1/10	Recommended FY 2011-2012	Over/Under EOB
General Fund (Direct)	\$158,155,057	\$0	(\$158,155,057)
Total Interagency Transfers	848,013	403,956	(444,057)
Fees and Self-generated Revenues	120,864	120,864	0
Statutory Dedications	15,067,886	108,270,143	93,202,257
Interim Emergency Board	0	0	0
Federal Funds	50,000,000	52,221,573	2,221,573
Total	\$224,191,820	\$161,016,536	(\$63,175,284)
Т. О.	140	0	(140)

#### BUDGET HIGHLIGHTS:

- In addition to the information mentioned under the Higher Education Summary, State General Fund for the Office of Student Financial Assistance, shall be appropriated pursuant to the plan adopted by the Board of Regents.
- The amount shown recommended from the TOPS fund is for comparative purposes. While the appropriated amount for inclusion in the Original General Operating Appropriations Bill in accordance with Article VII, Section 11 of the Louisiana Constitution will be \$15,924,186, it is expected that this amount will increase by approximately \$92.3 million in Fiscal Year 2011-2012, subsequent to passage of proposed legislation and a voter referendum to more strategically utilize the Millennium Trust Fund.
- However, it is the commitment of this Administration, verified by the "More or Less Estimated" language relative to the appropriation which will be placed in the Original General Operating Appropriations Bill, again in accordance with Article VII, Section 11 of the Louisiana Constitution, that the TOPS needs will be fully funded in Fiscal Year 2011-2012.

Means of Financing & Table of Organization	Existing Operating Budget as of 12/1/10	Recommended FY 2011-2012	Over/Under EOB
General Fund (Direct)	\$430,802,730	\$0	(\$430,802,730)
Total Interagency Transfers	527,738,989	415,426,370	(112,312,619)
Fees and Self-generated Revenues	404,956,851	506,033,690	101,076,839
Statutory Dedications	59,018,649	51,313,487	(7,705,162)
Interim Emergency Board	0	0	0
Federal Funds	83,583,141	83,583,141	0
Total	\$1,506,100,360	\$1,056,356,688	(\$449,743,672)
T. O.	19,238	0	(19,238)

## 19A\_600 — LSU System

#### Comparison of Budgeted to Total Recommended

#### BUDGET HIGHLIGHTS:

- In addition to the information mentioned under the Higher Education Summary, State General Fund for the Louisiana State University System shall be appropriated pursuant to the formula and plan adopted by the Board of Regents for allocation to each of the System institutions.
- Along with Medicaid and Uncompensated Care Costs (UCC) that are received from the Department of Health and Hospitals (DHH) Medical Vendor Payments, the LSU Health Sciences Center in Shreveport (LSU HSCS), E.A. Conway Medical Center and Huey P. Long Medical Center) will continue to receive Interagency Transfers from DHH to offset the decrease in UCC as a result of the impact from the Disproportionate Share Hospital Payments (DSH) Audit Rule. HCSD's Medicaid, UCC payments and DSH Audit Rule funds are as follows:
  - Medicaid payments total \$121.4 million, which represents a 26% decrease over the FY 2010-2011 Existing Operating Budget (EOB) for the three hospitals. This includes \$87.7 million for LSU HSCS, \$23.4 million for E.A. Conway Medical Center, and \$10.3 million for the Huey P. Long Medical Center. Included in the

changes in Medicaid for the three hospitals is a \$976,039 savings, which will be generated as a result of requiring prior authorization for outpatient surgical procedures, ultrasounds, and imaging for treatment of cardiovascular disease.

- UCC total \$147.5 million, which represents a 0.4% decrease over the FY 2010-2011 EOB for the three hospitals. This includes \$123 million for LSU HSCS and \$24.5 million for Huey P. Long Medical Center.
- \$8.2 million in Interagency Transfers from DHH replaces funding for the three hospitals to cover costs that no longer qualify for federally-matched UCC due to the DSH Audit Rule. This includes \$6 million for LSU HSCS, \$1.2 million for E.A. Conway Medical Center, and \$1 million for Huey P. Long Medical Center. For the three hospitals, this is a decrease of \$24 million from FY 2010-2011. Included in the changes to the DSH Audit replacement funding is \$15.5 million from the Upper Payment Limit (UPL) Program, and \$7.4 million in savings from the Low Income Needy Collaboration (INC) UPL model.
- \$3.6 million in Interagency Transfers from State Management Organization (SMO) for behavioral services replaces funding for the three hospitals to cover the reduction in Medicaid as a result of the Coordinated System of Care initiative. This includes \$2.2 million for HSCS, \$914,996 for E.A. Conway Medical Center, and \$565,804 for Huey P. Long Medical Center.
- \$17 million decrease in funding, which includes \$4.5 million in State General Fund, for the three hospitals. This includes \$11.4 million for LSU HSCS, \$3.2 million for E.A. Conway Medical Center, and \$2.4 million for the Huey P. Long Medical Center.
- There is \$5 million in savings in the LSU Healthcare Services Division from the completion of debt service payments for the Hotel Dieu hospital in New Orleans. The savings are applied to the budget decreases for all 10 State's public hospitals. The share of the \$5 million in savings for the LSU HSCS, E.A. Conway Medical Center, and Huey P. Long Medical Center is \$1.8 million.

19A_615 — Southern	University System
--------------------	-------------------

Means of Financing & Table of Organization	Existing Operating Budget as of 12/1/10	Recommended FY 2011-2012	Over/Under EOB
General Fund (Direct)	\$53,799,469	\$0	(\$53,799,469)
Total Interagency Transfers	22,012,493	1,726,702	(20,285,791)
Fees and Self-generated Revenues	56,659,793	75,606,702	18,946,909
Statutory Dedications	5,009,030	4,631,490	(377,540)
Interim Emergency Board	0	0	0
Federal Funds	3,379,752	3,379,752	0
Total	\$140,860,537	\$85,344,646	(\$55,515,891)
Т. О.	2,288	0	(2,288)

#### Comparison of Budgeted to Total Recommended

#### BUDGET HIGHLIGHTS:

• In addition to the information mentioned under the Higher Education Summary, State General Fund for the Southern University System shall be appropriated pursuant to the formula and plan adopted by the Board of Regents for allocation to each of the System institutions.

## 19A\_620 — University of Louisiana System

Means of Financing & Table of Organization	Existing Operating Budget as of 12/1/10	Recommended FY 2011-2012	Over/Under EOB
General Fund (Direct)	\$276,615,476	\$0	(\$276,615,476)
Total Interagency Transfers	97,441,651	110,923	(97,330,728)
Fees and Self-generated Revenues	303,999,337	396,266,551	92,267,214
Statutory Dedications	14,708,348	13,850,873	(857,475)
Interim Emergency Board	0	0	0
Federal Funds	0	0	0
Total	\$692,764,812	\$410,228,347	(\$282,536,465)
Т. О.	8,926	0	(8,926)

Comparison of Budgeted to Total Recommended

#### BUDGET HIGHLIGHTS:

• In addition to the information mentioned under the Higher Education Summary, State General Fund for the University of Louisiana System, shall be appropriated pursuant to the formula and plan adopted by the Board of Regents for allocation to each of the System institutions.

## 19A\_649 — LA Community & Technical Colleges System

Means of Financing & Table of Organization	Existing Operating Budget as of 12/1/10	Recommended FY 2011-2012	Over/Under EOB
General Fund (Direct)	\$133,808,834	\$0	(\$133,808,834)
Total Interagency Transfers	46,085,519	0	(46,085,519)
Fees and Self-generated Revenues	97,918,184	144,400,440	46,482,256
Statutory Dedications	15,734,842	16,938,691	1,203,849
Interim Emergency Board	0	0	0
Federal Funds	9,202,724	0	(9,202,724)
Total	\$302,750,103	\$161,339,131	(\$141,410,972)
Т. О.	3,812	0	(3,812)

Comparison of Budgeted to Total Recommended

#### **BUDGET HIGHLIGHTS:**

• In addition to the information mentioned under the Higher Education Summary, State General Fund for the Louisiana Community and Technical Colleges System shall be appropriated pursuant to the formula and plan adopted by the Board of Regents for allocation to each of the System institutions.

# SCHEDULE 19B - SPECIAL SCHOOLS AND COMMISSIONS

Schedule 19B - Special Schools and Commissions includes 6 budget units: LA Schools for the Deaf and Visually Impaired, Louisiana Special Education Center, Louisiana School for Math, Science and the Arts, Louisiana Educational TV Authority, Board of Elementary & Secondary Education, and New Orleans Center for the Creative Arts.

#### Special Schools and Commissions

Means of Financing & Table of Organization	Existing Operating Budget as of 12/1/10	Recommended FY 2011-2012	Over/Under EOB
General Fund (Direct)	\$43,930,717	\$43,555,760	(\$374,957)
Total Interagency Transfers	23,409,394	23,861,221	451,827
Fees and Self-generated Revenues	2,142,992	2,550,155	407,163
Statutory Dedications	39,286,835	23,757,617	(15,529,218)
Interim Emergency Board	26,459	0	(26,459)
Federal Funds	85,086	105,086	20,000
Total	\$108,881,483	\$93,829,839	(\$15,051,644)
Т. О.	774	750	(24)

#### Comparison of Budgeted to Total Recommended

## 19B\_653 — LA Schools for the Deaf and Visually Impaired

Means of Financing & Table of Organization	Existing Operating Budget as of 12/1/10	Recommended FY 2011-2012	Over/Under EOB
General Fund (Direct)	\$24,403,316	\$24,744,620	\$341,304
Total Interagency Transfers	3,850,238	2,890,886	(959,352)
Fees and Self-generated Revenues	122,245	122,245	0
Statutory Dedications	154,457	609,911	455,454
Interim Emergency Board	0	0	0
Federal Funds	0	0	0
Total	\$28,530,256	\$28,367,662	(\$162,594)
Т. О.	324	302	(22)

Comparison of Budgeted to Total Recommended

#### **BUDGET HIGHLIGHTS:**

- Louisiana Schools for the Deaf and Visually Impaired eliminated 22 vacant Authorized (Appropriated) Table of Organization Full Time Equivalents (T.O. FTEs) at a savings of \$981,274 in State General Fund. Instructional Services will not be impacted.
- A supplementary recommendation of \$454,667, from the Overcollections Fund, is included in the Total Recommended amounts for this agency, contingent upon the legislative approval of transfer of fund balances, not including the sale of correctional facilities, delineated in the funds bill to the Overcollections Fund in the amount of \$341,524,780. To the extent that the additional revenues incorporated for appropriation from these sources are not sufficient to fully fund all of the supplementary budget recommendations designated from these sources, such supplementary budget recommendations, including this appropriation, shall be funded on a pro rata basis. See Preamble Section 18 C(2).

#### PERFORMANCE INDICATORS:

#### 19B\_653 – Louisiana Schools for the Deaf and Visually Impaired

Performance Indicator	EOB Standard as of 12/01/10	Recommended FY 2011-2012	Over/Under EOB
Administration/Support Services Program percentage of total expenditures (Administrative and Shared Services)	28.8%	28%	(0.8%)
Percentage of students making satisfactory progress towards achieving 80% of their IEP objectives (Louisiana School for the Deaf)	80%	80%	0%
Percentage of students making satisfactory progress towards achieving 80% of their IEP objectives (Louisiana School for the Visually Impaired)	80%	80%	0%

## 19B\_655 — Louisiana Special Education Center

Means of Financing & Table of Organization	Existing Operating Budget as of 12/1/10	Recommended FY 2011-2012	Over/Under EOB
General Fund (Direct)	\$0	\$0	\$0
Total Interagency Transfers	15,485,127	15,980,955	495,828
Fees and Self-generated Revenues	15,000	15,000	0
Statutory Dedications	75,658	75,849	191
Interim Emergency Board	0	0	0
Federal Funds	0	20,000	20,000
Total	\$15,575,785	\$16,091,804	\$516,019
Т. О.	210	210	0

Comparison of Budgeted to Total Recommended

#### BUDGET HIGHLIGHTS:

• In FY 2011-2012, additional funding in the amount of \$20,000 in Federal Funds is provided to the Louisiana Special Education Center through an award of a Small Rural School Achievement Program Grant (REAP), which will be used to obtain educational materials and equipment.

#### PERFORMANCE INDICATORS:

#### 19B\_655 Louisiana Special Education Center

Performance Indicator	EOB Standard as of 12/01/10	Recommended FY 2011-2012	Over/Under EOB
Percentage of students achieving success on ITP resident training objectives as documented by annual formal assessment	90%	90%	0%
Percentage of eligible students who entered the workforce, post-secondary / vocational programs, sheltered workshops, group homes or completed requirements for a state diploma or certificate of achievement	100%	100%	0%
Percentage of students who maintain and/or improve on skills as measured by the Vineland Adaptive Behavior Scale in the areas of communication, daily living, socialization, and motor skills	70%	70%	0%

## 19B\_657 — Louisiana School for Math, Science and the Arts

Means of Financing & Table of Organization	Existing Operating Budget as of 12/1/10	Recommended FY 2011-2012	Over/Under EOB
General Fund (Direct)	\$6,710,547	\$5,272,308	(\$1,438,239)
Total Interagency Transfers	3,027,616	4,646,740	1,619,124
Fees and Self-generated Revenues	375,459	375,459	0
Statutory Dedications	96,174	231,879	135,705
Interim Emergency Board	0	0	0
Federal Funds	85,086	85,086	0
Total	\$10,294,882	\$10,611,472	\$316,590
Т. О.	90	88	(2)

Comparison of Budgeted to Total Recommended

#### **BUDGET HIGHLIGHTS:**

- In FY 2011-2012, the Executive Budget includes a means of financing substitution decreasing State General Funds and increasing Interagency Transfers for the Louisiana School for the Math, Science, and the Arts (LSMSA) for inclusion into the Minimum Foundation Program (MFP) formula in the amount of \$1.6 million. The funding represents a student count of 321. Per Act 656 of the 2010 Regular Legislative Session, LSMSA is eligible to receive funding from the MFP formula.
- The LSMSA budget includes a reduction of two Authorized (Appropriated) Table of Organization Full Time Equivalents (T.O. FTEs) and \$85,527 in associated funding.
- A supplementary recommendation of \$148,838, from the Overcollections Fund, is included in the Total Recommended amounts for this agency, contingent upon the legislative approval of transfer of fund balances, not including the sale of correctional facilities, delineated in the funds bill to the Overcollections Fund in the amount of \$341,524,780. To the extent that the additional revenues incorporated for appropriation from these sources are not sufficient to fully fund all of the supplementary budget recommendations designated from these sources, such supplementary budget recommendations, including this appropriation, shall be funded on a pro rata basis. See Preamble Section 18 C(2).

#### PERFORMANCE INDICATORS:

#### 19B\_657 Louisiana School for Math, Science and the Arts

Performance Indicator	EOB Standard as of 12/01/10	Recommended FY 2011-2012	Over/Under EOB
Percentage of graduates qualifying for Taylor Opportunity Programs for students (TOPS)	100%	100%	0%
Total merit-based grants and scholarships offerings (in millions)	\$8.0	\$8.0	\$0
Percentage of LSMSA graduates in good standing based on the First Time Freshman Report	98%	98%	0%

### 19B\_662 — Louisiana Educational TV Authority

Means of Financing & Table of Organization	Existing Operating Budget as of 12/1/10	Recommended FY 2011-2012	Over/Under EOB
General Fund (Direct)	\$6,779,752	\$7,280,712	\$500,960
Total Interagency Transfers	1,040,000	40,000	(1,000,000)
Fees and Self-generated Revenues	1,628,288	2,036,451	408,163
Statutory Dedications	0	147,986	147,986
Interim Emergency Board	0	0	0
Federal Funds	0	0	0
Total	\$9,448,040	\$9,505,149	\$57,109
Т. О.	83	80	(3)

Comparison of Budgeted to Total Recommended

#### **BUDGET HIGHLIGHTS:**

- The Louisiana Educational Television Authority (LETA) budget reflects a reduction of three Authorized (Appropriated) Table of Organization Full Time Equivalents (T.O. FTEs) however, the overall budget includes an increase in funding.
- A supplementary recommendation of \$147,986, from the Overcollections Fund, is included in the Total Recommended amounts for this agency, contingent upon the legislative approval of transfer of fund balances, not including the sale of correctional facilities, delineated in the funds bill to the Overcollections Fund in the amount of \$341,524,780. To the extent that the additional revenues incorporated for appropriation from these sources are not sufficient to fully fund all of the supplementary budget recommendations designated from these sources, such supplementary budget recommendations, including this appropriation, shall be funded on a pro rata basis. See Preamble Section 18 C(2).

#### PERFORMANCE INDICATORS:

#### 19B\_662 – Louisiana Educational Television Authority

Performance Indicator	EOB Standard as of 12/01/10	Recommended FY 2011-2012	Over/Under EOB
Number of hours of local programming produced	175	175	0
Percentage of positive viewer response to Louisiana Public Broadcasting (LPB) programs	80%	80%	0%
Number of streaming views annually (online)	900,000	900,000	0

## 19B\_666 — Board of Elementary & Secondary Education

Means of Financing & Table of Organization	Existing Operating Budget as of 12/1/10	Recommended FY 2011-2012	Over/Under EOB
General Fund (Direct)	\$1,297,797	\$1,192,399	(\$105,398)
Total Interagency Transfers	0	0	0
Fees and Self-generated Revenues	2,000	1,000	(1,000)
Statutory Dedications	38,536,905	22,526,461	(16,010,444)
Interim Emergency Board	0	0	0
Federal Funds	0	0	0
Total	\$39,836,702	\$23,719,860	(\$16,116,842)
Т. О.	14	12	(2)

Comparison of Budgeted to Total Recommended

#### **BUDGET HIGHLIGHTS:**

- The FY 2011-2012 Executive Budget includes a \$16 million decrease in the Louisiana Quality Education Support Fund 8(g) to reflect projected revenue.
- A supplementary recommendation of \$20,956, from the Overcollections Fund, is included in the Total Recommended amounts for this agency, contingent upon the legislative approval of transfer of fund balances, not including the sale of correctional facilities, delineated in the funds bill to the Overcollections Fund in the amount of \$341,524,780. To the extent that the additional revenues incorporated for appropriation from these sources are not sufficient to fully fund all of the supplementary budget recommendations designated from these sources, such supplementary budget recommendations, including this appropriation, shall be funded on a pro rata basis. See Preamble Section 18 C(2).

#### PERFORMANCE INDICATORS:

#### 19B\_666 - Board of Elementary and Secondary Education

Performance Indicator	EOB Standard as of 12/01/10	Recommended FY 2011-2012	Over/Under EOB
Percentage of Type 2 Charter Schools meeting expected growth targets	75%	75%	0%
Percentage of elementary/secondary projects reporting improved academic achievement or skills proficiency	90%	90%	0%
Percent of total budget allocated for Board of Elementary and Secondary Education (BESE) administration, including program evaluation	2.3%	4.3%	2%

### 19B\_673 — New Orleans Center for the Creative Arts

Means of Financing & Table of Organization	Existing Operating Budget as of 12/1/10	Recommended FY 2011-2012	Over/Under EOB
General Fund (Direct)	\$4,739,305	\$5,065,721	\$326,416
Total Interagency Transfers	6,413	302,640	296,227
Fees and Self-generated Revenues	0	0	0
Statutory Dedications	423,641	165,531	(258,110)
Interim Emergency Board	26,459	0	(26,459)
Federal Funds	0	0	0
Total	\$5,195,818	\$5,533,892	\$338,074
Т. О.	53	58	5

Comparison of Budgeted to Total Recommended

#### BUDGET HIGHLIGHTS:

- The New Orleans Center for Creative Arts (NOCCA) pursuant to Act 525 of the 2010 Legislative Session will implement a full day school program and be included in the Minimum Foundation Program formula in the amount of \$302,640. The funding represents a student count of 60 new freshman students.
- A supplementary recommendation of \$76,472, from the Overcollections Fund, is included in the Total Recommended amounts for this agency, contingent upon the legislative approval of transfer of fund balances, not including the sale of correctional facilities, delineated in the funds bill to the Overcollections Fund in the amount of \$341,524,780. To the extent that the additional revenues incorporated for appropriation from these sources are not sufficient to fully fund all of the supplementary budget recommendations designated from these sources, such supplementary budget recommendations, including this appropriation, shall be funded on a pro rata basis. See Preamble Section 18 C(2).

#### PERFORMANCE INDICATORS:

#### 19B\_673 New Orleans Center for the Creative Arts

Performance Indicator	EOB Standard as of 12/01/2010	Recommended FY 2011-2012	Over/Under EOB
Total number of students served at New Orleans Center for the Creative Arts (NOCCA) Riverfront	460	525	65
Total amount of all financial aid/scholarship offered to seniors	\$7,000,000,	\$10,000,000	\$3,000,000
Percentage of students who enroll in college or gain entry into related field	96%	96%	0%



This page has been intentionally left blank.

# SCHEDULE 19D - DEPARTMENT OF EDUCATION

Schedule 19D - Department of Education includes 6 budget units: State Activities, Subgrantee Assistance, Recovery School District, Minimum Foundation Program, Non-Public Educational Assistance, and Special School Districts.

#### Department of Education

Means of Financing & Table of Organization	Existing Operating Budget as of 12/1/10	Recommended FY 2011-2012	Over/Under EOB
General Fund (Direct)	\$3,245,240,601	\$3,269,058,276	\$23,817,675
Total Interagency Transfers	635,553,154	611,358,831	(24,194,323)
Fees and Self-generated Revenues	18,062,561	32,550,806	14,488,245
Statutory Dedications	274,182,899	277,677,512	3,494,613
Interim Emergency Board	0	0	0
Federal Funds	1,542,379,218	1,369,349,742	(173,029,476)
Total	\$5,715,418,433	\$5,559,995,167	(\$155,423,266)
Т. О.	682	654	(28)

Comparison of Budgeted to Total Recommended

## 19D\_678 — State Activities

Comparison of Budgeted to Total Recommended

Means of Financing & Table of Organization	Existing Operating Budget as of 12/1/10	Recommended FY 2011-2012	Over/Under EOB
General Fund (Direct)	\$57,345,831	\$54,788,092	(\$2,557,739)
Total Interagency Transfers	19,656,091	14,967,742	(4,688,349)
Fees and Self-generated Revenues	6,228,858	7,365,200	1,136,342
Statutory Dedications	7,500	1,066,570	1,059,070
Interim Emergency Board	0	0	0
Federal Funds	53,732,517	53,968,073	235,556
Total	\$136,970,797	\$132,155,677	(\$4,815,120)
Т. О.	518	496	(22)

#### **BUDGET HIGHLIGHTS:**

The FY2011-2012 Executive Budget reflects the Department of Education's reorganizational plan. The plan reflected impacts State Activities and Subgrantee Assistance budget units, and is designed to transform the organization to a student-centric agency by focusing the department's resources on services, functions, and activities that support the educational needs of K-12 students in Louisiana. This new organizational structure is designed to forward the achievement of nine Critical Goals – all centered on measures of student achievement.

The organization is divided into distinct activities – those designed to drive the nine Critical Goals and those designed to support the work of the agency's Critical Goal Offices: Literacy; Science, Technology, Engineering, and Math (STEM); and College & Career Readiness. These Goal Offices provide direct interventions to school districts and schools around the state in order to enrich their capacity to raise student achievement.

- State Activities are funded at \$132.2 million, of which \$54.8 million is State General Fund, to provide support and interventions to schools and districts in order to raise student achievement.
  - \$4.6 million is State General Fund for the Ensuring Literacy For All and Science, Technology, Engineering and Math (STEM) Initiatives. The outcomes addressed by these programs are to ensure that every student in Louisiana, Pre-K through 12, is successful at reading, writing, and math.
  - \$8.7 million in funding, of which \$4.7 million is State General Fund, is for the College and Career Readiness Initiative. Activities of this initiative are centered on redesigning high schools to meet the needs of all learners and enable students to graduate from high school prepared to succeed in college, career, and community life. The College and Career Readiness Initiative focuses on whole school reform and seeks to reduce drop-out rates and increase high school graduation rates, increase student readiness for career and postsecondary education, and increase participation in postsecondary education.
- The agency funding incorporates a \$1.5 million personnel reduction of which \$792,710 is State General Fund and 15 Authorized (Appropriated) Table of Organization Full Time Equivalent (T.O. FTEs).
- A supplementary recommendation of \$1,066,570, from the Overcollections Fund, is included in the Total Recommended amounts for this agency, contingent upon the legislative approval of transfer of fund balances, not including the sale of correctional facilities, delineated in the funds bill to the Overcollections Fund in the amount of \$341,524,780. To the extent that the additional revenues incorporated for appropriation from these sources are not sufficient to fully fund all of the supplementary budget recommendations designated from these sources, such supplementary budget recommendations, including this appropriation, shall be funded on a pro rata basis. See Preamble Section 18 C(2).

PERFORMANCE INDICATORS:

#### 19D\_678 - State Activities

Performance Indicator	EOB Standard as of 12/01/2010	Recommended FY 2011-2012	Over/Under EOB
Number of dually enrolled students	13,250	13,250	0
Percent of participating students reading on or above grade level in third grade	50%	50%	0%
Percent of participating students performing at grade level in mathematics	66%	66%	0%

## 19D\_681 — Subgrantee Assistance

Comparison of Budgeted to Total Recommended

Means of Financing & Table of Organization	Existing Operating Budget as of 12/1/10	Recommended FY 2011-2012	Over/Under EOB
General Fund (Direct)	\$63,457,771	\$24,850,927	(\$38,606,844)
Total Interagency Transfers	102,978,980	85,663,519	(17,315,461)
Fees and Self-generated Revenues	0	9,951,903	9,951,903
Statutory Dedications	15,662,955	19,799,617	4,136,662
Interim Emergency Board	0	0	0
Federal Funds	1,337,161,478	1,311,079,851	(26,081,627)
Total	\$1,519,261,184	\$1,451,345,817	(\$67,915,367)
Т. О.	0	0	0

#### BUDGET HIGHLIGHTS:

- Funding for Subgrantee Assistance is \$1.451 billion, of which \$24.9 million is State General Fund that supports educational programs in local public school districts.
  - \$74.5 million, of which \$6.0 million is State General Fund, and \$68.5 million is allocated from Temporary Assistance to Needy Families (TANF) for Louisiana's nationally acclaimed Cecil J. Picard LA-4 Pre-K Program for at-risk four-year olds. Approximately, 15,762 students participate in the six hour educational program and 1,217 students attend the four hour before and after school enrichment program for a total of 16,979 at-risk four-year olds.
  - \$24.7 million to Ensuring Literacy For All, for improved student literacy. This initiative will focus on building academic performance through quality instruction in the classroom. Literacy reviews and action plans are targeted to schools and districts enhancing the student's ability to pass end-of-course testing.
  - \$3.9 million is allocated from TANF for Jobs for America's Graduates (JAG) and Educational Mission to Prepare Louisiana Youth (EMPLoY). This is a dropout prevention program and a major component in the High School Redesign Initiative.
  - \$16.6 million, of which \$2.3 million is State General Fund for the College and Career Readiness programs. This initiative is geared towards providing students with alternative electives in technical subjects in order to be more attractive in the skilled workforce. This program helps to ensure that graduates of Louisiana public schools are college and career-ready through rigorous programs of study that are aligned with dual enrollment, articulated credit, work-based learning, internships, and industry-based certification.
  - \$1.9 million in State General Fund is included for the School Choice Pilot Program, a new two-year pilot program in certain parishes that provide services for students with exceptionalities, such as autism, a mental disability, emotional disturbance, developmental delay, or other health impairment specific learning disability.
  - Transfers \$36.6 million in State General Fund for nine Legacy Type 2 Charter Schools to the Minimum Foundation Program as approved by the Board of Elementary and Secondary Education (BESE) to continue ongoing operations. Louisiana Charter School Law allows for the creation of an unlimited number of public charter schools, which are independently-managed public schools that operate with more autonomy and stronger accountability than traditional public schools.
  - Additional cost saving reductions include: \$5.2 million State General Fund (\$5.0 million Ensuring Literacy For All and \$200 thousand Alternative School Options); reduction of American Recovery and Reinvestment Act of 2009 (ARRA) federal budget authority includes the following: \$51.2 million Individuals with Disabilities Education Act (IDEA) Sections 619 and 611, \$48.7 million for Title 1 Part A, Basic, and \$5.0 million for Title II, Part D.

#### PERFORMANCE INDICATORS:

Performance Indicator	EOB Standard as of 12/01/2010	Recommended FY 2011-2012	Over/Under EOB
Percentage of students in Title I schools who are at or above the proficient level in English/language arts on the Louisiana Educational Assessment Program (LEAP) or Graduation Exit Exam (GEE)	47.4%	47.4%	0%
Percentage of at-risk children served by LA-4	31.9%	31.9%	0%
Percent of students with IEPs who score at or above the proficient level on State assessment based on grade level standard	25.0%	25.0%	0%

#### 19D\_681 - Subgrantee Assistance

## 19D\_682 — Recovery School District

Means of Financing & Table of Organization	Existing Operating Budget as of 12/1/10	Recommended FY 2011-2012	Over/Under EOB
General Fund (Direct)	\$16,033,395	\$14,393,700	(\$1,639,695)
Total Interagency Transfers	509,247,479	507,850,802	(1,396,677)
Fees and Self-generated Revenues	11,833,703	15,233,703	3,400,000
Statutory Dedications	9,015,274	10,000,000	984,726
Interim Emergency Board	0	0	0
Federal Funds	4,953,384	4,301,818	(651,566)
Total	\$551,083,235	\$551,780,023	\$696,788
Т. О.	0	0	0

Comparison of Budgeted to Total Recommended

#### **BUDGET HIGHLIGHTS:**

- The Recovery School District (RSD), which was created with the intent to take over failing schools based upon criteria established by the Board of Elementary and Secondary Education (BESE), is funded at \$551.7 million.
  - \$320.4 million, of which \$14.4 million is State General Fund, \$249 million in Interagency Transfers via Minimum Foundation Program allocations for RSD operated and charter schools for instructional services, and also includes \$10 million for the Student Scholarships for Education Excellence via Academic Improvement Fund – Statutory Dedication.
  - \$231.3 million for the continued efforts of the RSD to demolish uninhabitable school buildings, build new school buildings, and repair existing, useable school buildings.

#### PERFORMANCE INDICATORS:

#### 19D\_682 - Recovery School District

Performance Indicator	EOB Standard as of 12/01/2010	Recommended FY 2011-2012	Over/Under EOB
Percentage of students who graduate from high school each year with a regular diploma	80%	80%	0%
Percent of all schools that have adequate yearly progress as defined by the School Accountability System	75%	75%	0%
Percentage of growth in the number of courses taught by Highly Qualified teachers	10%	10%	0%

## 19D\_695 — Minimum Foundation Program

Means of Financing & Table of Organization	Existing Operating Budget as of 12/1/10	Recommended FY 2011-2012	Over/Under EOB
General Fund (Direct)	\$3,069,982,733	\$3,136,731,279	\$66,748,546
Total Interagency Transfers	0	0	0
Fees and Self-generated Revenues	0	0	0
Statutory Dedications	249,497,170	246,471,018	(3,026,152)
Interim Emergency Board	0	0	0
Federal Funds	146,531,839	0	(146,531,839)
Total	\$3,466,011,742	\$3,383,202,297	(\$82,809,445)
Т. О.	0	0	0

Comparison of Budgeted to Total Recommended

#### BUDGET HIGHLIGHTS:

- Louisiana's school finance formula calculates the minimum cost of an education in all public elementary and secondary schools, and equitably allocates funds to parish, city, and other local public school districts, Recovery School District, LSU and Southern Lab Schools, Louisiana School for Math Science and Arts (LSMSA), New Orleans Center for Creative Arts (NOCCA) as well as Legacy Type 2 Charter Schools. Total recommended student count is 668,857.
  - \$25.3 million in State General Fund is added to support the following needs: 5,586 additional students (\$18.3 million); Level 2 rewards increase in local revenue (\$2.3 million); and Level 3 additional teachers (\$500 thousand) and mandated costs (\$4.2 million).
  - Net \$3.0 million increase State General Fund due to available revenue projections for Lottery Proceeds Fund and Support Education in Louisiana First Fund (SELF).
  - \$1.7 million State General Fund increase for the inclusion of LSMSA and NOCCA students.
  - Transfers \$36.6 million in State General Fund for the nine Legacy Type 2 Charter Schools to the Minimum Foundation Program from Subgrantee Assistance.
  - Non-recurs \$146.5 million Federal Fund budget authority for the Education Jobs Fund grant.

#### PERFORMANCE INDICATORS:

#### 19D\_695 - Minimum Foundation Program

Performance Indicator	EOB Standard as of 12/01/2010	Recommended FY 2011-2012	Over/Under EOB
Equitable distribution of MFP dollars	(0.95)	(0.95)	0
Number of districts collecting local tax revenues to meet MFP Level 1 requirement	69	69	0
Percentage of classes taught by certified classroom teachers, teaching within area of certification	90%	90%	0%

## 19D\_697 — Non-Public Educational Assistance

Means of Financing & Table of Organization	Existing Operating Budget as of 12/1/10	Recommended FY 2011-2012	Over/Under EOB
General Fund (Direct)	\$25,544,467	\$25,544,467	\$0
Total Interagency Transfers	0	0	0
Fees and Self-generated Revenues	0	0	0
Statutory Dedications	0	0	0
Interim Emergency Board	0	0	0
Federal Funds	0	0	0
Total	\$25,544,467	\$25,544,467	\$0
Т. О.	0	0	0

Comparison of Budgeted to Total Recommended

#### BUDGET HIGHLIGHTS:

• \$14.2 million State General Fund for the continuation of the Required Services Program, which provides reimbursements pursuant to R.S. 17:361 and for an amount equal to the actual cost incurred by each school during the preceding school year for providing school services to eligible non-public students. Each school is reimbursed for maintaining school records, completing and filing reports required by law, regulation or requirement of a state department, state agency, or local school board, and for providing required education-related data.

#### PERFORMANCE INDICATORS:

#### 19D\_697 - Non-Public Educational Assistance

Performance Indicator	EOB Standard as of 12/01/2010	Recommended FY 2011-2012	Over/Under EOB
Percentage of requested expenditures reimbursed	57.0%	54.4%	(2.6%)
Number of nonpublic students	116,241	116,241	0
Total funds reimbursed at \$27.02 per student	\$3,326,780	\$3,326,780	0

## 19D\_699 — Special School Districts

Means of Financing & Table of Organization	Existing Operating Budget as of 12/1/10	Recommended FY 2011-2012	Over/Under EOB
General Fund (Direct)	\$12,876,404	\$12,749,811	(\$126,593)
Total Interagency Transfers	3,670,604	2,876,768	(793,836)
Fees and Self-generated Revenues	0	0	0
Statutory Dedications	0	340,307	340,307
Interim Emergency Board	0	0	0
Federal Funds	0	0	0
Total	\$16,547,008	\$15,966,886	(\$580,122)
Т. О.	164	158	(6)

Comparison of Budgeted to Total Recommended

#### **BUDGET HIGHLIGHTS:**

- Cost saving reductions include: \$238 thousand in State General Fund and the elimination of six Authorized (Appropriated) Table of Organization Full Time Equivalent (T.O. FTE).
- A supplementary recommendation of \$340,307, from the Overcollections Fund, is included in the Total Recommended amounts for this agency, contingent upon the legislative approval of transfer of fund balances, not including the sale of correctional facilities, delineated in the funds bill to the Overcollections Fund in the amount of \$341,524,780. To the extent that the additional revenues incorporated for appropriation from these sources are not sufficient to fully fund all of the supplementary budget recommendations designated from these sources, such supplementary budget recommendations, including this appropriation, shall be funded on a pro rata basis. See Preamble Section 18 C(2).

#### PERFORMANCE INDICATORS:

#### 19D\_699 – Special School Districts

Performance Indicator	EOB Standard as of 12/01/2010	Recommended FY 2011-2012	Over/Under EOB
Percentage of growth in the number of courses taught by Highly Qualified teachers	10%	10%	0%
Number of students per teacher in Office of Mental Health (OMH) facilities	4.50	4.50	0
Number of students per teacher in Office of Juvenile Justice (OJJ) facilities	9.0	9.0	0
Average number of students served	650	650	0

# SCHEDULE 19E - LSU HEALTH CARE SERVICES DIVISION

Schedule 19E - LSU Health Care Services Division includes 1 budget unit: LA Health Care Services Division.

#### LSU Health Care Services Division

Means of Financing & Table of Organization	Existing Operating Budget as of 12/1/10	Recommended FY 2011-2012	Over/Under EOB
General Fund (Direct)	\$77,600,361	\$64,261,831	(\$13,338,530)
Total Interagency Transfers	679,320,420	599,643,014	(79,677,406)
Fees and Self-generated Revenues	82,026,925	65,788,131	(16,238,794)
Statutory Dedications	300,000	0	(300,000)
Interim Emergency Board	0	0	0
Federal Funds	79,393,302	79,447,612	54,310
Total	\$918,641,008	\$809,140,588	(\$109,500,420)
Т. О.	7,215	6,929	(286)

Comparison of Budgeted to Total Recommended

#### BUDGET HIGHLIGHTS:

- Along with Medicaid and Uncompensated Care Costs (UCC) that are received from the Department of Health and Hospitals (DHH) Medical Vendor Payments, the LSU Health Care Services Division (HCSD) will continue to receive Interagency Transfers from DHH to offset the decrease in UCC as a result of the impact from the Disproportionate Share Hospital Payments (DSH) Audit Rule. HCSD's Medicaid, UCC payments, and DSH Audit Rule funds are as follows:
  - Medicaid payments of \$187.5 million, which represents a 32.2% decrease over the FY 2010-2011 Existing Operating Budget (EOB) level of Medicaid services. Included in the changes in Medicaid is a \$2 million savings that will be generated as a result of requiring prior authorization for outpatient surgical procedures, ultrasounds and imaging for treatment of cardiovascular disease.
  - UCC payments of \$330.3 million, which represents a 18.8% increase over the FY 2010-2011 EOB level of allowable costs.
  - \$27.4 million in Interagency Transfers from DHH replaces funding for the HCSD to cover costs that no longer qualify for federally-matched UCC due to the DSH Audit Rule. This is a decrease of \$70.8 million from FY 2010-2011. Included in the changes to DSH replacement funding is \$46.9 million for the Upper Payment Limit (UPL) Program, and \$22.6 million in savings from the Low Income Needy Collaboration (INC) UPL model.
  - \$5.7 million in Interagency Transfers from State Management Organization (SMO) for behavioral services replaces funding for the HCSD to cover the reduction in Medicaid as a result of the Coordinated System of Care initiative.
- \$63.1 million decrease in funding, which includes \$7.6 million in State General Fund and a reduction of 276 Authorized (Appropriated) Table of Organization Full Time Equivalents (T.O. FTEs), for the LSU Healthcare Services Division.
- \$5 million in savings from the completion of debt service payments for the Hotel Dieu hospital in New Orleans. The savings are applied to the budget adjustments for the 10 State public hospitals. The share of the \$5 million in savings for the LSU Health Care Services Division is \$3.2 million.
- \$5.3 million decrease in State General Fund and a reduction of 10 T.O. FTEs for the annualization of the FY 2010-2011 mid-year budget reductions.

#### PERFORMANCE INDICATORS:

Performance Indicator	EOB Standard as of 12/01/2010	Recommended FY 2011-2012	Over/Under EOB
Cost per adjusted day (in dollars)	\$2,301	\$2,025	(\$276)
Full-Time Equivalent (FTE) per occupied bed	6.47	5.10	(1.37)
Percentage of diabetic patients with long term glycemic control	50%	50%	0
Percentage of women >=50 years of age receiving mammogram in the past two years	60%	60%	0

#### 19E\_610 – LA Health Care Services Division

# 19E\_610 — LA Health Care Services Division

Comparison of Budgeted to Total Recommended

Means of Financing & Table of Organization	Existing Operating Budget as of 12/1/10	Recommended FY 2011-2012	Over/Under EOB
General Fund (Direct)	\$77,600,361	\$64,261,831	(\$13,338,530)
Total Interagency Transfers	679,320,420	599,643,014	(79,677,406)
Fees and Self-generated Revenues	82,026,925	65,788,131	(16,238,794)
Statutory Dedications	300,000	0	(300,000)
Interim Emergency Board	0	0	0
Federal Funds	79,393,302	79,447,612	54,310
Total	\$918,641,008	\$809,140,588	(\$109,500,420)
Т. О.	7,215	6,929	(286)



This page has been intentionally left blank.

Schedule 20 - Other Requirements includes 21 budget units: Local Housing of State Adult Offenders,Local Housing of State Juvenile Offenders,Sales Tax Dedications,Parish Transportation,Interim Emergency Board,District Attorneys & Assistant District Attorney,Louisiana Health Insurance Association,Corrections Debt Service,Video Draw Poker -Local Government Aid,Higher Education - Debt Service and Maintenance,LED Debt Service/ State Commitments,Two Percent Fire Insurance Fund,Governors Conferences and Interstate Compacts,Prepaid Wireless Tele 911 Svc,Emergency Medical Services-Parishes & Municip,Agriculture and Forestry - Pass Through Funds,State Aid to Local Government Entities,Judgments,Supplemental Pay to Law Enforcement Personnel,DOA - Debt Service and Maintenance, and Funds.

#### Other Requirements

Means of Financing & Table of Organization	Existing Operating Budget as of 12/1/10	Recommended FY 2011-2012	Over/Under EOB
General Fund (Direct)	\$495,149,037	\$473,274,987	(\$21,874,050)
Total Interagency Transfers	52,054,014	52,054,014	0
Fees and Self-generated Revenues	6,208,205	6,061,401	(146,804)
Statutory Dedications	175,480,666	163,210,405	(12,270,261)
Interim Emergency Board	0	0	0
Federal Funds	3,901,260	3,901,260	0
Total	\$732,793,182	\$698,502,067	(\$34,291,115)
Т. О.	0	0	0

Comparison of Budgeted to Total Recommended

## 20\_451 — Local Housing of State Adult Offenders

This agency provides funding to parish and local correctional facilities for the housing of eligible adult offenders in state custody. The agency also provides for housing and treatment activities for transitional work program participants through contracts with private providers and cooperative endeavor agreements with sheriffs. Funding is also provided for reentry services and day reporting centers.

Means of Financing & Table of Organization	Existing Operating Budget as of 12/1/10	Recommended FY 2011-2012	Over/Under EOB
General Fund (Direct)	\$180,934,890	\$167,581,365	(\$13,353,525)
Total Interagency Transfers	0	0	0
Fees and Self-generated Revenues	0	0	0
Statutory Dedications	0	517,545	517,545
Interim Emergency Board	0	0	0
Federal Funds	0	0	0
Total	\$180,934,890	\$168,098,910	(\$12,835,980)
T. O.	0	0	0

Comparison of Budgeted to T	Total Recommended
-----------------------------	-------------------

#### **BUDGET HIGHLIGHTS:**

- The FY 2011-2012 Executive Budget includes funding for the payment of \$24.39 per offender per day for the housing of state offenders in local correctional facilities. The rate is unchanged from FY 2010-2011.
  - Funding has been reduced by \$13.3 million in State General Fund (Direct) as a result of Act 792 of the 2010 Regular Session of the Legislature. The reforms from this Act are expected to decrease the number of adult offenders housed in local correctional facilities by 1,500 during FY 2011-2012.
  - Additional funding of \$0.5 million by Statutory Dedication from the Overcollections Fund is included for an additional day of per diem payments as a result of Leap Day on February 29, 2012.
- The FY 2011-2012 Executive Budget includes funding for the payment of between \$12.25 and \$16.39 per offender per day for Transitional Work Programs, depending on the type of program. The rates are unchanged from FY 2010-2011.
  - Transitional Work Programs offer offenders an opportunity to obtain real-world work experience which will assist them in successfully reintegrating into society.
- A supplementary recommendation of \$517,545, from the Overcollections Fund, is included in the Total Recommended amounts for this agency, contingent upon the legislative approval of transfer of fund balances, not including the sale of correctional facilities, delineated in the funds bill to the Overcollections Fund in the amount of \$341,524,780. To the extent that the additional revenues incorporated for appropriation from these sources are not sufficient to fully fund all of the supplementary budget recommendations designated from these sources, such supplementary budget recommendations, including this appropriation, shall be funded on a pro rata basis. See Preamble Section 18 C(2).

PERFORMANCE INDICATORS:

Performance Indicator	EOB Standard as of 12/01/2010	Recommended FY 2011-2012	Over/Under EOB
Percentage of state adult offender population housed in local facilities	52.6%	51.2%	(1.4%)
Average number of adult offenders housed per day in local facilities	17,246	15,651	(1,595)
Average number of offenders in transitional work programs per day	3,670	3,670	0

### 20\_451 – Local Housing of State Adult Offenders

## 20\_452 — Local Housing of State Juvenile Offenders

The goal of the Local Housing of Juvenile Offenders Program is to partner with parish and local detention facilities for housing juvenile offenders committed to the state's custody and awaiting transfer to Youth Services' physical custody.

Means of Financing & Table of Organization	Existing Operating Budget as of 12/1/10	Recommended FY 2011-2012	Over/Under EOB
General Fund (Direct)	\$6,714,321	\$6,512,891	(\$201,430)
Total Interagency Transfers	0	0	0
Fees and Self-generated Revenues	0	0	0
Statutory Dedications	0	0	0
Interim Emergency Board	0	0	0
Federal Funds	0	0	0
Total	\$6,714,321	\$6,512,891	(\$201,430)
Т. О.	0	0	0

Comparison	of Budgeted to	Total I	Recommended
Comparison	of Buugeteu to	Total I	xeconnienaeu

### 20\_901 — Sales Tax Dedications

Pursuant to State law, a percentage of hotel/motel sales taxes collected in the various parishes and cities is distributed to the parishes and cities for the following purposes: economic development, tourism, infrastructure improvements, and other local endeavors.

Means of Financing & Table of Organization	Existing Operating Budget as of 12/1/10	Recommended FY 2011-2012	Over/Under EOB
General Fund (Direct)	\$0	\$0	\$0
Total Interagency Transfers	0	0	0
Fees and Self-generated Revenues	0	0	0
Statutory Dedications	40,355,236	38,191,341	(2,163,895)
Interim Emergency Board	0	0	0
Federal Funds	0	0	0
Total	\$40,355,236	\$38,191,341	(\$2,163,895)
T. O.	0	0	0

### 20\_903 — Parish Transportation

The Transportation Trust Fund, pursuant to State Statute and the State Constitution, provides funding for the following parish transportation programs: Parish Road Program, Mass Transit Program, Off-system Roads and Bridges Match Program.

Means of Financing & Table of Organization	Existing Operating Budget as of 12/1/10	Recommended FY 2011-2012	Over/Under EOB
General Fund (Direct)	\$0	\$0	\$0
Total Interagency Transfers	0	0	0
Fees and Self-generated Revenues	0	0	0
Statutory Dedications	46,400,000	46,400,000	0
Interim Emergency Board	0	0	0
Federal Funds	0	0	0
Total	\$46,400,000	\$46,400,000	\$0
Т. О.	0	0	0

Comparison	of Budgeted to	Total	Recommended
Comparison	of Duugeteu te	10141	Recommended

### 20\_905 — Interim Emergency Board

The Interim Emergency Board provides funding for emergency events or occurrences not reasonably anticipated by the legislature by determining whether such an emergency exists. This can be determined by obtaining the written consent of two-thirds of the members of each house of the legislature and appropriating from the State General Fund or borrowing on the full faith and credit of the State to meet the emergency, all within constitutional and statutory limitations.

Comparison	of Budgeted to	Total F	Recommended
------------	----------------	---------	-------------

Means of Financing & Table of Organization	Existing Operating Budget as of 12/1/10	Recommended FY 2011-2012	Over/Under EOB
General Fund (Direct)	\$0	\$0	\$0
Total Interagency Transfers	0	0	0
Fees and Self-generated Revenues	0	0	0
Statutory Dedications	40,548	40,339	(209)
Interim Emergency Board	0	0	0
Federal Funds	0	0	0
Total	\$40,548	\$40,339	(\$209)
Т. О.	0	0	0

## 20\_906 — District Attorneys & Assistant District Attorney

The District Attorneys and Assistant District Attorneys Program provides state funding for 42 district attorneys, 579 assistant district attorneys and 63 victims assistance coordinators. State statute provides an annual state salary of \$50,000 per district attorney, \$45,000 per assistant district attorney and \$30,000 per victims assistance coordinator.

Means of Financing & Table of Organization	Existing Operating Budget as of 12/1/10	Recommended FY 2011-2012	Over/Under EOB
General Fund (Direct)	\$24,991,218	\$27,738,246	\$2,747,028
Total Interagency Transfers	0	0	0
Fees and Self-generated Revenues	0	0	0
Statutory Dedications	5,450,000	5,450,000	0
Interim Emergency Board	0	0	0
Federal Funds	0	0	0
Total	\$30,441,218	\$33,188,246	\$2,747,028
Т. О.	0	0	0

Comparison	of Budgeted to	Total Recommended
------------	----------------	-------------------

## 20\_923 — Corrections Debt Service

The Corrections Debt Service Program provides for the principal and interest payments for Louisiana Correctional Facilities Corporation Lease Revenue Bonds used for construction and purchase of state correctional facilities.

Means of Financing & Table of Organization	Existing Operating Budget as of 12/1/10	Recommended FY 2011-2012	Over/Under EOB
General Fund (Direct)	\$2,509,350	\$2,499,875	(\$9,475)
Total Interagency Transfers	0	0	0
Fees and Self-generated Revenues	0	0	0
Statutory Dedications	0	0	0
Interim Emergency Board	0	0	0
Federal Funds	0	0	0
Total	\$2,509,350	\$2,499,875	(\$9,475)
Т. О.	0	0	0

Comparison	of Budgeted t	o Total I	Recommended
------------	---------------	-----------	-------------

#### BUDGET HIGHLIGHTS:

- Corrections Debt Service provides for the scheduled annual payments for the bonds used to purchase the Steve Hoyle Rehabilitation Center in Tallulah in 2007.
- The original balance owed on the bonds was \$30.5 million. As of June 30, 2011, the balance owed is \$22.5 million. The final scheduled payment will occur in FY 2019-2020.

## 20\_924 — Video Draw Poker - Local Government Aid

Pursuant to State statute, this program provides for the distribution of dedicated Video Draw Poker proceeds to local governmental entities in which devices are operated based on a portion of fees/fines/penalties collected to the total collections statewide. The funds are used for enforcement of the statute and public safety.

Means of Financing & Table of Organization	Existing Operating Budget as of 12/1/10	Recommended FY 2011-2012	Over/Under EOB
General Fund (Direct)	\$0	\$0	\$0
Total Interagency Transfers	0	0	0
Fees and Self-generated Revenues	0	0	0
Statutory Dedications	42,607,500	43,454,125	846,625
Interim Emergency Board	0	0	0
Federal Funds	0	0	0
Total	\$42,607,500	\$43,454,125	\$846,625
Т. О.	0	0	0

#### BUDGET HIGHLIGHTS:

• The FY 2011-2012 funding level for this state aid to local entities reflects the official estimate of the Revenue Estimating Conference.

## 20\_930 — Higher Education - Debt Service and Maintenance

Payments for indebtedness, equipment leases, and maintenance reserves for Louisiana public postsecondary education.

Means of Financing & Table of Organization	Existing Operating Budget as of 12/1/10	Recommended FY 2011-2012	Over/Under EOB
General Fund (Direct)	\$37,211,685	\$32,523,065	(\$4,688,620)
Total Interagency Transfers	0	0	0
Fees and Self-generated Revenues	0	0	0
Statutory Dedications	600,000	450,000	(150,000)
Interim Emergency Board	0	0	0
Federal Funds	0	0	0
Total	\$37,811,685	\$32,973,065	(\$4,838,620)
Т. О.	0	0	0

Comparison of Budgeted to	Total Recommended
---------------------------	-------------------

#### **BUDGET HIGHLIGHTS:**

- Higher Education Debt Service and Maintenance includes the following:
  - \$17.3 million in State General Fund for the Louisiana Community and Technical Colleges System for debt service payments for various capital outlay projects as specified in Act 391 of the 2007 Regular Session of the Louisiana Legislature.
  - \$3.9 million in State General Fund for debt service and maintenance payments at Louisiana Delta Community College.
  - \$11.4 million in State General Fund for debt service and maintenance payments at Baton Rouge Community College, Bossier Parish Community College, and South Louisiana Community College.
  - \$450,000 in Statutory Dedications from the Calcasieu Parish Higher Education Improvement Fund for debt service and maintenance payments at McNeese State University.

## 20\_931 — LED Debt Service/State Commitments

Louisiana Economic Development Debt Service and State Commitments provides for the scheduled annual payments due for bonds and state project commitments.

Means of Financing & Table of Organization	Existing Operating Budget as of 12/1/10	Recommended FY 2011-2012	Over/Under EOB
General Fund (Direct)	\$0	\$13,364,127	\$13,364,127
Total Interagency Transfers	0	0	0
Fees and Self-generated Revenues	0	0	0
Statutory Dedications	0	2,254,006	2,254,006
Interim Emergency Board	0	0	0
Federal Funds	0	0	0
Total	\$0	\$15,618,133	\$15,618,133
Т. О.	0	0	0

Commention	of Decidents of the	Tatal Dagamun and d
Comparison	of Budgeled to	Total Recommended

### 20\_932 — Two Percent Fire Insurance Fund

Pursuant to State statute, this state aid is distributed to local governmental entities to aid in fire protection. A fee is assessed on fire insurance premiums and remitted to entities on a per capita basis.

Means of Financing & Table of Organization	Existing Operating Budget as of 12/1/10	Recommended FY 2011-2012	Over/Under EOB
General Fund (Direct)	\$0	\$0	\$0
Total Interagency Transfers	0	0	0
Fees and Self-generated Revenues	0	0	0
Statutory Dedications	16,570,000	16,766,798	196,798
Interim Emergency Board	0	0	0
Federal Funds	0	0	0
Total	\$16,570,000	\$16,766,798	\$196,798
Т. О.	0	0	0

Comparison of Budgeted to Total Recommended	Comparison	of Budgeted	to Total	Recommended
---------------------------------------------	------------	-------------	----------	-------------

#### **BUDGET HIGHLIGHTS:**

• The FY 2011-2012 funding level for this state aid to local entities reflects the official estimate of the Revenue Estimating Conference.

### 20\_933 — Governors Conferences and Interstate Compacts

Governor's Conferences and Interstate Compacts provides for the payment of annual membership dues to national organizations of which the State is a participating member. The State is a participating member of the following associations: Southern Growth Policy Board, National Association of State Budget Officers, Southern Governors' Association, National Governors' Association, Education Commission of the States, Southern Technology Council, Delta Regional Authority, and the Council of State Governments National Office.

Means of Financing & Table of Organization	Existing Operating Budget as of 12/1/10	Recommended FY 2011-2012	Over/Under EOB
General Fund (Direct)	\$525,935	\$514,357	(\$11,578)
Total Interagency Transfers	0	0	0
Fees and Self-generated Revenues	0	0	0
Statutory Dedications	0	0	0
Interim Emergency Board	0	0	0
Federal Funds	0	0	0
Total	\$525,935	\$514,357	(\$11,578)
Т. О.	0	0	0

Comparison of Budgeted to	Total Recommended
---------------------------	-------------------

## 20\_939 — Prepaid Wireless Tele 911 Svc

Provides for the remittance of fees imposed upon the consumer who purchases a prepaid wireless telecommunication service to local 911 communication districts.

Means of Financing & Table of Organization	Existing Operating Budget as of 12/1/10	Recommended FY 2011-2012	Over/Under EOB
General Fund (Direct)	\$0	\$0	\$0
Total Interagency Transfers	0	0	0
Fees and Self-generated Revenues	4,000,000	4,000,000	0
Statutory Dedications	0	0	0
Interim Emergency Board	0	0	0
Federal Funds	0	0	0
Total	\$4,000,000	\$4,000,000	\$0
T. O.	0	0	0

Comparison of	of Budgeted to	Total Recommended
---------------	----------------	-------------------

## 20\_940 — Emergency Medical Services-Parishes & Municip

The Emergency Medical Services program was created during the 1992 Regular Session. This program provides funding for emergency medical services and public safety needs to parishes and municipalities. \$4.50 of the \$10.00 driver's license reinstatement fee is distributed to the governing authority of the parish or municipality of origin to be used for the governing authority's emergency medical services and public safety needs.

Means of Financing & Table of Organization	Existing Operating Budget as of 12/1/10	Recommended FY 2011-2012	Over/Under EOB
General Fund (Direct)	\$0	\$0	\$0
Total Interagency Transfers	0	0	0
Fees and Self-generated Revenues	150,000	150,000	0
Statutory Dedications	0	0	0
Interim Emergency Board	0	0	0
Federal Funds	0	0	0
Total	\$150,000	\$150,000	\$0
Т. О.	0	0	0

Comparison of Budgeted to Total Recommended

### 20\_941 — Agriculture and Forestry - Pass Through Funds

Means of Financing & Table of Organization	Existing Operating Budget as of 12/1/10	Recommended FY 2011-2012	Over/Under EOB
General Fund (Direct)	\$1,850,000	\$1,747,308	(\$102,692)
Total Interagency Transfers	202,090	202,090	0
Fees and Self-generated Revenues	0	0	0
Statutory Dedications	2,637,216	1,936,976	(700,240)
Interim Emergency Board	0	0	0
Federal Funds	3,901,260	3,901,260	0
Total	\$8,590,566	\$7,787,634	(\$802,932)
Т. О.	0	0	0

Comparison of Budgeted to Total Recommended

#### BUDGET HIGHLIGHTS:

• The FY 2011-2012 budget provides for \$7.78 million in pass-through funds for the Department of Agriculture and Forestry including the Temporary Emergency Food Assistance Program, Specialty Crop Block Grant Program, Forestry Productivity Program, and Soil and Water Conservation Districts.

## 20\_945 — State Aid to Local Government Entities

This program provides special state direct aid to specific local entities for various local initiatives.

Means of Financing & Table of Organization	Existing Operating Budget as of 12/1/10	Recommended FY 2011-2012	Over/Under EOB
General Fund (Direct)	\$1,075,300	\$0	(\$1,075,300)
Total Interagency Transfers	0	0	0
Fees and Self-generated Revenues	0	1,773,367	1,773,367
Statutory Dedications	20,820,166	7,749,275	(13,070,891)
Interim Emergency Board	0	0	0
Federal Funds	0	0	0
Total	\$21,895,466	\$9,522,642	(\$12,372,824)
T. O.	0	0	0

Comparison of Budgeted to Total Recommended

#### BUDGET HIGHLIGHTS:

- FY 2011-2012 funding is provided to statutorily dedicated entities at the estimated level of revenue receipts generated in FY 2011-2012.
- Special Legislative Projects appropriated in FY 2010-2011 were non-recurred in this budget unit. These projects totaled \$12.9 million.
- \$1.8 million in Fees and Self-generated Revenue is provided for awards that are sent to the Louisiana Thoroughbred and Quarter Horse Breeders Associations for payment to breeders.
- \$1.0 million reduction in State General Fund is due to non-recurring carry-forwards.

## 20\_950 — Judgments

Special Acts for Appropriations by the Legislature.

Means of Financing & Table of Organization	Existing Operating Budget as of 12/1/10	Recommended FY 2011-2012	Over/Under EOB
General Fund (Direct)	\$19,552,289	\$0	(\$19,552,289)
Total Interagency Transfers	0	0	0
Fees and Self-generated Revenues	0	0	0
Statutory Dedications	0	0	0
Interim Emergency Board	0	0	0
Federal Funds	0	0	0
Total	\$19,552,289	\$0	(\$19,552,289)
Т. О.	0	0	0

Comparison	of Budgeted	to Total	Recommended
companioon	or Duagette	10 10141	neeconniciaca

## 20\_966 — Supplemental Pay to Law Enforcement Personnel

Supplemental Pay to Law Enforcement Personnel was established to provide additional compensation for local municipal police officers, deputy sheriffs, firefighters, constables, and justices of the peace. To qualify for state supplemental pay, municipal police officers, deputy sheriffs, and firefighters must be Police Officer Standard Training (P.O.S.T) certified and have one year of service.

Means of Financing & Table of Organization	Existing Operating Budget as of 12/1/10	Recommended FY 2011-2012	Over/Under EOB
General Fund (Direct)	\$127,694,161	\$128,383,919	\$689,758
Total Interagency Transfers	0	0	0
Fees and Self-generated Revenues	0	0	0
Statutory Dedications	0	0	0
Interim Emergency Board	0	0	0
Federal Funds	0	0	0
Total	\$127,694,161	\$128,383,919	\$689,758
Т. О.	0	0	0

#### **BUDGET HIGHLIGHTS:**

• The Executive Budget for FY 2011-2012 includes an additional \$689,000 for Supplemental Pay to Law Enforcement Personnel due to Act 664 of the 2008 Regular Legislative Session, which increased supplemental pay from \$425 to \$500 per month, effective July 01, 2009. Of this amount, \$662,000 will go to Deputy Sheriffs, and \$22,000 to the Municipal Police Officers.

### 20\_977 — DOA - Debt Service and Maintenance

The Division of Administration - Debt Service and Maintenance is responsible for the payment of bonded indebtedness and operating and maintenance cost for buildings acquired and/or constructed by the Louisiana Office Facilities Corporation (LOFC). The LOFC is a nonprofit corporation which finances, through the issuance of revenue bonds, the acquisition or construction of public facilities for lease to the State. This budget unit is also responsible for making debt service payments related to a cooperative endeavor agreement between the State of Louisiana-Division of Administration and the New Orleans Water and Sewer Board as well as debt service payments to Federal City and the Department of Environmental Quality (DEQ) Lab.

Means of Financing & Table of Organization	Existing Operating Budget as of 12/1/10	Recommended FY 2011-2012	Over/Under EOB
General Fund (Direct)	\$27,625,948	\$27,625,948	\$0
Total Interagency Transfers	51,851,924	51,851,924	0
Fees and Self-generated Revenues	138,034	138,034	0
Statutory Dedications	0	0	0
Interim Emergency Board	0	0	0
Federal Funds	0	0	0
Total	\$79,615,906	\$79,615,906	\$0
Т. О.	0	0	0

Comparison	of Budgeted to	Total Recommended

### 20\_XXX — Funds

The expenditures reflected in this program are associated with transfers to the following funds: Indigent Parent Representation Program, Louisiana Public Defender, Louisiana Interoperability Communications, Self-Insurance, and Academic Improvement funds. From these fund deposits, appropriations are made to specific state agencies overseeing their expenditures.

Means of Financing & Table of Organization	Existing Operating Budget as of 12/1/10	Recommended FY 2011-2012	Over/Under EOB
General Fund (Direct)	\$64,463,940	\$64,783,886	\$319,946
Total Interagency Transfers	0	0	0
Fees and Self-generated Revenues	1,920,171	0	(1,920,171)
Statutory Dedications	0	0	0
Interim Emergency Board	0	0	0
Federal Funds	0	0	0
Total	\$66,384,111	\$64,783,886	(\$1,600,225)
Т. О.	0	0	0

Comparison of Budgeted to Total Recommended

#### **BUDGET HIGHLIGHTS:**

- Fund deposits for FY 2011-2012 include the following:
  - \$31.68 million for the Louisiana Public Defender Fund
  - \$13.29 million for the Self-Insurance Fund
  - \$9.47 million for the Academic Improvement Fund
  - \$9.13 million to the Louisiana Interoperability Communications Fund
  - \$1.22 million to the Louisiana Indigent Parent Representation Program Fund

# SCHEDULE 21 - ANCILLARY APPROPRIATIONS

Schedule 21 - Ancillary Appropriations includes 13 budget units: Donald J. Thibodaux Training Academy,Central Regional Laundry,Office of Group Benefits,Office of Risk Management,Administrative Services,Louisiana Property Assistance,Federal Property Assistance,Office of Telecommunications Management,Public Safety Services Cafeteria,Prison Enterprises,Office of Aircraft Services,Clean Water State Revolving Fund, and Safe Drinking Water Revolving Loan Fund.

### Ancillary Appropriations

Means of Financing & Table of Organization	Existing Operating Budget as of 12/1/10	Recommended FY 2011-2012	Over/Under EOB
General Fund (Direct)	\$754,500	\$0	(\$754,500)
Total Interagency Transfers	294,484,722	292,957,150	(1,527,572)
Fees and Self-generated Revenues	1,203,883,167	1,282,276,325	78,393,158
Statutory Dedications	107,081,400	88,000,000	(19,081,400)
Interim Emergency Board	0	0	0
Federal Funds	22,251,700	31,500,000	9,248,300
Total	\$1,628,455,489	\$1,694,733,475	\$66,277,986
Т. О.	769	596	(173)

# 21\_790 — Donald J. Thibodaux Training Academy

The Donald J. Thibodaux Training Academy is an ancillary agency in the Department of Public Safety and Corrections, Public Safety Services and Office of the State Police. The Donald J. Thibodaux Training Academy was instituted to provide a training school for Public Safety and other employees of the state. In addition to the mandated training requirements and to fulfill the requirements of Acts 10 and 19 of 1988, as well as Louisiana Revised Statutes 40:1375, 42:1264, the academy has entered into, or is presently developing revenue producing programs on a contractual basis.

Means of Financing & Table of Organization	Existing Operating Budget as of 12/1/10	Recommended FY 2011-2012	Over/Under EOB
General Fund (Direct)	\$0	\$0	\$0
Total Interagency Transfers	2,396,407	3,027,255	630,848
Fees and Self-generated Revenues	3,779,250	4,414,381	635,131
Statutory Dedications	0	0	0
Interim Emergency Board	0	0	0
Federal Funds	0	0	0
Total	\$6,175,657	\$7,441,636	\$1,265,979
Т. О.	36	39	3

#### Comparison of Budgeted to Total Recommended

### BUDGET HIGHLIGHTS:

- The Donald J. Thibodeaux Training Academy will absorb Public Safety Services Cafeteria. Currently, both agencies serve many of the same customers and are under the same span of control. Combining the two will allow greater flexibility in assigning staff, managing operations, and handling financial matters.
- The Office of State Police (LSP) and the Department of Wildlife and Fisheries (LDWF) are conducting biannual in-service training activities for LSP Troops and LDWF Regions. Consolidated in-service training will allow each agency to utilize joint training locations and instructors, which will increase the overall efficiency of training efforts, minimize officer down time, and maximize public safety services.

### PERFORMANCE INDICATORS:

### 21\_790 – Donald J. Thibodaux Training Academy

Performance Indicator	EOB Standard as of 12/01/10	Recommended FY 2011-2012	Over/Under EOB
Number of in-service courses delivered	60	25	(35)
Percentage of commissioned officers attending in-service courses	95%	95%	0%
Number of commissioned officers attending in-service courses	1189	1059	(130)

## 21\_796 — Central Regional Laundry

Central Regional Laundry is located in Pineville, Louisiana, and provides efficient and effective laundry services to various state agencies in order to minimize the laundry costs to each agency. Central Regional Laundry serves Central Louisiana State Hospital, Red River Treatment Center, and Pinecrest Developmental Center.

Means of Financing & Table of Organization	Existing Operating Budget as of 12/1/10	Recommended FY 2011-2012	Over/Under EOB
General Fund (Direct)	\$0	\$0	\$0
Total Interagency Transfers	869,258	853,920	(15,338)
Fees and Self-generated Revenues	0	0	0
Statutory Dedications	0	0	0
Interim Emergency Board	0	0	0
Federal Funds	0	0	0
Total	\$869,258	\$853,920	(\$15,338)
Т. О.	10	10	0

Comparison	of Budgeted to	Total Recommen	ded
Comparison	of Dudgeted to	Total Recomment	ucu

# 21\_800 — Office of Group Benefits

The Group Benefits program is funded with Fees and Self-generated Revenues from state agencies who participate in the Group Insurance program and premiums are collected from plan members and employees, as well as earnings of program funds. The Office of Group Benefits provides the opportunity for eligible individuals to avail themselves of group accident and health benefits and group life insurance geared to the needs of the plan members. A Board of Trustees administers this program and provides direction in developing cost containment features so that an affordable group program may be available to its plan members.

Means of Financing & Table of Organization	Existing Operating Budget as of 12/1/10	Recommended FY 2011-2012	Over/Under EOB
General Fund (Direct)	\$0	\$0	\$0
Total Interagency Transfers	391,249	412,903	21,654
Fees and Self-generated Revenues	1,163,340,882	1,239,972,573	76,631,691
Statutory Dedications	0	0	0
Interim Emergency Board	0	0	0
Federal Funds	0	31,500,000	31,500,000
Total	\$1,163,732,131	\$1,271,885,476	\$108,153,345
Т. О.	327	178	(149)

#### Comparison of Budgeted to Total Recommended

### **BUDGET HIGHLIGHTS:**

- The FY 2011-2012 Executive Budget level of funding is \$1.27 billion.
- Significant changes include:
  - An increase of \$115.92 million in Fees and Self-generated Revenues for claims expenditures resulting from the anticipated growth in claims cost.
  - A means of financing substitution decreasing Fees and Self-generated Revenues and increasing Federal funds in the amount of \$31.50 million for expenditures related to participation in the Employer Group Waiver Program, offered through the Center of Medicare & Medicaid Services for retirees enrolled in Medicare.
  - A decrease of \$10.16 million associated with the reduction of 149 T.O. FTEs.

### PERFORMANCE INDICATORS:

### 21-800 – Office of Group Benefits

Performance Indicator	EOB Standard as of 12/01/2010	Recommended FY 2011-2012	Over/Under EOB
Maintaining administrative costs of the PPO Plan at a level below the industry standard of $7\%$	2.9%	2.9%	0%
Dollar amount of claims processed annually	\$500,000,000	\$500,000,000	0
Number of group health and accident claims processed annually	7,000,000	7,000,000	0

## 21\_804 — Office of Risk Management

The mission of the Office of Risk Management is to develop, direct, achieve and administer a cost effective, comprehensive risk management program to preserve and protect the assets of the State of Louisiana for all agencies, boards and commissions of the State of Louisiana and for any other entity for which the state has an equity interest.

Means of Financing & Table of Organization	Existing Operating Budget as of 12/1/10	Recommended FY 2011-2012	Over/Under EOB
General Fund (Direct)	\$754,500	\$0	(\$754,500)
Total Interagency Transfers	199,089,666	198,714,850	(374,816)
Fees and Self-generated Revenues	14,602,545	16,194,312	1,591,767
Statutory Dedications	10,000,000	2,000,000	(8,000,000)
Interim Emergency Board	0	0	0
Federal Funds	0	0	0
Total	\$224,446,711	\$216,909,162	(\$7,537,549)
Т. О.	127	92	(35)

Comparison of Budgeted to Total Recommended

#### **BUDGET HIGHLIGHTS:**

- The FY 2011-2012 Executive Budget level of funding is \$216.91 million, a 3.36% decrease from the FY 2010-2011 Existing Operating Budget (EOB).
  - Authorized (Appropriated) Table of Organization Full Time Equivalents (T.O. FTEs) is 92, a decrease of 35 T.O. FTEs from EOB.
- Significant changes include:
  - An \$8.00 million decrease in Statutory Dedications Future Medical Care Fund to align budget authority with historic expenditures.
  - A \$1.59 million increase in Fees and Self-generated Revenues (via the Self-insurance Fund) to provide for benefits paid to surviving dependents of police and firefighters who died while performing their duties. Total funding for these benefits is \$2.95 million.
  - A \$754,500 decrease in State General Fund for non-recurred one-time appropriations to fund an annuity to pay Bradley J. Hymel, in conjunction with a consent judgment in the suit entitled "Danny J. Percle v. the State of Louisiana through the Department of Transportation and Development, State Farm Mutual Automobile Insurance Company and Bradley J. Hymel", bearing Number 32493, Division "C", on the docket of the Twenty-Third Judicial District Court, Parish of St. James, State of Louisiana, as directed by Act 11 Section 19.H.(2) of the 2010 Regular Legislative Session.

#### PERFORMANCE INDICATORS:

#### 21\_804 – Office of Risk Management

Performance Indicator	EOB Standard as of 12/01/2010	Recommended FY 2011-2012	Over/Under EOB
Percentage of contracts reviewed within seven working days	90%	90%	0
Percentage of claims entered within three working days of receipt	50%	75%	25%
Percentage of agencies participating in the Loss Prevention Program audited and/or certified	100%	100%	0%

# 21\_805 — Administrative Services

Administrative Services provides design, printing, warehousing and distribution assistance and services to agencies within state government. Its mission is to provide innovative, high quality products and services to agency customers, enabling them to better serve the taxpayers of the state.

Means of Financing & Table of Organization	Existing Operating Budget as of 12/1/10	Recommended FY 2011-2012	Over/Under EOB
General Fund (Direct)	\$0	\$0	\$0
Total Interagency Transfers	7,726,613	8,141,421	414,808
Fees and Self-generated Revenues	19,010	19,010	0
Statutory Dedications	0	0	0
Interim Emergency Board	0	0	0
Federal Funds	0	0	0
Total	\$7,745,623	\$8,160,431	\$414,808
Т. О.	46	46	0

#### Comparison of Budgeted to Total Recommended

PERFORMANCE INDICATORS:

### 21\_805 – Administrative Services

Performance Indicator	EOB Standard as of 12/01/2010	Recommended FY 2011-2012	Over/Under EOB
Percentage of print orders completed accurately by requested due date	90%	90%	0%
Percent of Presorted First Class Mail Rejects	9.5%	9.5%	0%

### 21\_806 — Louisiana Property Assistance

The mission of Louisiana Property Assistance Agency (LPAA) is to provide for the accountability of the state's moveable property through the development and implementation of sound management practices.

Means of Financing & Table of Organization	Existing Operating Budget as of 12/1/10	Recommended FY 2011-2012	Over/Under EOB
General Fund (Direct)	\$0	\$0	\$0
Total Interagency Transfers	789,049	927,370	138,321
Fees and Self-generated Revenues	4,093,932	4,700,516	606,584
Statutory Dedications	0	0	0
Interim Emergency Board	0	0	0
Federal Funds	0	0	0
Total	\$4,882,981	\$5,627,886	\$744,905
Т. О.	41	41	0

Comparison	of Budgeted	to Total	Recommended

#### **BUDGET HIGHLIGHTS:**

- The FY 2011-2012 Executive Budget level of funding of \$5.63 million represents a 15.26% increase over the FY 2010-2011 Existing Operating Budget. This includes:
  - \$662,000 in major repairs expenditures, including \$92,000 to provide repairs, including the eradication of potholes and resurfacing to Brickyard Lane a private roadway that is owned by the Division of Administration; \$70,000 for repairs to the LPAA building for damages caused by a cracked slab and a sinking foundation; and \$500,000 to provide extensive repairs, including the replacement of damaged skylights and insulation, to the LPAA warehouse's roof.

### PERFORMANCE INDICATORS:

#### 21\_806 – Louisiana Property Assistance

Performance Indicator	EOB Standard as of 12/01/2010	Recommended FY 2011-2012	Over/Under EOB
Percentage of the State's moveable property accounts that are in compliance with the state property control rules and regulations	95%	95%	0%
Percentage of surplus property picked up within 45 days	95%	95%	0%

# 21\_807 — Federal Property Assistance

The mission of Federal Property Assistance is to assure the fair and equitable distribution of federal property allocated to Louisiana by the General Services Administration (GSA) to eligible Louisiana donees in accordance with Public Law 94-519.

Means of Financing & Table of Organization	Existing Operating Budget as of 12/1/10	Recommended FY 2011-2012	Over/Under EOB
General Fund (Direct)	\$0	\$0	\$0
Total Interagency Transfers	1,288,877	1,299,072	10,195
Fees and Self-generated Revenues	3,363,853	3,389,696	25,843
Statutory Dedications	0	0	0
Interim Emergency Board	0	0	0
Federal Funds	0	0	0
Total	\$4,652,730	\$4,688,768	\$36,038
Т. О.	12	12	0

### PERFORMANCE INDICATORS:

### 21\_807 – Federal Property Assistance

Performance Indicator	EOB Standard as of 12/01/2010	Recommended FY 2011-2012	Over/Under EOB
Percentage of allocated federal surplus property donated	60%	60%	0%

## 21\_808 — Office of Telecommunications Management

The mission of the Office of Telecommunications Management is to provide cost-effective telecommunications services that satisfy the needs of approved governmental units of the State of Louisiana through the promotion, management, and support of telecommunications products and technologies.

Means of Financing & Table of Organization	Existing Operating Budget as of 12/1/10	Recommended FY 2011-2012	Over/Under EOB
General Fund (Direct)	\$0	\$0	\$0
Total Interagency Transfers	54,635,509	53,030,489	(1,605,020)
Fees and Self-generated Revenues	3,304,610	2,269,010	(1,035,600)
Statutory Dedications	0	0	0
Interim Emergency Board	0	0	0
Federal Funds	0	0	0
Total	\$57,940,119	\$55,299,499	(\$2,640,620)
Т. О.	90	79	(11)

Comparison	of Budgeted	to Total	Recommended
Comparison	of Duugeteu	10 10111	recommended

#### BUDGET HIGHLIGHTS:

- The FY 2011-2012 Executive Budget level of funding is \$55.30 million, a 4.56% decrease from the FY 2010-2011 Existing Operating Budget (EOB).
  - Authorized (Appropriated) Table of Organization Full Time Equivalents (T.O. FTEs) is 79, a decrease of 11 T.O. FTEs from EOB.
- Significant changes include:
  - A \$1.51 million decrease in Interagency Transfers, as the agency will no longer manage Blackberry services.
  - A \$728,700 decrease in Interagency Transfers for third-party Louisiana Equipment Acquisition Fund (LEAF) financing costs, as financed expenditures from Bellsouth Communications have been paid.
  - A \$644,300 decrease in total means of financing and 11 T.O. FTE positions.

PERFORMANCE INDICATORS:

#### 21\_808 – Office of Telecommunications Management

Performance Indicator	EOB Standard as of 12/01/2010	Recommended FY 2011-2012	Over/Under EOB
OTM commercial long distance rate as a percent of generally available AT&T commercial long distance rate	52%	52%	0%
OTM basic class standard dial tone service rate as a percent of the generally available commercial Centrex rate	67%	62%	(5%)
Service order interval for standard dial tone line/basic class service (in days)	4	3	(1)

# 21\_810 — Public Safety Services Cafeteria

Public Safety Services Cafeteria is an ancillary agency in the Department of Public Safety and Corrections, Public Safety Services. The mission of the Public Safety Services Cafeteria is to deliver goods and services to a variety of customers, such as the Anti-Terrorism Program, Troopers, Cadets, state departments, private agencies, employees and the general public and to promote the use of these services.

Means of Financing & Table of Organization	Existing Operating Budget as of 12/1/10	Recommended FY 2011-2012	Over/Under EOB
General Fund (Direct)	\$0	\$0	\$0
Total Interagency Transfers	660,679	0	(660,679)
Fees and Self-generated Revenues	808,080	0	(808,080)
Statutory Dedications	0	0	0
Interim Emergency Board	0	0	0
Federal Funds	0	0	0
Total	\$1,468,759	\$0	(\$1,468,759)
Т. О.	5	0	(5)

#### Comparison of Budgeted to Total Recommended

The Public Safety Services Cafeteria will be transferred to The Donald J. Thibodeaux Training Academy. Currently, both agencies serve many of the same customers and are under the same span of control. Combining the two will allow greater flexibility in assigning staff, managing operations, and handling financial matters.

## 21\_811 — Prison Enterprises

Prison Enterprises utilizes the resources of the Department of Corrections in the production of food, fiber and other necessary items used by the inmates in order to lower the cost of incarceration; to provide products and services to state agencies and agencies of parishes, municipalities and other political subdivisions; and to provide work opportunities for inmates.

	Existing Operating Budget	Recommended	0 (V 1 D0D
Means of Financing & Table of Organization	as of 12/1/10	FY 2011-2012	Over/Under EOB
General Fund (Direct)	\$0	\$0	\$0
Total Interagency Transfers	24,840,443	24,591,656	(248,787)
Fees and Self-generated Revenues	10,511,237	11,257,059	745,822
Statutory Dedications	0	0	0
Interim Emergency Board	0	0	0
Federal Funds	0	0	0
Total	\$35,351,680	\$35,848,715	\$497,035
Т. О.	72	96	24

Comparison of Budgeted to Total Recommended

#### BUDGET HIGHLIGHTS:

- Prison Enterprises provides goods and services to reduce the cost of incarceration and provide savings to state and local government.
  - License plates are manufactured for the Louisiana Office of Motor Vehicles.
  - Janitorial services are provided for state office buildings.
  - Agricultural products, metal beds and lockers, office furniture, garments, and soap products are produced for sale to state and local correctional facilities at reduced cost.
  - Books, music CDs, and educational materials are made available to offenders for purchase.

PERFORMANCE INDICATORS:

### 21\_811 – Prison Enterprises

Performance Indicator	EOB Standard as of 12/01/2010	Recommended FY 2011-2012	Over/Under EOB
Percentage of customer complaints to orders delivered	1.0%	0.98%	(0.02%)
Percentage of orders damaged during delivery	0.5%	0.3%	(0.2%)
Percentage of orders delivered on or before promised delivery date	88.0%	89.8%	1.8%

# 21\_829 — Office of Aircraft Services

The mission of the Office of Aircraft Services is to manage the overall maintenance of flight operations and provide all needed and required support for safe, proper, and economic operation of the State's various aircraft. Flight Maintenance Operations ensures flight safety, maintains high safety standards while minimizing aircraft downtime for repairs, and provides high quality, efficient, and economical repair and fueling services for state-operated aircraft.

Means of Financing & Table of Organization	Existing Operating Budget as of 12/1/10	Recommended FY 2011-2012	Over/Under EOB
General Fund (Direct)	\$0	\$0	\$0
Total Interagency Transfers	1,796,972	1,958,214	161,242
Fees and Self-generated Revenues	59,768	59,768	0
Statutory Dedications	0	0	0
Interim Emergency Board	0	0	0
Federal Funds	0	0	0
Total	\$1,856,740	\$2,017,982	\$161,242
Т. О.	3	3	0

#### Comparison of Budgeted to Total Recommended

#### PERFORMANCE INDICATORS:

### 21\_829 – Office of Aircraft Services

Performance Indicator	EOB Standard as of 12/01/2010	Recommended FY 2011-2012	Over/Under EOB
Percentage of flights canceled due to unscheduled maintenance	10%	10%	0%
Number of flights cancelled due to unscheduled maintenance	0	0	0
Number of fixed wing aircraft maintained	24	23	(1)

## 21\_860 — Clean Water State Revolving Fund

The Clean Water State Revolving Fund helps individual citizens and local governments participate in environmental programs by assisting municipalities to finance and construct wastewater treatment works and drinking water facilities.

Means of Financing & Table of Organization	Existing Operating Budget as of 12/1/10	Recommended FY 2011-2012	Over/Under EOB
General Fund (Direct)	\$0	\$0	\$0
Total Interagency Transfers	0	0	0
Fees and Self-generated Revenues	0	0	0
Statutory Dedications	63,081,400	46,000,000	(17,081,400)
Interim Emergency Board	0	0	0
Federal Funds	0	0	0
Total	\$63,081,400	\$46,000,000	(\$17,081,400)
Т. О.	0	0	0

Comparison	of Budgeted to	Total Recommended	t
------------	----------------	-------------------	---

### BUDGET HIGHLIGHTS:

• The FY 2011-2012 level of funding reflects a decrease of approximately \$17 million due to a reduction in American Recovery and Reinvestment Act of 2009 (ARRA) funding.

#### PERFORMANCE INDICATORS:

#### 21\_860 - Clean Water State Revolving Fund

Performance Indicator	EOB Standard as of 12/01/10	Recommended FY 2011-2012	Over/Under EOB
Percent of loan applications and associated documents processed within 30 days of receipt	100%	100%	0%

# 21\_861 — Safe Drinking Water Revolving Loan Fund

Safe Drinking Water Revolving Loan Fund provides loans and other financial assistance to water systems for eligible Safe Drinking Water Projects. The capitalization of the fund is derived from federal grants for the purpose of providing loans and financial assistance.

Means of Financing & Table of Organization	Existing Operating Budget as of 12/1/10	Recommended FY 2011-2012	Over/Under EOB
General Fund (Direct)	\$0	\$0	\$0
Total Interagency Transfers	0	0	0
Fees and Self-generated Revenues	0	0	0
Statutory Dedications	34,000,000	40,000,000	6,000,000
Interim Emergency Board	0	0	0
Federal Funds	22,251,700	0	(22,251,700)
Total	\$56,251,700	\$40,000,000	(\$16,251,700)
Т. О.	0	0	0

Comparison of Budgeted to Total Recommended	Comparison	of Budgeted to	Total I	Recommended
---------------------------------------------	------------	----------------	---------	-------------

### BUDGET HIGHLIGHTS:

The Safe Drinking Water Revolving Loan Fund provides loans and other financial assistance to water systems for eligible Safe Drinking Water Projects. The capitalization of the fund is derived from federal grants for the purpose of providing loans and financial assistance.

• The FY 2011-2012 level of funding reflects a decrease of approximately \$16.3 million due to a non-recurrence of American Recovery and Reinvestment Act of 2009 (ARRA) funding received in FY 2010-2011.

### PERFORMANCE INDICATORS:

### 21\_861 – Safe Drinking Water Revolving Loan Fund

Performance Indicator	EOB Standard as	Recommended	Over/Under
	of 12/01/10	FY 2011-2012	EOB
Percent of loan applications and associated documents processed within 60 days of receipt	100%	100%	0%

# SCHEDULE 22 - NON-APPROPRIATED REQUIREMENTS

Schedule 22 - Non-Appropriated Requirements includes 6 budget units: Severance Tax Dedication,Parish Royalty Fund Payments,Highway Fund Number Two Motor Vehicle Tax,Interim Emergency Fund,Revenue Sharing - State, and General Obligation Debt Service.

### Non-Appropriated Requirements

Means of Financing & Table of Organization	Existing Operating Budget as of 12/1/10	Recommended FY 2011-2012	Over/Under EOB
General Fund (Direct)	\$426,991,041	\$414,625,631	(\$12,365,410)
Total Interagency Transfers	0	0	0
Fees and Self-generated Revenues	0	0	0
Statutory Dedications	96,900,000	103,400,000	6,500,000
Interim Emergency Board	0	0	0
Federal Funds	0	0	0
Total	\$523,891,041	\$518,025,631	(\$5,865,410)
Т. О.	0	0	0

#### **BUDGET HIGHLIGHTS:**

- Severance Tax Dedication, Parish Royalty Fund Payments, and Highway Fund Number Two Motor Vehicle Tax, reflects the current Revenue Estimating Conference's estimates for FY 2011-2012.
- The Interim Emergency Fund continues at a level to reflect significant federal expenditures that are tied to state emergencies and disaster recovery for FY 2011-2012. Interim Emergency Board funding is constitutionally set at 0.1% of state revenue for the prior fiscal year.
- Debt Service increased by \$7.8 million for FY 2011-2012 and is associated with a \$300 million bond issue assuming a straight 20-year level debt issue with a 5% cost factor.

### 22\_917 — Severance Tax Dedication

Means of Financing & Table of Organization	Existing Operating Budget as of 12/1/10	Recommended FY 2011-2012	Over/Under EOB
General Fund (Direct)	\$0	\$0	\$0
Total Interagency Transfers	0	0	0
Fees and Self-generated Revenues	0	0	0
Statutory Dedications	39,300,000	44,400,000	5,100,000
Interim Emergency Board	0	0	0
Federal Funds	0	0	0
Total	\$39,300,000	\$44,400,000	\$5,100,000
Т. О.	0	0	0

Comparison of Budgeted to Total Recommended

# 22\_918 — Parish Royalty Fund Payments

Means of Financing & Table of Organization	Existing Operating Budget as of 12/1/10	Recommended FY 2011-2012	Over/Under EOB
General Fund (Direct)	\$0	\$0	\$0
Total Interagency Transfers	0	0	0
Fees and Self-generated Revenues	0	0	0
Statutory Dedications	47,600,000	47,400,000	(200,000)
Interim Emergency Board	0	0	0
Federal Funds	0	0	0
Total	\$47,600,000	\$47,400,000	(\$200,000)
Т. О.	0	0	0

# 22\_919 — Highway Fund Number Two Motor Vehicle Tax

Means of Financing & Table of Organization	Existing Operating Budget as of 12/1/10	Recommended FY 2011-2012	Over/Under EOB
General Fund (Direct)	\$0	\$0	\$0
Total Interagency Transfers	0	0	0
Fees and Self-generated Revenues	0	0	0
Statutory Dedications	10,000,000	11,600,000	1,600,000
Interim Emergency Board	0	0	0
Federal Funds	0	0	0
Total	\$10,000,000	\$11,600,000	\$1,600,000
Т. О.	0	0	0

Comparison of Budgeted to Total Recommended

## 22\_920 — Interim Emergency Fund

Comparison of Budgeted to Total Recommended

Means of Financing & Table of Organization	Existing Operating Budget as of 12/1/10	Recommended FY 2011-2012	Over/Under EOB
General Fund (Direct)	\$24,882,639	\$4,651,624	(\$20,231,015)
Total Interagency Transfers	0	0	0
Fees and Self-generated Revenues	0	0	0
Statutory Dedications	0	0	0
Interim Emergency Board	0	0	0
Federal Funds	0	0	0
Total	\$24,882,639	\$4,651,624	(\$20,231,015)
T. O.	0	0	0

### 22\_921 — Revenue Sharing - State

Means of Financing & Table of Organization	Existing Operating Budget as of 12/1/10	Recommended FY 2011-2012	Over/Under EOB
General Fund (Direct)	\$90,000,000	\$90,000,000	\$0
Total Interagency Transfers	0	0	0
Fees and Self-generated Revenues	0	0	0
Statutory Dedications	0	0	0
Interim Emergency Board	0	0	0
Federal Funds	0	0	0
Total	\$90,000,000	\$90,000,000	\$0
Т. О.	0	0	0

# 22\_922 — General Obligation Debt Service

Means of Financing & Table of Organization	Existing Operating Budget as of 12/1/10	Recommended FY 2011-2012	Over/Under EOB
General Fund (Direct)	\$312,108,402	\$319,974,007	\$7,865,605
Total Interagency Transfers	0	0	0
Fees and Self-generated Revenues	0	0	0
Statutory Dedications	0	0	0
Interim Emergency Board	0	0	0
Federal Funds	0	0	0
Total	\$312,108,402	\$319,974,007	\$7,865,605
Т. О.	0	0	0

# SCHEDULE 23 - JUDICIAL EXPENSE

Schedule 23 - Judicial Expense includes 1 budget unit: Louisiana Judiciary.

### Judicial Expense

Comparison of Budgeted to Total Recommended			
Means of Financing & Table of Organization	Existing Operating Budget as of 12/1/10	Recommended FY 2011-2012	Over/Under EOB
General Fund (Direct)	\$134,362,434	\$134,362,434	\$0
Total Interagency Transfers	10,670,000	10,670,000	0
Fees and Self-generated Revenues	10,000	10,000	0
Statutory Dedications	9,325,904	9,325,904	0
Interim Emergency Board	0	0	0
Federal Funds	0	0	0
Total	\$154,368,338	\$154,368,338	\$0
Т. О.	0	0	0

Comparison of Budgeted to Total Recommended

# 23\_949 — Louisiana Judiciary

Means of Financing & Table of Organization	Existing Operating Budget as of 12/1/10	Recommended FY 2011-2012	Over/Under EOB
General Fund (Direct)	\$134,362,434	\$134,362,434	\$0
Total Interagency Transfers	10,670,000	10,670,000	0
Fees and Self-generated Revenues	10,000	10,000	0
Statutory Dedications	9,325,904	9,325,904	0
Interim Emergency Board	0	0	0
Federal Funds	0	0	0
Total	\$154,368,338	\$154,368,338	\$0
Т. О.	0	0	0



This page has been intentionally left blank.

# SCHEDULE 24 - LEGISLATIVE EXPENSE

Schedule 24 - Legislative Expense includes 6 budget units: House of Representatives,Senate,Legislative Auditor,Legislative Fiscal Office,Legislative Budgetary Control Council, and Louisiana State Law Institute.

### Legislative Expense

Means of Financing & Table of Organization	Existing Operating Budget as of 12/1/10	Recommended FY 2011-2012	Over/Under EOB
General Fund (Direct)	\$67,383,123	\$67,383,123	\$0
Total Interagency Transfers	0	0	0
Fees and Self-generated Revenues	21,419,566	21,419,566	0
Statutory Dedications	6,795,227	6,795,227	0
Interim Emergency Board	0	0	0
Federal Funds	0	0	0
Total	\$95,597,916	\$95,597,916	\$0
Т. О.	0	0	0

Comparison of Budgeted to Total Recommended

### 24\_951 — House of Representatives

Means of Financing & Table of Organization	Existing Operating Budget as of 12/1/10	Recommended FY 2011-2012	Over/Under EOB
General Fund (Direct)	\$27,607,568	\$27,607,568	\$0
Total Interagency Transfers	0	0	0
Fees and Self-generated Revenues	0	0	0
Statutory Dedications	0	0	0
Interim Emergency Board	0	0	0
Federal Funds	0	0	0
Total	\$27,607,568	\$27,607,568	\$0
Т. О.	0	0	0

# 24\_952 — Senate

Means of Financing & Table of Organization	Existing Operating Budget as of 12/1/10	Recommended FY 2011-2012	Over/Under EOB
General Fund (Direct)	\$18,841,703	\$18,841,703	\$0
Total Interagency Transfers	0	0	0
Fees and Self-generated Revenues	0	0	0
Statutory Dedications	0	0	0
Interim Emergency Board	0	0	0
Federal Funds	0	0	0
Total	\$18,841,703	\$18,841,703	\$0
T. O.	0	0	0

Comparison of Budgeted to Total Recommended

## 24\_954 — Legislative Auditor

Comparison of Budgeted to Total Recommended

Means of Financing & Table of Organization	Existing Operating Budget as of 12/1/10	Recommended FY 2011-2012	Over/Under EOB
General Fund (Direct)	\$9,314,823	\$9,314,823	\$0
Total Interagency Transfers	0	0	0
Fees and Self-generated Revenues	21,419,566	21,419,566	0
Statutory Dedications	0	0	0
Interim Emergency Board	0	0	0
Federal Funds	0	0	0
Total	\$30,734,389	\$30,734,389	\$0
T. O.	0	0	0

# 24\_955 — Legislative Fiscal Office

Means of Financing & Table of Organization	Existing Operating Budget as of 12/1/10	Recommended FY 2011-2012	Over/Under EOB
General Fund (Direct)	\$2,435,877	\$2,435,877	\$0
Total Interagency Transfers	0	0	0
Fees and Self-generated Revenues	0	0	0
Statutory Dedications	0	0	0
Interim Emergency Board	0	0	0
Federal Funds	0	0	0
Total	\$2,435,877	\$2,435,877	\$0
Т. О.	0	0	0

# 24\_960 — Legislative Budgetary Control Council

Comparison of Budgeted to Total Recommended

Means of Financing & Table of Organization	Existing Operating Budget as of 12/1/10	Recommended FY 2011-2012	Over/Under EOB
General Fund (Direct)	\$8,149,643	\$8,149,643	\$0
Total Interagency Transfers	0	0	0
Fees and Self-generated Revenues	0	0	0
Statutory Dedications	6,795,227	6,795,227	0
Interim Emergency Board	0	0	0
Federal Funds	0	0	0
Total	\$14,944,870	\$14,944,870	\$0
Т. О.	0	0	0

## 24\_962 — Louisiana State Law Institute

comparison of Daugeted to Total Recommended				
Means of Financing & Table of Organization	Existing Operating Budget as of 12/1/10	Recommended FY 2011-2012	Over/Under EOB	
General Fund (Direct)	\$1,033,509	\$1,033,509	\$0	
Total Interagency Transfers	0	0	0	
Fees and Self-generated Revenues	0	0	0	
Statutory Dedications	0	0	0	
Interim Emergency Board	0	0	0	
Federal Funds	0	0	0	
Total	\$1,033,509	\$1,033,509	\$0	

Т. О.

Comparison of Budgeted to Total Recommended

0

0

0



This page has been intentionally left blank.

# SCHEDULE 25 - SPECIAL ACTS EXPENSE

Schedule 25 - Special Acts Expense includes 1 budget unit: Special Acts / Judgments.

### Special Acts Expense

Means of Financing & Table of Organization	Existing Operating Budget as of 12/1/10	Recommended FY 2011-2012	Over/Under EOB	
General Fund (Direct)	\$0	\$0	\$0	
Total Interagency Transfers	0	0	0	
Fees and Self-generated Revenues	0	0	0	
Statutory Dedications	0	0	0	
Interim Emergency Board	0	0	0	
Federal Funds	0	0	0	
Total	\$0	\$0	\$0	
Т. О.	0	0	0	



This page has been intentionally left blank.

# SCHEDULE 26 - CAPITAL OUTLAY

Schedule 26 - Capital Outlay includes 2 budget units: Facility Planning and Control, and DOTD-Capital Outlay/Non-State.

### Capital Outlay

Means of Financing & Table of Organization	Existing Operating Budget as of 12/1/10	Recommended FY 2011-2012	Over/Under EOB
General Fund (Direct)	\$0	\$0	\$0
Total Interagency Transfers	54,222,455	54,177,455	(45,000)
Fees and Self-generated Revenues	27,263,000	27,263,000	0
Statutory Dedications	832,015,575	817,120,035	(14,895,540)
Interim Emergency Board	40,000	0	(40,000)
Federal Funds	31,481,351	31,395,221	(86,130)
Total	\$945,022,381	\$929,955,711	(\$15,066,670)
Т. О.	0	0	0

Comparison of Budgeted to Total Recommended

# 26\_115 — Facility Planning and Control

The Facility Planning and Control Capital Outlay Budget represents funding for the construction or renovation of state or local public facilities or infrastructure.

Comparison	of Budgeted to	Total	Recommended
------------	----------------	-------	-------------

Means of Financing & Table of Organization	Existing Operating Budget as of 12/1/10	Recommended FY 2011-2012	Over/Under EOB
General Fund (Direct)	\$0	\$0	\$0
Total Interagency Transfers	45,000	0	(45,000)
Fees and Self-generated Revenues	6,663,000	6,663,000	0
Statutory Dedications	22,269,600	7,374,060	(14,895,540)
Interim Emergency Board	40,000	0	(40,000)
Federal Funds	26,231,351	26,145,221	(86,130)
Total	\$55,248,951	\$40,182,281	(\$15,066,670)
Т. О.	0	0	0

### BUDGET HIGHLIGHTS:

- The FY 2011–2012 level of funding figures reflect preliminary estimates for cash appropriations, less any means of financing that is not available in FY 2011-2012. The Capital Outlay Bill is anticipated to be filed on or before May 2, 2011.
- The Local Government Assistance Program (LGAP) and the Community Water Enrichment Program are recommended at the FY 2010-2011 funding level.

# 26\_279 — DOTD-Capital Outlay/Non-State

The Department of Transportation and Development Capital Outlay Budget represents funding for the construction or renovation of state transportation infrastructure.

Means of Financing & Table of Organization	Existing Operating Budget as of 12/1/10	Recommended FY 2011-2012	Over/Under EOB
General Fund (Direct)	\$0	\$0	\$0
Total Interagency Transfers	54,177,455	54,177,455	0
Fees and Self-generated Revenues	20,600,000	20,600,000	0
Statutory Dedications	809,745,975	809,745,975	0
Interim Emergency Board	0	0	0
Federal Funds	5,250,000	5,250,000	0
Total	\$889,773,430	\$889,773,430	\$0
Т. О.	0	0	0

Comparison of Budgeted to Total Recommended

### **BUDGET HIGHLIGHTS:**

- The FY 2011–2012 level of funding figures reflect current estimates for transportation and development projects. The Capital Outlay Bill is anticipated to be filed on or before May 2, 2011.
- These recommendations continue to reflect the Highway Program as a top priority within the Department.